
# **2016 Budget** County of Greene, Missouri





Harold Bengsch Commissioner District 1 Robert Cirtin Presiding Commissioner 1

Roseann Bentley Commissioner District 2

## **Table of Contents**

**Appropriation Order** 

**Greene County Information** 

**Executive Summary** 

**Financial Summary** 

General Revenue – Fund 101

Road & Bridge – Fund 201

Assessment – Fund 202

**Real Property – Fund 203** 

E911 – Fund 204

Sewer District – Fund 205

LEST I – Fund 206


Parks – Fund 207


LEST II – Fund 216

**Other Funds** 

Senior Board – Fund 208 Misc. Custodial Funds Building Bond – Fund 301 Developmentally Disabled Board Springfield – Greene County Library Fund

**Discretionary Funds - Appropriations not ordered by County Commission** 





#### ORDER OF THE GREENE COUNTY COMMISSION SPRINGFIELD, MISSOURI

DATE ISSUED: January 8, 2016

SUBJECT: APPROPRIATION ORDER

WHEREAS, the Greene County Commission has reviewed the budget recommendations of the Greene County Budget Officer: and

WHEREAS, the Greene County Commission held two duly advertised public hearings on November 13, 2015 and January 8, 2016 regarding the proposed 2016 budget; and

WHEREAS, the Greene County Commission considered the 2016 budget recommendations and public comments;

IT IS HEREBY ORDERED, that the tentative tax rate for the year 2016 be set at \$.1160 per \$100 of assessed valuation for the General Revenue Fund. This tax levy should generate estimated property tax revenue for \$6,371,675.70. This revenue along with sales tax, transfers, and other revenues should generate \$36,928,998.33 plus prior year surplus \$5,247,177.10, available for appropriation in 2016.

IT IS FURTHER ORDERED, adjudged and decreed that \$42,176,175.43 is hereby appropriated, apportioned, and set aside for the payment of proposed expenditures of the General Revenue Fund, Fund 101.

IT IS FURTHER ORDERED, that the tentative tax rate for the year 2016 be set at \$.1160 per \$100 of assessed valuation for the Road and Bridge Fund. This tax levy should generate estimated property tax revenue for \$6,371,675.70. This revenue along with sales tax, transfers, and other revenues should generate \$27,229,668.70 plus prior year surplus \$851,904.16, available for appropriation in 2016.

IT IS FURTHER ORDERED, adjudged and decreed that \$28,081,572.86 is hereby appropriated, apportioned, and set aside for the payment of proposed expenditures of the Road and Bridge Fund, Fund 201.

IT IS FURTHER ORDERED, of the \$2,166,538.00 anticipated revenues, \$2,166,537.79 is hereby appropriated, apportioned, and set aside for the payment of proposed expenditures of the Assessment Fund, Fund 202.

IT IS FURTHER ORDERED, of the \$1,072,460.00 anticipated revenues plus prior year surplus \$1,581,000, \$2,653,460.00 is hereby appropriated, apportioned, and set aside for the payment of proposed expenditures of the Real Property Improvement Fund, Fund 203.

IT IS FURTHER ORDERED, of the \$6,321,400.00 anticipated revenues plus prior year surplus \$228,600.00, \$6,550,000.00 is hereby appropriated, apportioned, and set aside for the payment of proposed expenditures of the E-911 Fund, Fund 204.

IT IS FURTHER ORDERED, of the \$130,911.19 anticipated revenues plus prior year surplus \$239,188.49, \$370,099.68 is hereby appropriated, apportioned, and set aside for the payment of proposed expenditures of the Sewer District Fund, Fund 205.

IT IS FURTHER ORDERED of the \$13,920,946.10 anticipated revenues, \$13,920,946.10 is hereby appropriated, apportioned, and set aside for the payment of proposed expenditures of the Law Enforcement Sales Tax I (LEST I) Fund, Fund 206.

IT IS FURTHER ORDERED, of the \$12,716,645.23 anticipated revenues plus prior year surplus of \$85,400.00, \$12,802,045.23 is hereby appropriated, apportioned, and set aside for the payment of proposed expenditures of the Parks Fund, Fund 207.

IT IS FURTHER ORDERED, of the \$2,231,840.00 anticipated revenues plus prior year surplus of \$346,660.00, \$2,578,500.00 is hereby appropriated, apportioned, and set aside for the payment of proposed expenditures of the Senior Services Fund, Fund 208.

IT IS FURTHER ORDERED, of the \$6,687,600.00 anticipated revenues, \$6,671,520.27 is hereby appropriated, apportioned, and set aside for the payment of proposed expenditures of the Law Enforcement Sales Tax II (LEST II) Fund, Fund 216.

IT IS FURTHER ORDERED, of the \$67,450.00 anticipated revenues plus prior year surplus \$67,550.00, \$135,000.00 is hereby appropriated, apportioned, and set aside for the payment of proposed expenditures of the 31<sup>st</sup> Judicial Circuit Surcharge Fund, Fund 223.

IT IS FURTHER ORDERED, of the \$313,550.00 anticipated revenues, \$161,055.00 is hereby appropriated, apportioned, and set aside for the payment of proposed expenditures of the Inmate Security Fund, Fund 227.

IT IS FURTHER ORDERED, of the \$36,100.00 anticipated revenue, \$36,100.00 is hereby appropriated, apportioned, and set aside for the payment of proposed expenditures of the LEPC Fund, Fund 232.

IT IS FURTHER ORDERED, of the \$4,000.00 anticipated revenue, \$4,000.00 is hereby appropriated, apportioned, and set aside for the payment of proposed expenditures of the Prosecuting Attorney Training Fund, Fund 236.

IT IS FURTHER ORDERED, of the \$0.00 anticipated revenues, \$0.00 is hereby appropriated, apportioned, and set aside for the payment of proposed expenditures of the Courthouse Administration Fund, Fund 238.

IT IS FURTHER ORDERED, of the \$46,870.00 anticipated revenues plus prior year surplus \$1,130.00, \$48,000.00 is hereby appropriated, apportioned, and set aside for the payment of proposed expenditures of the Shelter for Victims Fund, Fund 239.

IT IS FURTHER ORDERED, of the \$172,629.05 anticipated revenues, \$172,629.05 is hereby appropriated, apportioned, and set aside for the payment of proposed expenditures of the Sheriff Federal Grants Fund, Fund 242.

IT IS FURTHER ORDERED, of the \$16,000.00 anticipated revenues, \$6,000.00 is hereby appropriated, apportioned, and set aside for the payment of proposed expenditures of the Sheriff DARE Project Fund, Fund 243.

IT IS FURTHER ORDERED, of the \$20,000.00 anticipated revenues, \$20,000.00 is hereby appropriated, apportioned, and set aside for the payment of proposed expenditures of the Sheriff K-9 Fund, Fund 245.

IT IS FURTHER ORDERED, of the \$14,000.00 anticipated revenues, \$14,000.00 is hereby appropriated, apportioned, and set aside for the payment of proposed expenditures of the Sheriff Training Fund, Fund 246.

IT IS FURTHER ORDERED, of the \$3,639,000.00 anticipated revenues, \$3,639,000.00 is hereby appropriated, apportioned, and set aside for the payment of proposed expenditures of the School Fund, Fund 254.

IT IS FURTHER ORDERED, of the \$4,196,444.30 anticipated revenues, \$4,071,374.78 is hereby appropriated, apportioned, and set aside for the payment of proposed expenditures of the Bond Fund, Fund 301.

IT IS FURTHER ORDERED, of the \$2,187,109.03 anticipated revenues, \$2,187,109.03 is hereby appropriated, apportioned, and set aside for the payment of proposed expenditures of the Developmentally Disabled Fund.

IT IS FURTHER ORDERED, of the \$13,310,031.44 anticipated revenues plus prior year surplus \$1,130.00, \$14,576,511.44 is hereby appropriated, apportioned, and set aside for the payment of proposed expenditures of the Springfield – Greene County Library Fund.

Discretionary Funds – These funds are not ordered by County Commission and are spent at the discretion of other office holders. They are listed here for informational purposes.

IT IS HEREBY NOTED, of the \$635,980.00 anticipated revenues, \$425,000.00 is hereby appropriated, apportioned, and set aside for the payment of proposed expenditures of the Drug Court Fund, Fund 222.

IT IS FURTHER NOTED, of the \$83,100.00 anticipated revenues, \$16,500.00 is hereby appropriated, apportioned, and set aside for the payment of proposed expenditures of the Circuit Court Office Fund, Fund 224.

IT IS FURTHER NOTED, of the \$2,000.00 anticipated revenues, \$0 is hereby appropriated, apportioned, and set aside for the payment of proposed expenditures of the Juvenile Incentive Fund, Fund 228.

IT IS FURTHER NOTED, of the \$56,180.00 anticipated revenues, \$0 is hereby appropriated, apportioned, and set aside for the payment of proposed expenditures of the Family Dependency Treatment Fund, Fund 229.

IT IS FURTHER NOTED, of the \$355,850.00 anticipated revenues plus prior year surplus \$210,644.23, \$566,494.23 is hereby appropriated, apportioned, and set aside for the payment of proposed expenditures of the Collector Tax Maintenance Fund, Fund 233.

IT IS FURTHER NOTED, of the \$77,300.00 anticipated revenues, \$48,758.00 is hereby appropriated, apportioned, and set aside for the payment of proposed expenditures of the PA Administrative Handling Cost Fund, Fund 234.

IT IS FURTHER NOTED, of the \$37,670.00 anticipated revenues, \$32,003.00 is hereby appropriated, apportioned, and set aside for the payment of proposed expenditures of the Prosecuting Attorney Delinquent Tax Fund, Fund 235.

IT IS FURTHER NOTED, of the \$167,600.00 anticipated revenues, \$144,900.00 is hereby appropriated, apportioned, and set aside for the payment of proposed expenditures of the Recorder's User Fund, Fund 237.

IT IS FURTHER NOTED, of the \$50,000.00 anticipated revenues, \$50,000.00 is hereby appropriated, apportioned, and set aside for the payment of proposed expenditures of the Sheriff Fee Fund, Fund 241.

IT IS FURTHER NOTED, of the \$70,050.00 anticipated revenues, \$25,000 is hereby appropriated, apportioned, and set aside for the payment of proposed expenditures of the Sheriff Justice Forfeiture Fund, Fund 244.

IT IS FURTHER NOTED, of the \$7,500.00 anticipated revenues, \$7,000 is hereby appropriated, apportioned, and set aside for the payment of proposed expenditures of the Sheriff POST Commission Fund, Fund 247.

IT IS FURTHER NOTED, of the \$350,920.00 anticipated revenues plus prior year surplus \$102,668.06, \$453,588.06 is hereby appropriated, apportioned, and set aside for the payment of proposed expenditures of the Sheriff Revolving Fund, Fund 248.

IT IS FURTHER NOTED, of the \$1,155,045.23 anticipated revenues, \$1,155,045.23 is hereby appropriated, apportioned, and set aside for the payment of proposed expenditures of the Special Election Fund, Fund 249.


IT IS FURTHER NOTED, of the \$200,580.00 anticipated revenues, \$103,335.00 is hereby appropriated, apportioned, and set aside for the payment of proposed expenditures of the Election Services Fund, Fund 251.

Done this 8<sup>th</sup> day of January, 2016 in Springfield, Missouri, County of Greene.

THE GREENE COUNTY COMMISSION

Robert Cirtin Presiding Commissioner

Harold Bengsch Commissioner District 1 Roseann Bentley Commissioner District 2



# **Greene County Information**





# History of Greene County, Missouri and Seal

### History

When Greene County was organized on January 2, 1833 it was on the edge of the frontier, bordered by the vast unsettled lands known as the Indian Territory. Its original limits were the western and southern boundaries of the state, the Gasconade River on the east, and the Osage River on the north. The County's name came from Revolutionary War hero, Nathanael Greene. The first session of the Greene County court was convened in 1833 in John Polk Campbell's cabin. In 1837, the county court approved an appropriation of \$3,250 for the construction of a two-story stone building in the center of the public square. By 1858, the County had again outgrown the small courthouse and a site on the northwest corner was selected for a new courthouse. During the Civil War, troops from both Union and Confederate Armies used the courthouse as a hospital, prison, and barrack. As Greene County moved into the 20<sup>th</sup> century, plans were made to build a new courthouse on the northeast corner of Boonville Avenue and Central Street. Moving the courthouse from its traditional public square location aroused controversy. The new building was opened in 1912. Eighty years later the 1912 courthouse could no longer house the services of a modern county government. County Commissioners prepared to construct a Judicial Courts Facility north of the Historic Courthouse at a cost of \$8.2 million. All judicial functions of county government moved into the Judicial Courts Facility in 1996.

### Seal

In the center of the Seal, between the unfurling flags of the United States and the State of Missouri, is the heraldic shield of loyalty. The shield consists of three fields, upon each is a fasces, representing the three commissioners of the county. Above the shield is the native Ozark Oak Tree representing the qualities of strength, longevity, and

growth. The tips of the unfurling flags frame the date of the founding of Greene County, 1833. Within the same circle as the words "Greene County", is the motto of the State of Missouri, "Let the will of the people be the supreme law". This circle is encompassed by a wreath of oak leaves and acorns. The oak leaf clusters are the symbols of recognition of the people and each acorn represents a municipal township. The wreath intertwines at the top and bottom to show the unity between the people and the government of Greene County, Missouri.

### Logo

The Logo defines the county's identity. Its tree with visible roots expresses the county's strength while the branches represent the county's continued growth and the importance of its partnership with its municipalities.

### **Mission Statement**

"To provide all citizens of Greene County, including those in our cities, a safe and thriving community through excellent customer service, unparalleled dedication, and the efficient use of taxpayer dollars."

### Motto

"Greene County Works...". This tagline represents that this local government is a capable and functioning body. The ellipsis allow for a specific focus to be highlighted, which includes "Greene County Works... to Serve You.", "Greene County Works... Hard.", "Greene County Works... Well Together."





#### GREENE COUNTY INFORMATION

- Statutory first class county
- All laws come from state legislature
- Vote of people required to change from Statutory to Home Rule Charter
- \$4,640,202,429 assessed valuation
- Covers 433,829 acres (677.86 sq. miles)
- 1284 miles of road
- 213 bridge structures of 20' or more
- 656 bridge structures under 20'
- 982 platted subdivisions
- 13 elected officials providing administrative, law enforcement, and judicial services
- 10 judges and 6 court commissioners providing judicial services

#### ASSESSOR

• Appraises and maintains records of all real and personal property in the County

#### AUDITOR

- Audits all funds held by offices of the County
- Acknowledges availability of funds for purchase requisitions
- Prepares monthly expenditure reports
- Prepares annual financial statements
- Prepares a statement of historical revenues and expenditures to enable the Budget Officer to arrive at a reasonable estimate of anticipated revenues and necessary expenses in preparation of County budget.

#### **CIRCUIT CLERK**

- Maintains all records of the Circuit Court
- Collects child support payments

#### **CIRCUIT COURT**

- Ten judges and six court commissioners
- Salaries paid by state (office space and supplies paid by County)
- Process criminal and civil cases
- Process appeals from non-judicial decision making bodies
- Process misdemeanors, traffic violations, preliminary hearings, landlord/tenant cases, and cases assigned from circuit court, etc.
- Processes small claim court cases (up to \$1,500)
- Oversees juvenile services (salaries paid by County)
- Oversees bailiffs (salaries paid by County)

#### COLLECTOR OF REVENUE

- Collects and distributes all personal and real property taxes and other lawful taxes for political subdivisions within County government (schools, library, fire districts, etc.)
- Issues County merchant licenses

#### **COUNTY CLERK**

- Chief election official
- Maintains county commission records
- Maintains voter registration rolls
- Trains poll workers
- Registers candidates for filing for office
- Prints and distributes ballots
- Certifies election results
- Maintains records of professional licenses
- Issues liquor licenses
- Receives applications for notary publics
- Determines and certifies tax levy information

#### **COUNTY COMMISSION**

.

- Presiding Commissioner
- Two Associate Commissioners
- Approves/adopts annual budget
- Approves general revenue and road and bridge expenditures
- Maintains county roads and bridges
- Purchase and maintenance of county vehicles
- Departments under the County Commission
  - o County Administrator
  - o Budget Office
  - o Building Operations
  - Emergency Management
  - o General Services
  - o Human Resources
  - o Information Systems
  - Pre-Trial Services
  - o Public Information Office
  - o Purchasing
  - o Resource Management
  - Road and Bridge

#### **PROSECUTING ATTORNEY**

• Prosecutes violators of the law (felonies, misdemeanors, bad checks, traffic citations, non-support cases, etc.)

#### PUBLIC ADMINISTRATOR

• Administers estates and guardianships of indigents and clients

#### **RECORDER OF DEEDS**

- Records deeds
- Maintains subdivision plats
- Maintains UCC filings
- Maintains military discharges
- Issues marriage licenses

#### SHERIFF

- Chief law enforcement officer
- Oversees jail

#### TREASURER

- Custodian of County revenues
- Maintains records and reports on revenues and expenditures

# **Budget Calendar and Process**

Greene County's budget process is regulated by the Missouri Statutes (RSMO 50.525-50.641). Greene County is a first class county with a County Commission appointed Budget Officer.

The annual budget process begins in June with the distribution of information packets to the Officeholders and Department Heads, and revising the previous year's accounting software. The informational packets include any salary and benefit information needed for requests to be submitted, and any forms needed outside of the accounting system. Budget software training Officeholders and Department Heads begins at the end of June and beginning of July. The Budget Office meets with the Commission, Officeholders, and Department Heads as needed to help with budget request submissions. Between June and September 1, the Budget Office develops preliminary revenue projections.

The Circuit Court is required to meet and confer with the County Commission no later than August 17 to discuss their budget request. All requests are due to the Budget Officer on or before September 1. If an office or department does not submit their budget request by September 10, the Budget Officer shall make the request for them. During September and October, the Budget Office meets with Officeholders, Department Heads, and staff to compile a Recommended Budget. The Recommended Budget is presented to the County Commission no later than November 15.

Public Hearings are conducted between late November and early January. The County Commission makes final adjustments to the budget and formally adopts the budget no later than January 10 (or January 30, in election years.)

- June: County Budget Office conducts annual budget training and distributes budget instructions and information to Officeholders and Department Heads.
- July and August: Officeholders and Department Heads input budget requests into the accounting software.
- August 17<sup>th</sup>: Statutory meeting deadline for Circuit Court and County Commission to meet regarding the Circuit Court and Circuit Clerk budget submission.
- Sept 1<sup>st</sup>: Statutory deadline for submitting budget requests to Budget Officer.
- September 10<sup>th</sup>: Budget Officer prepares and submits budget requests for offices or departments having not submitted requests.
- September and October: County Budget Officer reviews budget requests and meets with Officeholders and Department Heads, as well as the County Commission, as necessary.
- November 15<sup>th</sup>: Statutory deadline for Budget Officer to present Recommended Budget to County Commission.
- November 15<sup>th</sup> through January 10 (January 30): Public Hearings held regarding the Recommended Budget.
- January 10<sup>th</sup>: Statutory deadline for adoption of budget by the County Commission. (The statutory deadline is January 10 except in a year in which a County Commissioner is elected. In those years, the deadline is January 30.)

#### **Reserves:**

- The County will maintain an undesignated fund balance equal to three months of General Revenue Fund operations.
- The County will strive to maintain a balance of \$1 million in a liability reserve account to help minimize the impact of an unfavorable judgment against the County.

#### **Revenues:**

- The County will maintain a stable and diversified revenue base.
- The annual property tax levy will be set by the County Commission in accordance with Article X of the Missouri Constitution, ("Hancock Amendment"), and Chapter 137 of the Revised Statutes of Missouri at the maximum amount allowed.
- The County will structure fees to assess the cost of service to end users within provision of the Revised Statutes of Missouri.

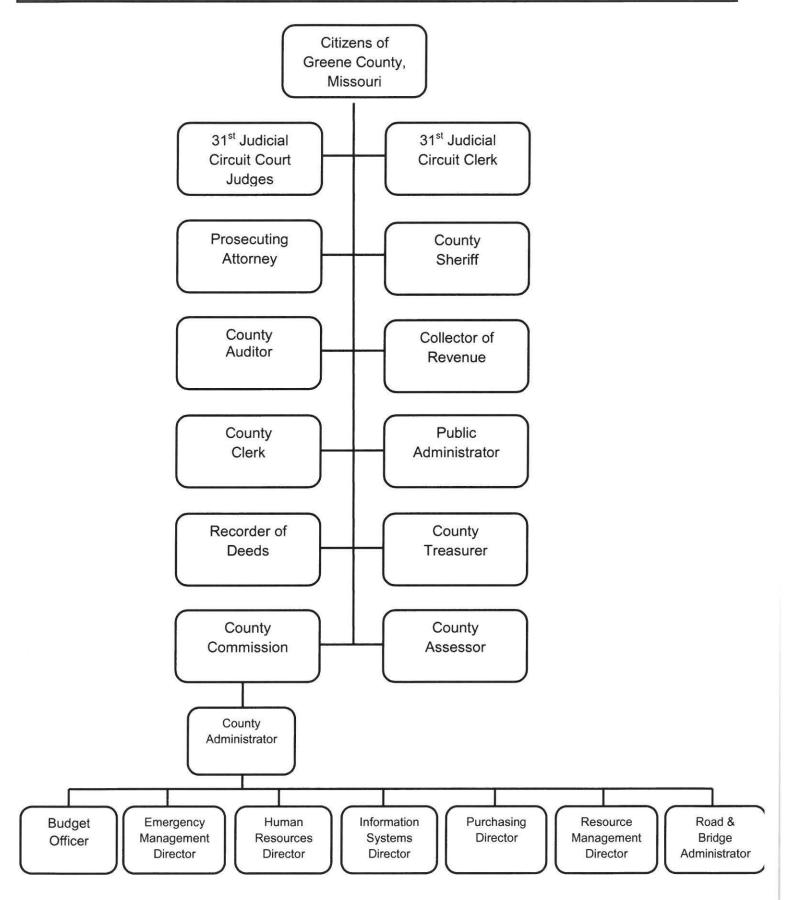
#### **Operating Budget:**


- The County will not allow operating expenditures to exceed projected revenues.
- Major capital purchases will be funded from the undesignated fund balance or from funds that specifically allow for capital expenditures.

#### **Employee Hiring:**

In 2013, a revised Hiring Policy was adopted by the County Commission, which sought to conserve funds in the General Fund and provide fiscal guidance to all other funds according to each Fund's financial stability. The Hiring Policy was revised again in October 2014 and extended for the 2015 budget year. It is recommended that this policy be revised for the 2016 budget year.

# **County Office Organizational Chart**





# **County Office Directory**

#### 31<sup>st</sup> Judicial Court

Michael Cordonnier, Div. I Circuit Judge
David Jones, Div. 2 Circuit Judge
Dan Conklin, Div. 3 Circuit Judge
Thomas E. Mountjoy, Div. 4 Circuit Judge
Calvin Holden, Div. 5 Circuit Judge
Dan Imhof, Div. 21 Assoc. Circuit Judge
Jason Brown, Div. 22 Assoc. Court Judge
Mark Fitzsimmons, Div. 23 Assoc. Court Judge
Mark A. Powell, Div. 24 Assoc. Court Judge
Ron Carrier, Div. 26 Assoc. Court Judge
Peggy Davis, Drug Court Commissioner
Sue Chrisman, Family Court Commissioner 1
Scott Tinsley, Family Court Commissioner 2
Jeff Marquardt, Family Court Commissioner 3
John Lukachick, Family Court Commissioner 4
Carol Aiken, Probate Court Commissioner
Thomas Barr, Circuit Clerk
Jerry Moyer, Court Administrator
Courts Information Technology
Court Security
Jury Hotline
Jury Management
Assessor, Rick Kessinger
Auditor, Cindy Stein
Budget Office, Jeff Scott, Budget Officer
Building Operations, David Dunn, Building Superintendent
Building Regulations, David O'Dell, Director
County Administrator, Chris Coulter
Collector, Scott Payne
County Clerk, Shane Schoeller
Archives
Election
Voter Registration
County Commission
Robert Cirtin, Presiding Commissioner
Harold Bengsch, Commissioner District 1
Roseann Bentley, Commissioner District 2
Emergency Management, Chet Hunter, Director

Judicial Court	417-868-4078
Judicial Court	417-868-4086
Judicial Court	417-868-4080
Judicial Court	417-868-4089
Judicial Court	417-868-4837
Judicial Court	417-868-4099
Judicial Court	
Judicial Court Judicial Court	417-868-4107
Judicial Court	417-868-4095
Judicial Court	417-868-4095
Judicial Court	417-829-6546
Judicial Court	417-829-6605
Judicial Court	417-868-4802
Judicial Court	417-868-4800
Judicial Court	417-868-4180
Judicial Court	417-829-6084
Judicial Court Judicial Court	
Judicial Court	417-868-4027
Judicial Court	417-868-4074
Judicial Court	417-868-4899
Judicial Court	417-868-4088
Judicial Court	417-829-6281
Judicial Court	417-868-4819
Judicial Court	417-868-4821
Historic Courthouse	417-868-4101
Historic Courthouse	417-868-4120
Administrative Building	417-868-4115
Building Maintenance	417-868-4033
Historic Courthouse	417-868-4015
Administrative Building	417-868-4873
Historic Courthouse	417-868-4036
Historic Courthouse	417-868-4055
Archives & Records	417-868-4021
Historic Courthouse	417-829-6297
Historic Courthouse	417-868-4060
Administrative Building	417-868-4112
	417-868-4112
	417-868-4112
	417-868-4112
Public Safety Center	417-829-6040
r done ourcey center	417-023-0040

## **County Office Directory**

Environmental, Kevin Barnes, Director
General Services, Paula Freeman, Manager
Health Department, Kevin Gipson, Director
Human Resources, Camille Knowles, Director
Information Systems, Jess Kerr, Director
Juvenile
Family Court & Juv. Admin
Youth Academy
Medical Examiner
Parks Department, Bob Belote, Director
Planning and Zoning, Kent Morris, Director
Pretrial Services
Purchasing, Chris Mericle, Director
Prosecuting Attorney, Dan Patterson
Bad Checks/Delinquent Taxes
Child Support
Traffic Division
Victim/Witness
Public Administrator, David Yancey
Recorder of Deeds, Cheryl Dawson
Resource Management, Kevin Barnes, Director
Riverbluff Cave Field House
Road and Bridge, Rick Artman, Administrator
Senior Tax Board
Sheriff, Jim Arnott
Jail
Solid Waste District O
Treasurer, Justin Hill

Historic Courthouse	417-868-4147
Administrative Building	417-829-6501
227 E. Chestnut Exp	417-864-1657
Historic Courthouse	417-868-4116
Historic Courthouse	417-868-4031
Juvenile Court	417-868-4008
Juvenile Court	417-829-6153
Morgue	417-868-4822
1923 N. Weller	417-864-1049
Historic Courthouse	417-868-4005
Judicial Court	417-829-6578
Administrative Building	417-868-4012
	417-868-4061
Judicial Court	417-868-4034
	417-868-4126
Judicial Court	417-868-4123
Judicial Court	417-868-4082
843 N. Boonville Ave	417-868-4022
Historic Courthouse	417-868-4068
Historic Courthouse	417-868-4873
2327 W. Farm Rd. 190	417-883-0594
Road and Bridge	417-831-3591
Administrative Building	417-829-6060
Judicial Center	417-868-4040
Justice Center	417-868-4048
Historic Courthouse	417-868-4197
Historic Courthouse	417-868-4051

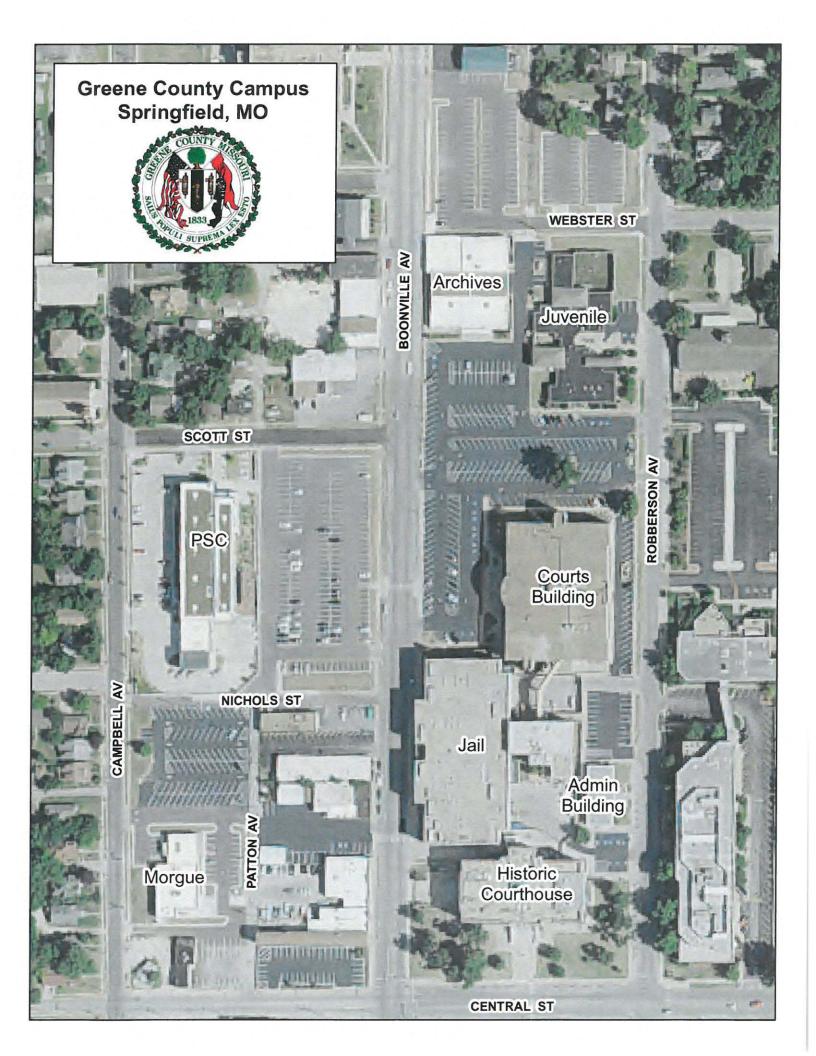
To access information and contact County Offices, visit the County's website: www.greenecountymo.org.


For Winter Weather Open/Closed Status (updated at 5 a.m.) call 417-868-4000.


# **County Facility Directory**

Greene County Historic Courthouse	940 N Boonville
Administrative Building	933 N. Robberson
Greene County Archives and Record Center	1126 N. Boonville
Judicial Courthouse	1010 N. Boonville
Justice Center	1000 N. Boonville
Juvenile Court	1111 N. Robberson
Morgue	916 N. Campbell
Prosecuting Attorney, Child Support	1443 North Robberson Ave, Ste 600
Public Safety Center	330 W. Scott St.
Road and Bridge	2065 N. Clifton











County of GREENE State of Missouri

BUDGET DEPARTMENT

933 N Robberson Springfield, MO 65802 (417) 868-4115 .Fax (417) 868-4818

JEFFERY E. SCOTT Budget Officer

BOB CIRTIN Presiding Commissioner HAROLD BENGSCH Commissioner 1st District

ROSEANN BENTLEY Commissioner 2nd District

CHRISTOPHER J. COULTER, AICP County Administrator

January 8, 2016

Honorable Robert Cirtin, Presiding Commissioner Honorable Harold Bengsch, District 1 Commissioner Honorable Roseann Bentley, District 2 Commissioner Citizens of Greene County, Missouri

Members of the Greene County Commission and Citizens of Greene County, Missouri,

In accordance with state law, I am pleased to present the Greene County, Missouri 2016 Annual Budget for your approval. The 2016 Recommended Budget has been amended under your direction, following multiple public hearings and discussions. As promised, current staff remained the priority through the entire budget process. Throughout the 2016 year, staff will continue to monitor and update the Commission on the cash balance of the County funds.

#### **Financial Condition**

From October 2008 until June of 2011, a period of 33 months, Greene County experienced a decline in annualized sales tax receipts. This expanded period of decreasing revenue caused the County to cut services, reduce positions, reduce operating supplies and training to non law enforcement staff , and curtail equipment replacement and building maintenance. From June of 2011 to June of 2013 the County experienced growth in the annualized sales tax receipts followed by a brief period of only four months of decline. During this period of time Greene County implemented open-book management and has since been finding many efficiencies in how to project expenses, budget, and effectively run the county. At the onset of open-book management it was noted that the biggest challenge for the county was returning the under \$4 million General Revenue Fund balance to a level that could sustain three months of general fund operations.

During the 25 months from November 2013 through the end of 2015, the County has again experienced growth in the annualized sales tax receipts. By the middle of 2015, the level of General Revenue Fund cash balance was projected to be at a level at which spending for some of the most needed equipment replacement, building maintenance, and restoration of supply requests could be approved. The 2016 Budget represents a change in focus. Cash balance for general revenue must be kept at the minimum safe operating level to allow for the judicious allocation of remaining funds to the needs that will have the most impact.

In addition, throughout 2014 and 2015 the county actively participated in the Springfield Mayor's Joint City County Task Force. This task force looked at many different issues and identified three key issues to focus on: 1) Sustainability of General Revenue Spending, 2) Costs and Structure of the Justice System, and 3) Unfunded Environmental Mandates.

Throughout 2015 Greene County Commission and staff worked with the Greene County Financial Advisory Task Force. The results of the meetings with the City of Springfield were shared with the Task Force and we are seeking solutions to the problems presented. With the current projected future revenues and expenditures, the County will only be able to sustain operations at the current levels of service for three to five years. This does not include needed expansion to the already over burdened Justice System. A larger jail and facilities for more staff for public defenders, assistant prosecuting attorneys, judges, bailiffs, jailers, deputies, and police are all needed to accommodate the transition that Greene County has made from a county surrounding a large town to a county surrounding an urbanized area. Furthermore, current operations do not have the capacity to provide the estimated \$2.5 million a year in stormwater projects that are believed to be needed to satisfy EPA and DNR expectations.

A comment from the last budget report is being echoed again here: "With the revenue and expense estimates currently known, it is becoming increasingly apparent that without new revenue source(s) keeping services to the public at current levels will be increasingly difficult."

#### **Budget Process**

As a first class non-charter county, Greene County's budget process is governed by the Revised Statutes of Missouri (RSMo) 50.525-50.641.

Greene County started the 2016 budget process in the summer of 2015, by implementing a three-year projection process called High Involvement Planning (HIP). During the HIP process, Officeholders and Department Heads were asked to submit the needs of their departments broken out into three categories: 1) Statutory, 2) Contractual, and 3) Sustainability. The 2016 Budget process focused on meeting the Statutory and Contractual obligations and then prioritized the Sustainability items. A process was put into place to note whether items that were approved by County Commission were one-time or recurring items. The impact of the decisions for recurring items was then placed into the three-year projections to note the impact on future projected cash balances.

As per statute, all budget requests were due to the Budget Officer no later than September 1, 2015. The Recommended Budget was presented at a public hearing to the Commission on November 13, 2015. Public meetings were held with Office Holders and Department Heads to discuss budget requests on December 2, December 4, December 7, December 8, December 9, December 14, and December 16. On December 16, December 18, and December 21, 2015, Commission held public meetings and made decisions about the requests. A final public hearing was held on January 8, 2016 to review the final decisions. Revisions made by the County Commission to increase or decrease the Recommended Budget have been included in this adopted budget as authorized by RSMo 50.610.

#### Economic Outlook

Greene County is part of the Springfield Metropolitan Area (SMA). The SMA also includes Christian, Webster, Polk, and Dallas Counties. The unemployment rate was 3.6% for the SMA as of November 2015, compared to 4.3% in November of 2014. In comparison, the unemployment rates the United States was 4.8% for November 2015. Job growth has continued to outpace the level of workers added to the workforce.

Greene County has been very active in monitoring and analyzing the monthly sales tax revenues. The 2015 sales tax was 3.96% higher than sales tax in 2014. The County Treasurer was able to smooth out sales tax information by looking at the 12-month rolling average of the average one-year growth rate of the 12-month rolling average of receipts. This trend is showing that we have just ended a 26-month period of increasing growth rates and have already experienced two months of slowing growth rates. Note this is still a period of growth. The last time we experienced this trend the

growth slowed for 10 months and we experienced four months of negative growth until we started an up period of growth. We will monitor the rate of declining growth to see if it is possible to gauge the level and severity of a possible bottom.

#### **Revenue Projections and Assumptions**

Total revenues for the 2016 Budget are projected to decrease 0.96% (\$1,032,176.70) to \$106,102,707.60 for the following major operating funds: General Revenue, Road & Bridge, Assessment, E-911, Sewer District, LEST I, Parks, and LEST II. This decrease is primarily due to \$1,165,000 in less revenue for special bridge projects in Road & Bridge Fund and \$510,887 less due to no projects being financed in the Sewer District Fund. It should also be noted that the 2% growth in sales tax anticipated for the General Revenue Fund is almost \$300,000 less than the decline in real estate property and personal property taxes, due to the timing and calculation of the Hancock Amendment. A similar decrease is expected in the Road & Bridge Fund.

Tax revenues comprise 75% of the revenue for the major operating funds and sales tax specifically represents 62%.

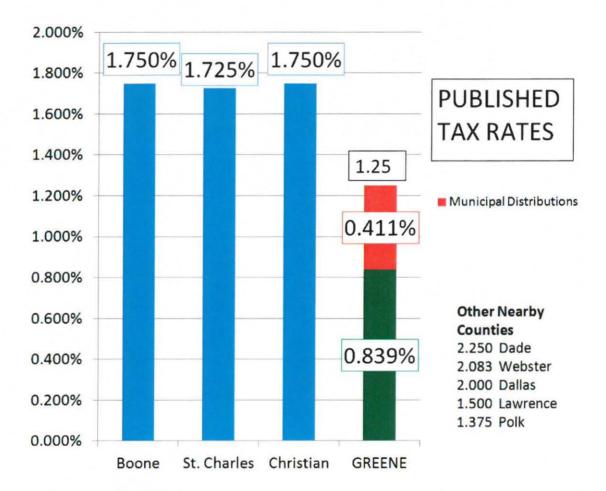
Each revenue type is reviewed and projected individually to develop trends and forecast projections. Historic performance, multi-year averaging, economic indicators, and a combination of any of the above are used to project each revenue type.

#### Sales Tax

- General Sales Tax The County's ½-cent General Sales Tax was approved by voters in 1988. It is estimated at \$26.5 million in 2016. The General Sales Tax is shared equally between the General Fund and the Road and Bridge Fund, with each estimated to receive approximately \$13.25 million. Due to the Hancock Amendment, the growth that a tax would normally have due to economic growth is partially off-set by a decrease in real estate property and personal property taxes.
- 1997 Law Enforcement Sales Tax (LEST I) In 1997, voters authorized a ¼-cent sales tax to fund law enforcement activities. Approximately 62.5% (\$7.99 million) are estimated to be distributed to the area municipalities of Greene County. The remaining 37.5% (approximately \$4.79 million) will be put towards activities in Juvenile Court, the Prosecuting Attorney Office, the Sheriff Office and the Jail. The County's share of the LEST I tax is not sufficient to provide full funding for operations promised to voters. The County's General fund will be required to transfer approximately \$0.7 million to help fund operations in the 2016 Budget and many of the activities promised to be funded by this tax are now funded directly by general revenue.
- 2001 Parks Sales Tax In 2001, voters authorized a 1/8-cent sales tax to provide funding for parks capital projects and maintenance. In 2016, the 2001 Parks Sales Tax is estimated to generate an estimated \$6.3 million. 100% of these funds are distributed to area municipalities, the Springfield-Greene County Park Board or are used to retire the debt of the Dan Kinney Family Center Bond.
- 2006 Parks Sales Tax In 2006, voters authorized a ¼-cent sales tax to fund Parks and Stormwater projects and maintenance. In 2012, the portion dedicated to Stormwater (1/8-cent) sunset. The remaining 1/8-cent is projected to generate \$6.4 million and is 100% designated to the Springfield – Greene County Park Board and the area municipalities of Greene County.
- 2007 E-911 Sales Tax In 2007, voters authorized a 1/8-cent sales tax to provide funding for the Springfield Greene County Emergency Communications (E-911). This sales tax is estimated to generate approximately \$6.3 million in revenue in 2016.

2012 Law Enforcement Sales Tax (LEST II) – In 2012, voters authorized a 1/8-cent sales tax to be used exclusively
for Greene County's criminal justice and law enforcement needs. The estimated \$6.58 million in revenue will
help to provide funding in Juvenile, the Prosecuting Attorney's Office, the Sheriff's Office, the Jail, and Pretrial
Services. When this tax was passed in 2012 it was considered a net-neutral tax due to the 1/8 cent portion of
the 2006 Parks Sales Tax being sunset. At the time this tax was passed it was stated that it would only take care
of 15% of the projected need in this area.

As detailed above, Greene County's sales tax rate is a combined 1.25%. When distributions to area municipalities and the Springfield-Greene County Park Board are removed the effective sales tax rate is 0.839%. Greene County works very efficiently with the citizen's tax dollars and the level of tax is very favorable when compared to surrounding and similar counties. This fact is demonstrated in the following chart.



#### Items Not Funded

There are over \$8 million in requests and many more items identified as future needs in high involvement planning that could not be funded in this budget. Many of these items are important needs. An abbreviated list of the top non-personnel items are listed below:

- \$2,500,000 Stormwater project funding
- \$394,000 Set aside funds for the replacement of the trunked radio system
- · Funding to replace more vehicles with safer new vehicles instead of used
- Funding for tuck pointing and window replacement for the Historic Courthouse
- Funding to more aggressively address the expanding issues with the justice system
- Funding to address the need of 150,000 sq ft of office space to move employees from rental space onto our campus and to relocate many employees from sub-standard space

#### **Fiscal Policy**

#### Reserves

• **Policy:** The County will maintain an undesignated fund balance equal to three months of General Revenue Fund operating expenditures.

Adherence: Technically, this policy will not be met for the 2016 budget. When capital items, projected unspent contingency, projected savings in court ordered funding, and payments we make to ourselves are subtracted from operating expenditures the needed cash reserve is \$9,893,153 and the expected ending cash balance is \$9,948,887. To calculate the needed reserve in this manner allows for the maximum amount of funds to be applied to building maintenance and equipment replacement. These are areas that were neglected so that the cash balances could be built back to safe operating levels. We are managing cash at this newly defined minimum safe level, with the realization that sometimes a dollar saved in building maintenance can cost you multiple dollars in the future. To that end, we are judiciously performing maintenance with future costs being considered.

• **Policy:** The County will strive to maintain a balance of \$1 million in a liability reserve account to help minimize the impact of an unfavorable judgment against the County.

Adherence: This policy will be met for the 2016 budget.

#### Revenues

• Policy: The County will maintain a stable and diversified revenue base.

Adherence: This policy will be met for the 2016 budget.

• **Policy**: The annual property tax levy will be set by the County Commission in accordance with Article X of the Missouri Constitution ("Hancock Amendment"), and Chapter 137 of the Revised Statutes of Missouri at the maximum amount allowed.

Adherence: This policy will be met for the 2016 budget.

• **Policy:** The County will structure fees to assess the cost of service to end users within provision of the Revised Statues of Missouri.

Adherence: This policy will be met for the 2016 budget.

#### **Operating Budget**

• Policy: The County will not allow operating expenditures to exceed projected revenues.

Adherence: This policy will not be met for the 2016 budget. When we look at the major operating funds, expenditures exceed revenues by \$8.2 million. The Road & Bridge Fund accounts for \$850,000 of this, with projects with cycles that are longer than a one-year period for which funding has been set aside in previous years. The Real Property fund accounts for \$1.6 million of this total; however, the purpose of this fund is for capital improvements not operating expenditures. The Emergency 911 Fund is spending \$228,600 more than revenues on a capital expenditure for a new phone system. The Sewer District Fund is using existing fund balance and spending \$239,188 more than revenue to provide sewer improvements to two new sewer districts that will repay those amounts over a future ten year period of time. Finall,y General Revenue is spending \$5,247,177 more than anticipated revenues. \$2,040,293 of this amount is budgeted expenditures that are projected to be savings at the end of the year. \$3,222,853 in expenditures is determined to be one-time or non-recurring expenditures.

• **Policy:** Major capital purchases will be funded from the undesignated fund balance or from funds that specifically allow for capital expenditures.

**Adherence:** This policy will be met for the 2016 budget. All of the major operating funds except LEST I are providing some funding for capital expenditures.

#### **Employee Hiring**

In 2013, a revised Hiring Policy was adopted by the County Commission, which sought to conserve funds in the General Fund. The policy required a 90-day delay in posting open budgeted positions before a vacancy announcement is posted for all General Fund and LEST I vacancies, with the exception of grant funded, revenue generating, or emergency positions. In 2014 and 2015, this policy was revised to require a 30-day hiring delay be observed before a vacant position is filled. It is recommended that the policy be revised for the 2016 budget.


• **Policy:** To remain budget neutral a vacancy period will be case by case determined such that the savings from vacancy will cover the added cost of the employee payout occurring with the vacancy.


**Adherence:** This policy will be met for the 2016 budget. Aside from being budget neutral this policy is meant to encourage better monitoring and use of benefit time.

The past year was a year of transition for the county. There were newly elected officials, a new County Administrator, Road & Bridge Administrator, Resource Management Director, Budget Officer, Deputy Budget Officer and Purchasing Director. The following people should be acknowledged: Treasurer Justin Hill, for providing the initial revenue estimates; Deputy Budget Officer Tina Phillips, for starting the process entirely on her own and for continuing to work tirelessly throughout the entire process; Administrative Assistant Kate Morris, for helping in so many different ways; Auditor Cindy Stein, for being available for any type of question; and to the County Commission and County Administrator Chris Coulter, for their guidance and wisdom during this process. I would like to extend a special thank you to former Interim Budget Officer Joclynn Brown for completing and documenting this process so well in prior years. This budget document is the combined effort of all officer holders, department directors, and staff of Greene County. It is my honor and I take great pride in being able to present the 2016 Budget to the County Commission on behalf of all those who worked toward its completion.

Respectfully submitted,

Jeff Scott Budget Officer





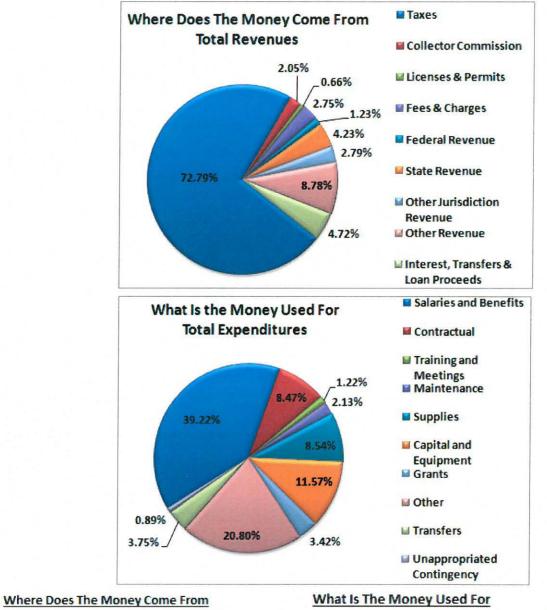
#### **GREENE COUNTY, MISSOURI** 2016 APPROPRIATED BUDGET SUMMARY

FUND #	101	201	202	203	204	205
FUND DESCRIPTION	General Revenue	Road & Bridge	Assessment Fund	Real Property	911 Fund	Sewer District
Estimated Balance, January 1, 2016	13,115,698	14,832,374	3,574,534	1,581,000	2,389,601	239,188
Receipts						
Taxes	20,588,564	20,135,314	0	0	6,303,900	130,911
Collector Commission	2,919,000	(85,120)	0	0	0	0
Licenses & Permits	872,970	25,000	0	0	0	0
Fees & Charges	2,019,800	9,000	410,000	0	0	0
Federal Revenue	18,000	1,550,000	0	0	0	0
State Revenue	2,388,385	2,850,000	379,500	0	0	0
Other Jurisdiction Revenue	388,511	2,053,000	1,368,338	0	0	0
Other Revenue	7,041,290	542,475	900	0	2,500	0
Interest, Transfers & Loan Proceeds	692,479	150,000	7,800	1,072,460	15,000	0
Total Receipts	36,928,998	27,229,669	2,166,538	1,072,460	6,321,400	130,911
Total Available	50,044,696	42,062,043	5,741,072	2,653,460	8,711,001	370,100
Recommended Expenses						
Salaries and Benefits	24,395,545	7,341,777	1,390,598	0	4,624,094	0
Contractual	6,273,563	2,550,697	177,800	0	242,507	12,000
Travel, Training, Dues & Subscriptions*	847,660	413,315	63,480	0	30,500	0
Maintenance	1,226,088	330,695	194,700	0	588,435	0
Supplies	2,546,387	8,408,377	93,000	0	24,500	0
Capital and Equipment	853,044	9,030,662	246,960	2,653,460	259,500	262,868
Grants	423,095	0	0	0	0	0
Other	1,041,610	0	0	0	676,920	95,232
Transfers	3,381,491	6,050	0	0	0	0
Unappropriated Contingency	1,187,693	0	0	0	103,544	0
Total Appropriations	42,176,175	28,081,573	2,166,538	2,653,460	6,550,000	370,100
Balance, December 31, 2016	7,868,521	13,980,470	3,574,534	0	2,161,001	0

#### **GREENE COUNTY, MISSOURI** 2016 APPROPRIATED BUDGET SUMMARY

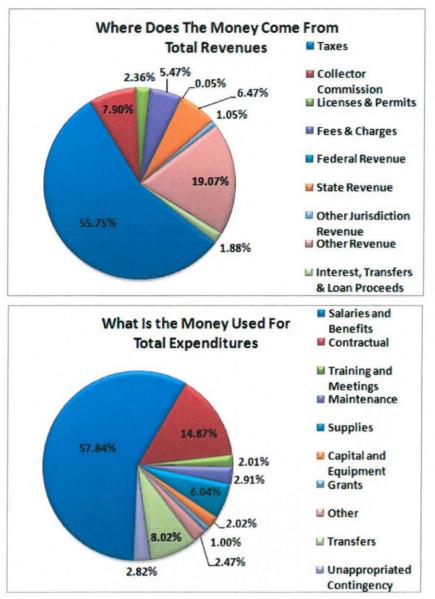
206		207	208	216	301		
Law Enforce		Greene Co. Park	Senior Citizen			Misc. Custodial &	
Sales Tax		Tax Fund	Fund	LEST II	Bond Fund	Discretionary	<b>Total All Fund</b>
	0	456,730	1,580,789	4,188,706	45,972	10,945,130	52,949,722.88
13,155,60	00	12,715,045	2,202,010	6,577,800	305,547	17,376,782	99,491,473
	0	0	(35,670)	0	0	0	2,798,210
	0	0	0	0	0	0	897,970
	0	0	0	0	0	1,325,700	3,764,500
	0	0	0	0	0	110,000	1,678,000
65,2	72	0	0	100,000	0	0	5,783,157
2-2007-0 <b>2</b> 872.22	0	0	0	0	0	0	3,809,849
	0	0	40,000	0	132,946	4,239,833	11,999,943
700,07	74	1,600	25,500	9,800	3,757,951	24,200	6,456,864
13,920,94		12,716,645	2,231,840	6,687,600	4,196,444	23,076,515	136,679,967
13,920,94	46	13,173,375	3,812,629	10,876,306	4,242,416	34,021,645	189,629,689
5,184,92	74	0	0	5,288,561	0	8,984,056	57,209,604
18,23		75,000	12,800	92,169	0	2,897,962	12,352,736
2,05		5,500	2,500	216,699	0	197,553	1,779,257
440,00		0	0	6,000	0	327,043	3,112,961
	0	7,000	1,200	29,455	0	1,351,876	12,461,795
	0	0	500	86,177	41,927	3,438,522	16,873,620
	0	0	2,311,500	0	0	2,247,759	4,982,354
8,275,68	35	12,090,119	0	15,000	4,029,447	4,117,255	30,341,268
	0	624,426	250,000	937,460	0	265,000	5,464,427
	0	0	0	0	0	0	1,291,237
13,920,94	46	12,802,045	2,578,500	6,671,520	4,071,375	23,827,027	145,869,259
	0	371,330	1,234,129	4,204,786	171,042	10,194,618	43,760,430

### 2016 Budget – All Funds



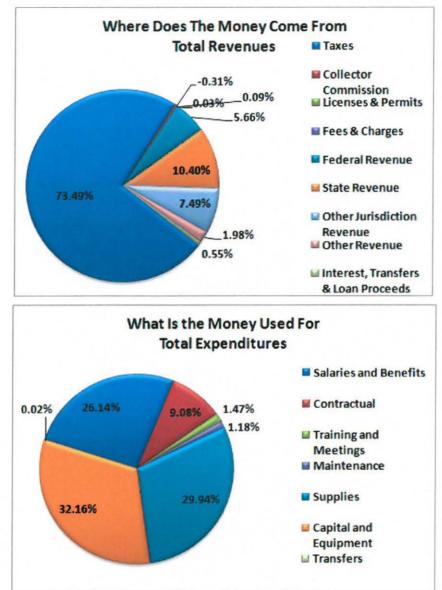
	-			
Taxes	\$	99,491,473	Salaries and Benefits	\$ 57,209,604
Collector Commission		2,798,210	Contractual	12,352,736
Licenses & Permits		897,970	Travel, Training, Dues & Subscription	1,779,257
Fees & Charges		3,764,500	Maintenance	3,112,961
Federal Revenue		1,678,000	Supplies	12,461,795
State Revenue		5,783,157	Capital and Equipment	16,873,620
Other Jurisdiction Revenue		3,809,849	A CONTRACTOR OF CONTRACTOR CONTRACTOR OF CONTRACTOR	
Other Revenue		11,999,943	Grants	4,982,354
Interest, Transfers & Loan Proceeds		6,456,864	Other	30,341,268
Subtotal Revenues		136,679,967	Transfers	5,464,427
Fund Balance Used For Operations		9,189,293	Unappropriated Contingency	 1,291,237
Total Revenues	\$	145,869,259	Total	\$ 145,869,259

### 2016 Budget – General Fund



Where Does The Money Come From		What Is The Money Used For	
Taxes	\$ 20,588,564	Salaries and Benefits	\$ 24,395,545
Collector Commission	2,919,000	Contractual	6,273,563
Licenses & Permits	872,970	Travel, Training, Dues & Subscriptions	847,660
Fees & Charges	2,019,800	Maintenance	1,226,088
Federal Revenue	18,000	Supplies	2,546,387
State Revenue	2,388,385	Capital and Equipment	853,044
Other Jurisdiction Revenue	388,511	Grants	423,095
Other Revenue	7,041,290	Other	1,041,610
Interest, Transfers & Loan Proceeds	692,479	Transfers	3,381,491
Subtotal Revenues	36,928,998	Unappropriated Contingency	1,187,693
Fund Balance Used For Operations	5,247,177	Total	\$ 42,176,175
Total Revenues	\$ 42,176,175		

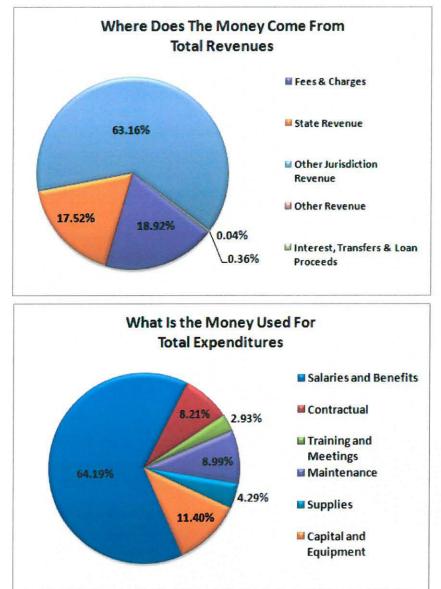
### 2016 Budget – Road & Bridge Fund



Where Does The Money Come From	n	
Taxes	\$	20,135,314
Collector Commission		(85,120)
Licenses & Permits		25,000
Fees & Charges		9,000
Federal Revenue		1,550,000
State Revenue		2,850,000
Other Jurisdiction Revenue		2,053,000
Other Revenue		542,475
Interest, Transfers & Loan Proceeds		150,000
Subtotal Revenues		27,229,669
Fund Balance Used For Operations		851,904
Total Revenues	\$	28,081,573

 7,341,777
2,550,697
413,315
330,695
8,408,377
9,030,662
0
0
6,050
0
\$ 28,081,573
\$

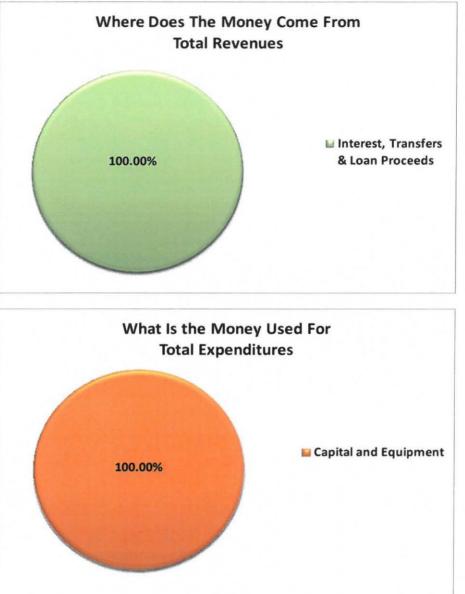
### 2016 Budget – Assessment Fund



Where Does The Money Come From	1	
Taxes	\$	0
Collector Commission		0
Licenses & Permits		0
Fees & Charges		410,000
Federal Revenue		0
State Revenue		379,500
Other Jurisdiction Revenue		1,368,338
Other Revenue		900
Interest, Transfers & Loan Proceeds		7,800
Subtotal Revenues	_	2,166,538
Fund Balance Used For Operations		(0)
Total Revenues	\$	2,166,538

Salaries and Benefits	\$ 1,390,598
Contractual	177,800
Travel, Training, Dues & Subscription	63,480
Maintenance	194,700
Supplies	93,000
Capital and Equipment	246,960
Grants	0
Other	0
Transfers	0
Unappropriated Contingency	0
Total	\$ 2,166,538

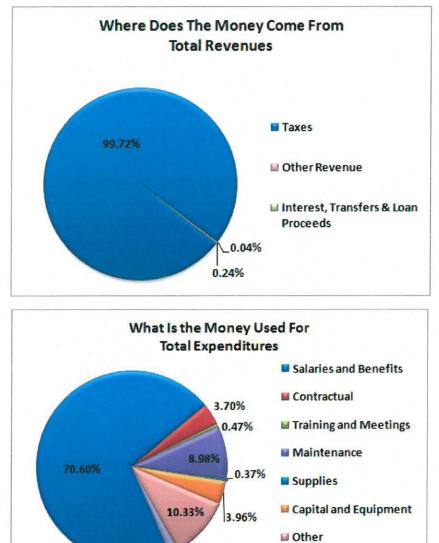




Collector Commission Licenses & Permits Fees & Charges	0
Fees & Charges	0
	0
Federal Revenue	0
State Revenue	0
Other Jurisdiction Revenue	0
Other Revenue	0
Interest, Transfers & Loan Proceeds	1,072,460
Subtotal Revenues	 1,072,460
Fund Balance Used For Operations	1,581,000
Total Revenues	\$ 2,653,460

Salaries and Benefits	\$ 0
Contractual	0
Travel, Training, Dues & Subscription	0
Maintenance	0
Supplies	0
Capital and Equipment	2,653,460
Grants	0
Other	0
Transfers	0
Unappropriated Contingency	0
Total	\$ 2,653,460

### 2016 Budget – E-911 Fund



1.58%

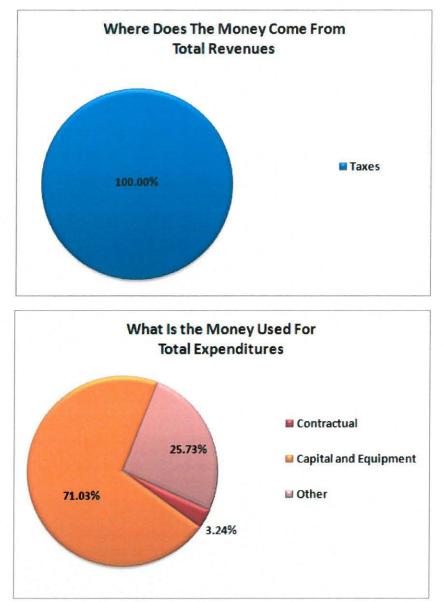
Taxes	\$	6,303,900
Collector Commission		0
Licenses & Permits		0
Fees & Charges		0
Federal Revenue		0
State Revenue		0
Other Jurisdiction Revenue		0
Other Revenue		2,500
Interest, Transfers & Loan Proceeds	6	15,000
Subtotal Revenues		6,321,400
Fund Balance Used For Operations		0
Total Revenues	\$	6,321,400

#### What Is The Money Used For

Unappropriated Contingency

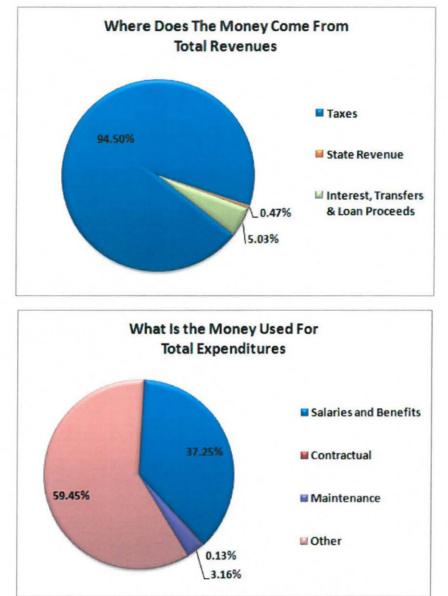
Salaries and Benefits	\$ 4,624,094
Contractual	242,507
Travel, Training, Dues & Subscription	30,500
Maintenance	588,435
Supplies	24,500
Capital and Equipment	259,500
Grants	0
Other	676,920
Transfers	0
Unappropriated Contingency	 103,544
Total	\$ 6,550,000

## 2016 Budget – Sewer Fund



Where Does The Money Come From	n	
Taxes	\$	130,911
Collector Commission		0
Licenses & Permits		0
Fees & Charges		0
Federal Revenue		0
State Revenue		0
Other Jurisdiction Revenue		0
Other Revenue		0
Interest, Transfers & Loan Proceeds		0
Subtotal Revenues		130,911
Fund Balance Used For Operations		0
Total Revenues	\$	130,911

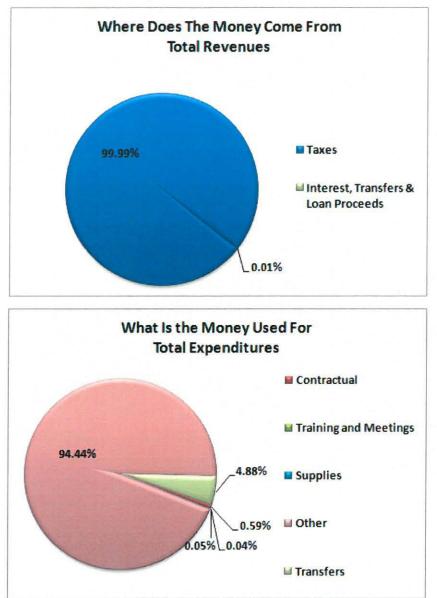
Salaries and Benefits	\$	0
Contractual		12,000
Travel, Training, Dues & Subsc	ription	0
Maintenance		0
Supplies		0
Capital and Equipment		262,868
Grants		0
Other		95,232
Transfers		0
Unappropriated Contingency		0
Total	\$	370,100



# 2016 Budget – Law Enforcement Sales Tax I Fund

Where Does The Money Come From	1		What Is The Money Used For	
Taxes	\$	13,155,600	Salaries and Benefits \$	5,184,974
Collector Commission		0	Contractual	18,237
Licenses & Permits		0	Travel, Training, Dues & Subscription	2,050
Fees & Charges		0	Maintenance	440,000
Federal Revenue		0	Supplies	0
State Revenue		65,272	Capital and Equipment	0
Other Jurisdiction Revenue		0	Grants	0
Other Revenue		0	Other	8,275,685
Interest, Transfers & Loan Proceeds		700,074	Transfers	0
Subtotal Revenues		13,920,946	Unappropriated Contingency	0
Fund Balance Used For Operations		0	Total \$	13,920,946
Total Revenues	\$	13,920,946		

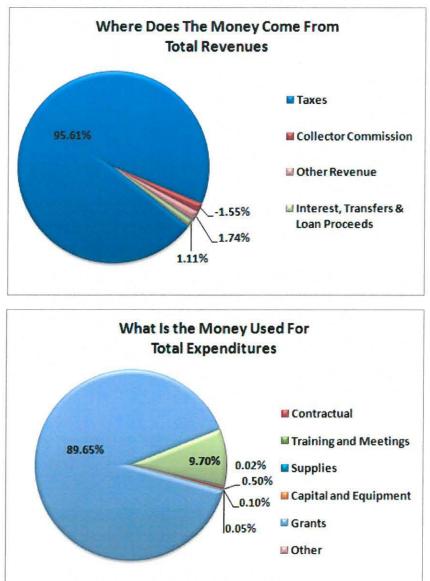
## 2016 Budget – Parks Tax Fund



Taxes	\$ 12,715,045
Collector Commission	0
Licenses & Permits	0
Fees & Charges	0
Federal Revenue	0
State Revenue	0
Other Jurisdiction Revenue	0
Other Revenue	0
Interest, Transfers & Loan Proceeds	1,600
Subtotal Revenues	12,716,645
Fund Balance Used For Operations	 85,400
Total Revenues	\$ 12,802,045

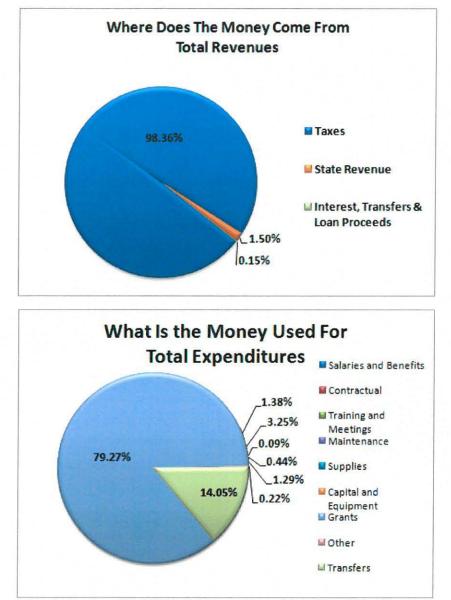
Salaries and Benefits	\$ 
Contractual	75,000
Travel, Training, Dues & Subscription	5,500
Maintenance	0
Supplies	7,000
Capital and Equipment	0
Grants	0
Other	12,090,119
Transfers	624,426
Unappropriated Contingency	0
Total	\$ 12,802,045

### 2016 Budget – Senior Services Fund



Where Does The Money Come From	n	
Taxes	\$	2,202,010
Collector Commission		(35,670)
Licenses & Permits		0
Fees & Charges		0
Federal Revenue		0
State Revenue		0
Other Jurisdiction Revenue		0
Other Revenue		40,000
Interest, Transfers & Loan Proceeds		25,500
Subtotal Revenues		2,231,840
Fund Balance Used For Operations		346,660
Total Revenues	\$	2,578,500

Salaries and Benefits	\$	0
Contractual		12,800
Travel, Training, Dues & Subscription	2	2,500
Maintenance		0
Supplies		1,200
Capital and Equipment		500
Grants		2,311,500
Other		0
Transfers		250,000
Unappropriated Contingency		0
Total	\$	2,578,500

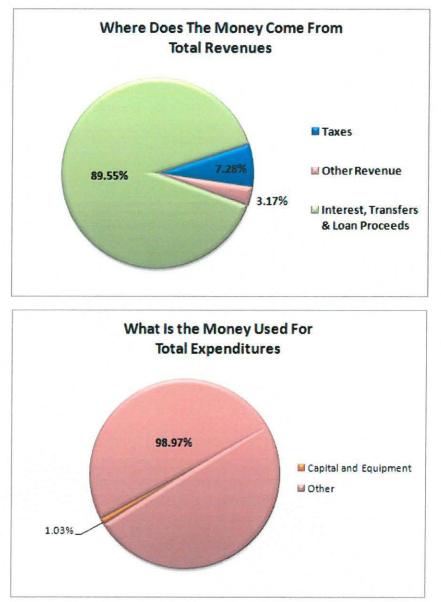


# 2016 Budget – Law Enforcement Sales Tax II Fund

Where Does The Money Come From	n	
Taxes	\$	6,577,800
Collector Commission		0
Licenses & Permits		0
Fees & Charges		0
Federal Revenue		0
State Revenue		100,000
Other Jurisdiction Revenue		0
Other Revenue		0
Interest, Transfers & Loan Proceeds		9,800
Subtotal Revenues		6,687,600
Fund Balance Used For Operations		(16,080)
Total Revenues	\$	6,671,520

Salaries and Benefits	\$ 5,288,561
Contractual	92,169
Travel, Training, Dues & Subscription	216,699
Maintenance	6,000
Supplies	29,455
Capital and Equipment	86,177
Grants	0
Other	15,000
Transfers	937,460
Unappropriated Contingency	0
Total	\$ 6,671,520

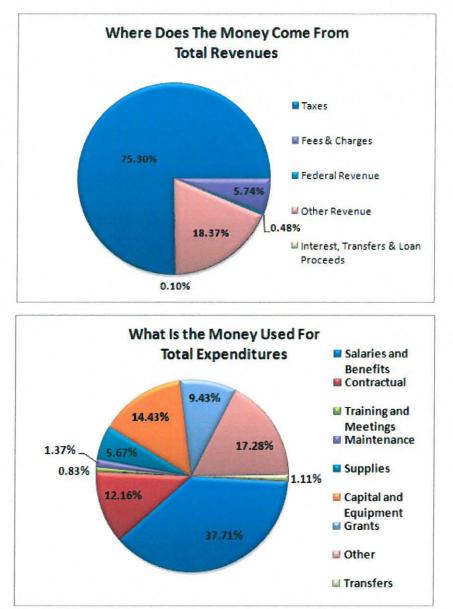
## 2016 Budget – Bond Fund



Where Does The Money Come From	n	
Taxes	\$	305,547
Collector Commission		0
Licenses & Permits		0
Fees & Charges		0
Federal Revenue		0
State Revenue		0
Other Jurisdiction Revenue		0
Other Revenue		132,946
Interest, Transfers & Loan Proceeds		3,757,951
Subtotal Revenues		4,196,444
Fund Balance Used For Operations		(125,070)
Total Revenues	\$	4,071,375

	Salaries and Benefits	\$	0
	Contractual		0
	Travel, Training, Dues & Subscriptio	n	0
	Maintenance		0
	Supplies		0
	Capital and Equipment		41,927
	Grants		0
	Other		4,029,447
	Transfers		0
	Unappropriated Contingency		0
	Total	\$	4,071,375
-			

# 2016 Budget – Miscellaneous Custodial Funds



n	
\$	17,376,782
	0
	0
	1,325,700
	110,000
	0
	0
	4,239,833
	24,200
	23,076,515
\$	23,076,515
	<u>n</u> \$ \$

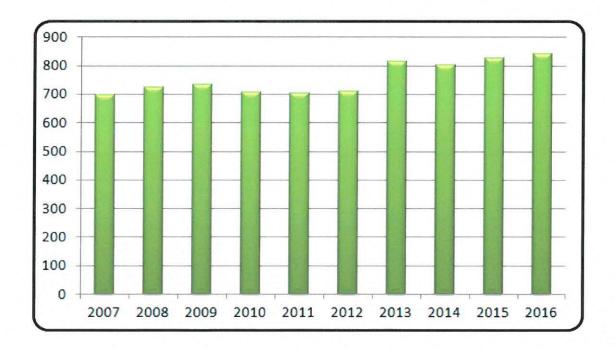
Salaries and Benefits	\$ 8,984,056
Contractual	2,897,962
Travel, Training, Dues & Subscription	197,553
Maintenance	327,043
Supplies	1,351,876
Capital and Equipment	3,438,522
Grants	2,247,759
Other	4,117,255
Transfers	265,000
Unappropriated Contingency	0
Total	\$ 23,827,027


# **Debt Service**

### 2016 Requirements:

2016 Requirements.	Original Issue	Principal Outstanding January 1, 2016	Principal	Interest	Current Year Funding Source
Taxable Special Obligation County Building Bonds, Series 2010 ("Build America Bonds" - Public Safety Center (PSC) & Morgue)	17,390,000	14,910,000	955,000	547,254	911 Sales Tax, General Revenue, & IRS Tax Rebates
Taxable Special Obligation County Building Bonds, Series 2010E ("Recovery Zone Economic Development Bonds" - PSC Project)	6,455,000	6,455,000	270,000	217,882	911 Sales Tax, General Revenue, & IRS Tax Rebates
Special Obligation Parks Building Bonds, Series 2011B (Dan Kinney Park Project)	7,000,000	5,440,000	415,000	207,001	Park Sales Tax I
Qualified Energy Conservation Bonds, Series 2011	1,130,000	650,000	113,000	19,846	General Revenue
Limited General Obligation Bonds, Series 2012A (Wilson's Creek Marketplace NID Project)	3,305,000	2,960,000	130,000	124,100	Tax Assessments
Tax Exempt Limited General Obligation Bonds, Series 2012B (Jamestown Neighborhood Improvemenet District Project)	8,560,000	7,685,000	335,000	321,900	Tax Assessments, Property Sales, General Revenue
Taxable Limited General Obligation Bonds, Series 2012C (Jamestown Neighborhood Improvemenet District Project)	5,405,000	4,845,000	215,000	195,425	Tax Assessments, Property Sales, General Revenue
TOTAL DEBT SERVICE	49,245,000	\$ 42,945,000	\$ 2,433,000	\$ 1,633,408	-

Fund	Department	2007	2008	2009	2010	2011	2012	2013	2014	2015	2016
	Circuit Courts	14	16	16	18	19	18	17	18	21	22
	Juvenile/Juvenile Detention/Grants	64	66	64	63	59	61	59	58	62	6
101	Prosecuting Attorney/Title IV-D	62	68	69	60	58	58	54	50	55	6
101	Sheriff/HIDTA	80	83	82	82	85	87	89	88	88	8
101	Jail	75	75	76	78	82	82	82	82	83	83
101	Auditor	7	7	7	6	6	6	6	6	7	
101	Collector	9	9	9	9	7	10	10	8	6	
101	County Clerk	13	15	15	13	12	13	12	12	13	1:
101	Public Administrator	0	0	7	7	8	9	9	9	9	10
101	Recorder of Deeds	11	11	11	9	9	9	9	9	9	
101	Treasurer	2	3	3	3	2.75	3	3	3	3	:
101	County Commission	4	4	4	4	4	4	4	4	4	
101	Public Information Officer	1	1	1	1	1	0	0	0	0	
101	Budget Office	2	2	2	2	2	2	2	2	2	2
101	Human Resources	3	3	3	3	3	2.5	2.5	3	3	
101	Purchasing	5	5	5	4	4	4	4	3	3	:
101	General Services	8	8	8	6	7	7	6	5	5	ţ
101	Pretrial	2	2	2	2	2	3	3	3	3	
101	Medical Examiner	2	2	2	0	0	Ó	0	Ō	0	
101	Information Systems	23	24	25	21	22	24	25	25	25	2
	Emergency Management/Pre-Disa	5	6	6	7	8	7	8	7	7	
	County Administrator	0	3	3	2.75	1.75	1.5	1.5	0	1	
	Building Operations	26	26	26	23	24	21	21	20	20	2
	Resource Management	26	24	24	21	17	15	14	12	12	15
	TOTAL GENERAL FUND	444	463	470	444.75	443.5	447	441	427	441	46
201	Road and Bridge	117	119	120.25	117.75	118.5	118.25	123,25	124.5	124.5	124.5
	Assessment	30	30	30	30	30	30	30	30	30	30
207	Environmental Parks	0	4	4.75	4.75	4.75	3.75	3.75	3.5	3.5	(
206	Juvenile - LEST I	8	8	8	8	8	8	8	8	9	
206	Prosecuting Attorney - LEST I	7	7	7	7	7	7	7	7	7	3
	Sheriff - LEST I	12	12	12	12	12	12	12	12	12	12
206	Jail - LEST I	81	82	82	82	82	82	82	82	92	92
	TOTAL LEST I	108	109	109	109	109	109	109	109	120	120
216	Juvenile - LEST II	0	0	0	0	0	0	13	13	12	12
216	Prosecuting Attorney - LEST II	0	0	0	0	0	0	13	18	13	13
	Sheriff - LEST II	0	0	0	0	0	Ō	33	33	34	34
	Jail - LEST II	Ō	Ō	0	Ō	Ō	Ō	44	44	44	44
216	Pretrial - LEST II	0	0	0	Ō	0	0	2	2	2	-
	TOTAL LEST II	0	0	0	0	Ō	0	105	110	105	105
arious	Miscellaneous Custodial Funds	0	0	0	0	0	2	3	0	2	1
	GRAND TOTAL	699	725	734	706.25	705.75	710	815	804	826	853.5





		2014	2015	2015	2016	2016
Account #	Account Title	Actuals	Budget	Year End Est.	Recommended	Appropriated
101-94-41101	Real Property	4,658,474	4,646,600	4,892,709	4,400,000	4,400,000.00
101-94-41102	Personal Property	967,813	946,000	1,097,033	900,000	900,000.00
101-94-41103	Railroad & Utility	108,370	109,300	110,026	106,676	106,675.70
101-94-41104	Sur Tax	967,773	950,000	967,773	965,000	965,000.00
101-94-41105	Payments in Lieu of Tax	15,840	8,300	16,887	17,500	17,500.00
101-94-41111	County Sales Tax	12,429,769	12,554,066	12,854,495	13,253,800	13,253,800.00
101-94-41121	MO-Financial Inst. Tax	9,347	9,000	16,404	9,588	9,588.00
101-94-41124	MO-Interest on State Tax	3	0	3	0	0.00
101-94-41127	MO-Domestic Stock Ins	270,551	139,000	206,557	175,000	200,000.00
101-94-41128	MO-Private Car Tax	27,112	25,000	27,112	26,000 710,000	26,000.00 710,000.00
101-94-41129	Telecable Franchise Fee	632,367	630,000	664,522	710,000	710,000.00
Total	Taxes	20,087,420	20,017,266	20,853,520	20,563,564	20,588,563.70
101-96-42131	Collector Fees	-56,804	-65,000	-60,317	-55,000	-55,000.00
101-96-42132	Collector Assessment Fee	-35,927	-35,000	-39,329	-35,000	-35,000.00
101-96-42133	Collector Comm-Springfield	10,000	10,000	10,000	10,000	10,000.00
101-96-42134	Collector Comm-General Rev	2,675,252	2,770,000	2,873,606	2,570,000	2,570,000.00
101-96-42135	Tax Penalty Costs	355,623	380,000	351,975	360,000	360,000.00
101-96-42136	Duplicate Tax Receipts	8,385	8,000	9,129	9,000	9,000.00
101-96-42137	Collector Misc Fees	31,532	30,000	66,738	60,000	60,000.00
Total	Collector Commission	2,988,060	3,098,000	3,211,802	2,919,000	2,919,000.00
101-91-43111	Beverage License	202,000	200,000	226,963	200,000	200,000.00
101-91-43112	Merchants License	22,995	23,800	15,525	23,000	23,000.00
101-91-43114	Auctioneer's License	600	600	670	650	650.00
101-91-43115	Marriage License	33,090	33,000	34,215	33,500	33,500.00
101-91-43411	Bldg, Plbg, Elect Permits	426,963	380,000	445,744	380,000	380,000.00
101-91-43412	Plat Fees	19,000	20,000	30,090	27,000	107,000.00
101-91-43413	Minor Subdivision Fees	11,300	11,000	27,075	25,000	25,000.00
101-91-43414	Zoning Fees	15,900	11,000	14,900 15	14,000 20	14,000.00 20.00
101-91-43415	Book Fund	5 750	20 300	1,500	300	300.00
101-91-43416	Administrative Variance	16,375	20,000	24,500	22,000	22,000.00
101-91-43417	Board of Adjustment	12,609	11,000	6,430	5,000	5,000.00
101-91-43418 101-91-43419	Planning Review Zoning Cert	13,355	12,000	15,845	14,000	14,000.00
101-91-43421	Floodplain Development Permit	1,000	1,000	1,500	1,000	1,000.00
101-91-43422	Postage & Labels	933	12,450	3,264	3,500	3,500.00
101-91-43423	Home Occupation Permit	100	500	2,000	500	500.00
101-91-43424	Inspection Fees	5,135	20,000	36,673	35,000	35,000.00
101-91-43426	Commercial Plan Review	4,940	5,000	5,501	5,000	5,000.00
101-91-43427	Grading Permits	3,200	3,000	3,800	3,000	3,000.00
101-91-43428	Other - Bldg & Planning	2,640	1,000	1,800	500	500.00
Total	Licenses & Permits	792,890	765,670	898,009	792,970	872,970.00
101-91-44111	County Officers Comp	132,372	130,000	116,187	125,000	125,000.00
101-91-44112	County Clerk Fees	4,987	4,760	5,142	5,000	5,000.00
101-91-44113	County Clerk Court Order Fees	40,563	45,000	47,089	45,000	45,000.00
101-91-44114	Recorder of Deeds	910,502	900,000	953,016	1,100,000	1,100,000.00
101-91-44116	Safety Enforcement	1,200	2,000	8,300	2,000	2,000.00
101-91-44118	Advertising Fees	50	100	50	50	50.00
101-91-44211	Circuit Clerk Fees	109,912	112,450	106,914	110,000	110,000.00
101-91-44213	Pretrial Fees	2,035	2,500	2,201	2,000	2,000.00
101-91-44216	Judicial Facility Fees	132,660	130,000	106,957	120,000	120,000.00 9,000.00
101-91-44217	Common Ground/Supervised Visitation	9,083	9,000	9,137 354	9,000 1,000	1,000.00
101-91-44223	Family Court Fees	1,400	1,600 380,000	352,513	350,000	400,000.00
101-91-44224	Public Administrator Fees	423,280 0	100,000	200,000	100,000	100,000.00
101-91-44311	Financial Administrative Service Fee	576	1,400	156	750	750.00
101-91-44312 101-91-44512	Elect Monitoring Medical Examiner Fees	25	0	0	0	0.00
Total	Fees & Charges	1,768,644	1,818,810	1,908,016	1,969,800	2,019,800.00

		2014	2015	2015	2016	2016
Account #	Account Title	2014 Actuals	Budget		Recommended	Appropriated
101-92-45211	Special Nutrition Program-Dept of Ag	16,045	22,000	18,491	18,000	18,000.00
101-92-45212	DOJ Grants (Formerly Mental Health-J	0	0	0	0	0.00
Total	Federal Revenue	16,045	22,000	18,491	18,000	18,000.00
101 01 10001	NO Investig DD CO Detection Feelility	22 526	25,000	20,132	22,000	22,000.00
101-91-46221 101-91-46222	MO-Juvenile BD CO Detention Facility Juvenile Detention Room & Board	22,526 2,802	20,000	47,946	35,000	35,000.00
101-91-46222	MO-IV-D Federal Incentive	298,769	324,360	272,680	290,000	321,980.00
101-92-46212	MO - IV-D PA Claim	595,619	629,640	542,495	575,000	625,020.00
101-92-46213	MO-IV-D Circuit Clerk Claim	647	981	619	750	981.00
101-92-46223	MO - DJO Salary Reimbursement	287,693	287,000	284,161	290,000	290,000.00
101-92-46224	Group Home Treatment Center	223,748	246,380	228,423	240,000	289,661.39
101-92-46228	Getting Involved Today's Students-GIF	28,392	30,000	39,721	37,500	30,000.00
101-92-46229	Juvenile Grants-OSCA	33,974	32,650	35,572	32,000	32,250.00
101-92-46231	DYS Program	74,413	83,620	72,511	75,000	96,553.80
101-92-46311	MO-HIDTA	77,630	75,346	75,922	70,000 6,000	70,000.00 6,000.00
101-92-46315	COMET Overtime Reimb.	3,388	7,000	4,618 266,263	260,000	267,258.86
101-92-46411	MO-EMO	262,466 14,645	308,100 19,361	200,203	200,000	0.00
101-92-46514	MO - Voter List Management Grant Sheriff Grants	234,163	249,114	219,947	225,000	225,000.00
101-93-46315 101-93-46412	MO-EMO Other Grants	35,673	63,242	65,514	35,000	32,680.00
101-96-46215	MO - PA Fees for Delinquent Tax	40,709	47,000	34,489	34,000	34,000.00
101-96-46216	MO-Criminal Fees - Sheriff Service	10,906	10,000	8,847	10,000	10,000.00
101 00 10210		1.1.1.1.1.1.1.1.1.1.1.1.1.1.1.1.1.1.1.				
Total	State Revenue	2,248,167	2,458,794	2,219,861	2,237,250	2,388,385.05
101-91-47114	Pre-Disaster EMO Fees	48,124	48,124	59,001	48,124	66,791.41
101-92-47211	Juvenile Other Grants	25,381	18,792	5,679	15,000	0.00
101-92-47411	Springfield-EMO	197,471	214,220	109,124	200,000	289,565.33
101-92-47611	Crime Lab Receipts	28,170	16,000	28,030	28,170	28,170.29
101-96-47111	Springfield Archives Cont.	3,984	2,700	3,984	3,984	3,984.00
Total	Other Jurisdiction Revenue	303,130	299,836	205,819	295,278	388,511.03
101-91-48101	Sunshine Law/Copy Request	3,643	3,000	1,466	2,000	2,000.00
101-91-48102	Computer Printouts	1,438	1,500	950	1,250	1,250.00
101-91-48103	Maps	170	400	150	500	500.00
101-91-48104	Registered Mail Fees	8,354	9,000	8,082	9,000	9,000.00
101-91-48105	Vending Commission - Other	1,735	1,500	1,387	1,500	1,500.00 1,000.00
101-91-48106	Merchandise Sales	922	0	1,369 109,250	1,000 90,022	90,022.00
101-91-48121	Rent County Roard In State Shoriff	21,850 19,816	80,000 20,000	27,901	20,000	25,000.00
101-91-48321 101-91-48322	County Board-In State-Sheriff County Board-Out State-Sheriff	3,027	4,300	8,682	4,300	4,300.00
101-91-48323	Federal Board-Sheriff	2,248,082	2,300,000	2,628,907	2,500,000	2,500,000.00
101-91-48324	BOP-St Federal Prison-Sheriff	53,131	60,000	76,982	65,000	70,000.00
101-91-48329	Civil Process-Sheriff	416,174	405,000	406,775	405,000	445,500.00
101-91-48330	Inmate Board-Sheriff	0	0	2,205	0	0.00
101-91-48331	DOC-Board-Sheriff	2,556,603	2,710,000	2,511,837	2,710,000	2,710,000.00
101-91-48332	DOC-Transportation-Sheriff	152,368	165,000	103,592	165,000	165,000.00
101-91-48333	DOC-Sheriff Fees	89,475	110,000	73,725	110,000	110,000.00
101-91-48334	Commissary Sales-Sheriff	114,248	0	14,365	0 6,500	0.00 7,200.00
101-91-48337	Fingerprint Fees-Sheriff	7,038	5,000 1,000	8,070 2,256	1,500	2,100.00
101-91-48339	Sex Offender Fees-Sheriff	905 10,709	9,000	20,277	10,000	12,500.00
101-91-48343	Inmate Medical Reimb-Sheriff Sunshine Law/Copy Requests - Sheriff	26,721	19,000	23,811	20,000	23,000.00
101-91-48347 101-96-48126	Telephone Commission - Sheriff	275,499	250,000	254,994	250,000	250,000.00
101-96-48127	Election Expense Reimb	4,410	21,000	58,279	40,000	44,000.00
101-96-48192	Cash Over/Under	-11	0	0	0	0.00
101-96-48193	Sale of Surplus Vehicles	10,054	52,000	30,133	12,000	80,000.00
101-96-48194	Abandoned Property	14,369	0	0	0	0.00
101-96-48196	Sale of Surplus Property	128	0	250	250	250.00
101-96-48197	Ins Claims & Damage Reimbursement	8,326	2,000	1,513	2,000	2,000.00
101-96-48198	Overpayment Refunds	380	500	26,753	500	500.00
101-96-48199	Other Misc Revenue	0	2,000	114 141	32,256	32,255.92
101-96-48327	Civil-Circuit Court-Sheriff	126,118	130,000	114,141	130,000	143,000.00

		2014	2015	2015	2016	2016
Account #	Account Title	Actuals	Budget	Year End Est.	Recommended	Appropriated
101-96-48328	County Court (Traffic)-Sheriff	163,909	180,000	129,897	140,000	140,000.00
101-96-48335	DWI Recoup Fees (31 Circuit) Sheriff	54,520	35,000	40,772	43,000	51,000.00
101-96-48336	Extradition-Sheriff	9,449	5,000	8,884	6,000	9,600.00
101-96-48341	Social Sec Incent Fee-Sheriff	26,600	30,000	36,400	30,000	37,300.00
101-96-48394	Abandoned Property - Sheriff	1,298	0	0	0	0.00
101-96-48399	Sheriff - Other	0	0	25,658	0	0.00
101-96-48415	LC Achievement & Recognition Award	9,943	10,000	28,376	11,000	11,000.00
101-96-48637	Park Board Reimbursement - Sheriff	37,740	56,400	37,150	60,512	60,511.84
Total	Other Revenue	6,479,141	6,677,600	6,825,243	6,880,090	7,041,289.76
101-95-49111	Bank Interest - GR	7,598	5,000	2,500	5,000	5,000.00
101-95-49112	Investment Interest	165,704	165,000	185,000	200,000	200,000.00
101-95-49114	Interest on Delinquent Tax	43,908	55,000	41,966	50,000	50,000.00
101-96-49611	Collector Tax Maintenance Transfers	304,546	273,900	273,908	86,000	130,000.00
101-96-49612	Other Fund Transfers	13,071	13,071	13,071	6,050	307,478.79
Total	Interest, Trasfers & Loan Proceeds	534,826	511,971	516,445	347,050	692,478.79
Total	General Revenue	35,218,325	35,669,947	36,657,206	36,023,002	36,928,998.33

# 31<sup>st</sup> Judicial Courts

### **Program Description**

The Circuit Court has jurisdiction over civil, criminal, probate and juvenile cases. These cases are disposed by consent of the parties, by default, or tried by either a Judge or a Jury. In FY 2012, 44,400 cases were filed in the Circuit Court, and 44,580 cases were disposed. At the close of the year 28,151 pending cases remained. There were 48 cases that went to jury trial, which covered 148 days.

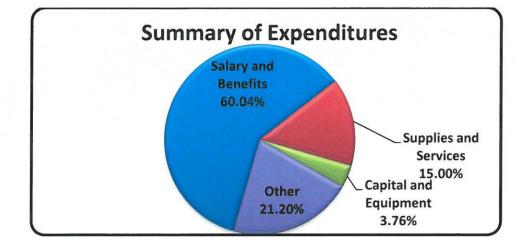
Five Circuit Judges, five Associate Circuit Judges, four Family Court Commissioners, a Probate Court Commissioner, a Treatment Court Commissioner, and the Circuit Clerk staff the Circuit Court in Greene County. There is a total of 83 full-time equivalency state employees, and 22 county employees. The Circuit Court is funded by a combination of state and county monies. Generally, the State of Missouri pays salary and benefits Judicial, Circuit Clerk, and other court staff positions. Greene County pays salary and benefits of Family Court/Juvenile Division staff, the remaining court staff, and operational expenses of the Circuit Court from the County's General Revenue Fund.

### **Budget Highlights**

- 4.57% of General Fund Budget
- Addition of 2 new court rooms
- Addition of 3 new bailiff positions

### **Summary of Expenditures**

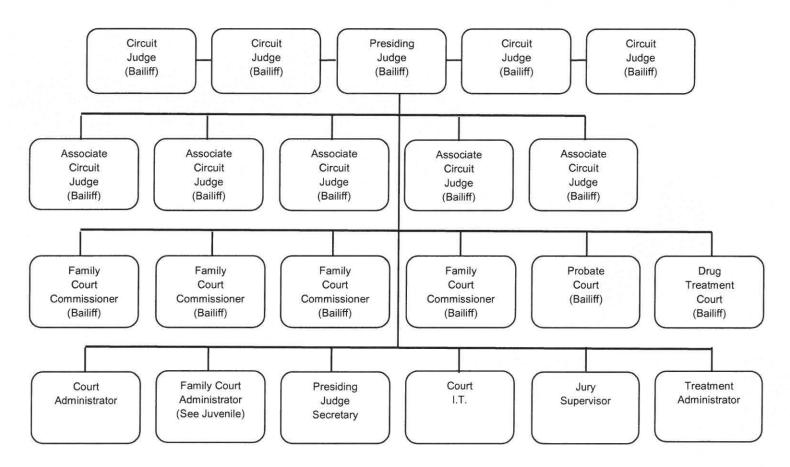
,922 \$ 944,11 ,076 10,48	
.076 10.48	0 60.500
.076 10.48	0 60,500
	00,000
,271 38,21	9 62,670
,786 59,78	3 77,906
5,595 77,863	2 88,340
7,728 186,34	4 289,416
688 38,47	4 72,560
,525 77,72	2 409,100
	1 \$ 1,929,384
Set F	



### Personnel Data

	2014 Budget	2015 Budget	2016 Budget
Court Administrator	1	1	1
Jury Supervisor - PT	0	0	1
Jury Supervisor	1	1	1
Bailiff	15	16	19
Total	17	18	22

## **Organizational Chart**



\*Each Judge and Commissioner also have a Court Clerk assigned to them.

\*\*All Judges, Commissioners, Court Clerks, and Secretaries are funded by the State of Missouri.

	2014	2015	2015	2016		2016
Account Number	Actuals	Budget	Year End Est.	Recommended	Detail	Appropriated
101-21-101-51102 Salary - Circuit Court Position Budgets	567,714	674,523	637,753	756,817		774,867.51
5501-001 COURT ADMINISTRATOR				-	86,169.47	
5502-002 BAILIFF					35,176.72	
5502-003 BAILIFF					35,176.72	
5502-004 BAILIFF					35,176.72	
5502-006 BAILIFF 5502-007 BAILIFF					30,402.32 35,176.72	
5502-007 BAILIFF					35,176.72	
5502-009 BAILIFF					35,176.72	
5502-010 BAILIFF					34,213.06	
5502-011 BAILIFF					35,176.72	
5502-012 BAILIFF					34,213.06	
5502-013 BAILIFF					34,213.06	
5502-014 BAILIFF					35,176.72	
5502-015 BAILIFF					35,176.72	
5502-016 BAILIFF					35,176.72 35,176.72	
5502-017 BAILIFF 5502-018 BAILIFF					34,213.06	
5502-019 BAILIFF					33,216.56	
5502-020 BAILIFF					33,216.56	
5502-021 BAILIFF					33,216.56	
5503-001 JURY SUPERVISOR					34,849.89	
101-21-101-51111 Salary - Temp.Bailiffs, Circuit Court	84,654	95,000	90,323	111,217		111,217.28
Position Budgets 5502-501 BAILIFF, TEMP					20,873.35	
5502-502 BAILIFF, TEMP					14,615.29	
5502-502 BAILIFF, TEMP					24,625.88	
5502-506 BAILIFF, TEMP					16,276.11	
5502-507 BAILIFF, TEMP					608.05	
5502-508 BAILIFF, TEMP					13,345.25	
5502-510 BAILIFF, TEMP					20,873.35	
101-21-101-51112 Salary - Part-Time, Jury	10,080	10,000	10,235	12,000		12,000.00
Line Item Detail						
Increased need for Part Time Jury Supervisor.					1,158.14	
Position Budgets 5504-501 JURY, PART TIME				1. s.	10,841.86	
					10,041.00	
101-21-101-51201 FICA -Circuit Court	49,488	50,360	53,207	67,234		68,703.49
101-21-101-51211 LAGERS -Circuit Court	48,956	50,124	43,334	42,899		44,085.93
101-21-101-51221 Group Insurance - Circuit Court	84,283	112,716	89,283	125,718		125,718.21
101-21-101-51301 Worker's Compensation - Circuit Cou	16,748	19,323	19,976	21,301		21,717.04
Total Salary and Benefits	861,922	1,012,046	944,111	1,137,187		1,158,309.46
101-21-101-52257 Legal Counsel - Circuit Court Line Item Detail	11,076	10,500	10,480	60,500		60,500.00
Legal Counsel for Mental Health cases in Problem Legal Counsel for Court En Banc.	ate.				10,500.00 50,000.00	
Total Contractual	11,076	10,500	10,480	60,500		60,500.00
101-21-101-53301 Training & Meetings - Circuit Court	18,418	42,500	24,958	45,000		45,000.00
Line Item Detail				1111408 2.085.21.08		
Add Div. 6 another 2,500					45,000.00	2 <sup>10</sup>
101-21-101-53305 Training - Circuit Court	5,293	9,500	6,701	10,700		10,700.00
Line Item Detail						
Add Division 6 another 1,200					10,700.00	

Account Number 101-21-101-53306 Dues - Judges & Commissioners Line Item Detail Increase from \$380 per year to \$410 per year.	<b>2014</b> Actuals 6,560	<b>2015</b> <i>Budget</i> 6,460	2015 Year End Est. 6,560	2016 Recommended 6,970	Detail 6,970.00	2016 Appropriated 6,970.00
Total Training and Meetings	30,271	58,460	38,219	62,670		62,670.00
101-21-101-54402 Computer Maintenance - Circuit Cour	42,786	77,905	59,783	77,905		77,905.00
Annual Maintenace Refreshment Plan					77,905.00	
Total Maintenance	42,786	77,905	59,783	77,905		77,905.00
101-21-101-55501 Office Supplies - Circuit Court	17,282	29,426	21,358	23,840		23,840.00
101-21-101-55502 Office Supplies-EDP	21,633	24,000	22,043	24,000		24,000.00
101-21-101-55503 Office Supplies - Jury Admin Line Item Detail	1,672	2,500	3,500	5,000		5,000.00
Increase due to more Summons,					5,000.00	
101-21-101-55521 Postage - Jury	7,503	7,500	7,500	7,500		7,500.00
101-21-101-55531 Books & Publications - Circuit Court	25,505	28,000	23,462	28,000		28,000.00
Total Supplies	73,595	91,426	77,862	88,340		88,340.00
101-21-101-56611 Capital - Circuit Court Line Item Detail	688	726,601	26,696	25,760		25,760.00
Division 6 furniture Furniture Div. 27, Replace equipment, Replace equipment in Jury Office.					5,000.00 5,000.00 13,660.00 2,100.00	_
101-21-101-56612 Computers - Circuit Court	0	24,650	11,778	46,800		46,800.00
Line Item Detail Computers for Div. 6 and Div. 27, plus Replace	e Server.				46,800.00	
Total Capital and Equipment	688	751,251	38,474	72,560		72,560.00
101-21-101-57703 Other Court Expense Line Item Detail	12,834	15,000	11,359	360,000		360,000.00
Cost for 3 possible Capital Murder Jury Trials, Normal costs for Jurys.	Jurors to be S	equestered.			345,000.00 15,000.00	
101-21-101-57704 Guardian Ad Litem Fees - Circuit Cou	65,441	48,500	65,762	48,500		48,500.00
101-21-101-57705 ADA Interpreter - Circuit Court	250	600	600	600		600.00
Total Other	78,525	64,100	77,722	409,100		409,100.00
Total Circuit Courts	1,098,865	2,065,688	1,246,651	1,908,262		1,929,384.46

# **Circuit Clerk**

# **Program Description**

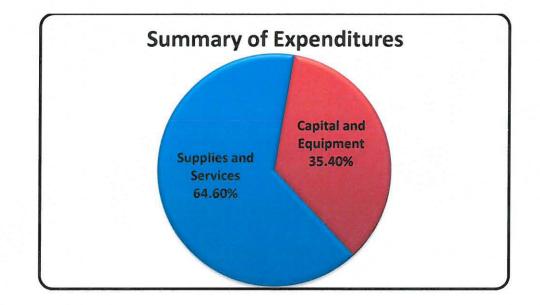
NO DESCRIPTION.

# **Budget Highlights**

- 0.08% of General Fund Budget
- Office Renovation

## Summary of Expenditures

	2014 Actuals		2015 Estimate		2016 Budget	
Salary and Benefits	\$ -	\$	-	\$	-	
Supplies and Services:						
Contractual	-		165		500	
Training and Meetings	950		1,753		900	
Maintenance	-		-		-	
Supplies	12,185		13,451		20,500	
Total Supplies and Services:	13,135		15,369		21,900	
Capital and Equipment			12,000		12,000	
Other	-		-		-	
Grants	-				-	
TOTAL	\$ 13,135	\$	27,369	\$	33,900	



Account Number	2014 Actuals	2015 Budget	2015 Year End Est.	2016 Recommended	Detail	2016 Appropriated
101-21-105-52257 Legal Counsel - Circuit Clerk <u>Line Item Detail</u> Increase	0	100	165	500	400.00	500.00
Total Contractual	0	100	165	500		500.00
101-21-105-53301 Training & Meetings - Circuit Clerk	950	900	1,753	900		900.00
Total Training and Meetings	950	900	1,753	900		900.00
101-21-105-55501 Office Supplies - Circuit Clerk	10,593	22,000	12,216	18,500		18,500.00
101-21-105-55521 Postage - Title IV-D, Circuit Clerk	1,592	2,000	1,236	2,000		2,000.00
Total Supplies	12,185	24,000	13,451	20,500		20,500.00
101-21-105-56621 Improvements - Circuit Clerk	0	12,000	12,000	12,000		12,000.00
Office Renovation, Total Capital and Equipment	0	12,000	12,000	12,000	12,000.00	12,000.00
Total Circuit Clerk	13,135	37,000	27,369	33,900		33,900.00

### **Program Description**

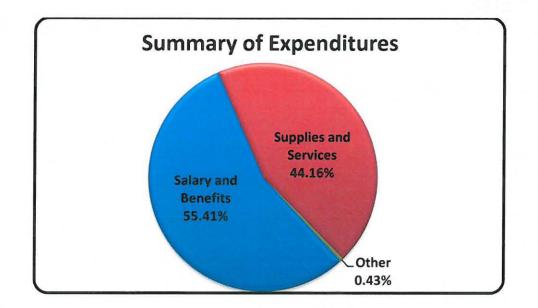
The purpose of Juvenile Court is to facilitate the care, protection and discipline of children who come within the jurisdiction of the Juvenile Court. The court provides these children with the care, guidance and control, preferably in his/her home, which will be conducive to the child's welfare and the best interest of the state.

### **Budget Highlights**

• 7.77% of General Fund Budget

### **Summary of Expenditures**

2014 Actuals	2015 Estimate	2016 Budget
\$ 1,547,646	\$ 1,676,038	\$ 1,814,905
1,069,862	993,603	1,411,000
5,367	7,500	7,500
		-
15,322	15,730	28,000
1,090,551	1,016,833	1,446,500
4,955		
15,237	14,770	14,000
		-
\$ 2,658,389	\$ 2,707,641	\$ 3,275,405
	\$ 1,547,646 1,069,862 5,367 - 15,322 1,090,551 4,955 15,237 -	\$ 1,547,646 \$ 1,676,038 1,069,862 993,603 5,367 7,500 

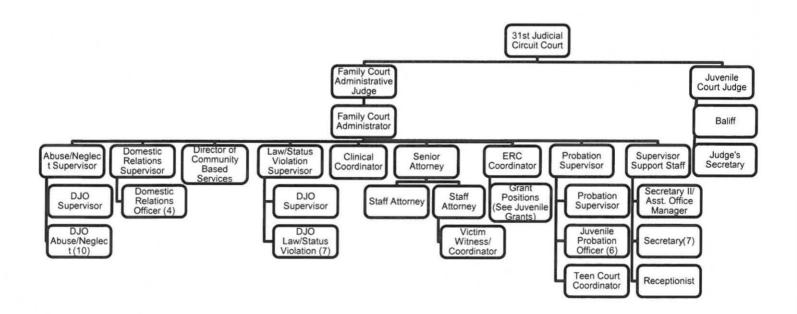


# **Juvenile Court**

### Personnel Data

	2014 Budget	2015 Budget	2016 Budget
Family Court & Juvenile Administrator	1	1	1
Staff Attorney II	1	1	1
Chief Officer, Domestic Relations	0	1	1
Supervisor, Juvenile Probation	1	1	1
Supervisor, Juvenile Officer	4	4	4
Probation Office/ERC Coordinator	1	1	1
Domestic Relations	2	2	2
Supervisor, Support Staff	1	1	1
Deputy Juvenile Officer	12	12	12
Victim Witness Coordinator	1	1	1
Probation Officer	1	1	1
Teen Court Coordinator	1	1	1
Secretary II	6	6	6
File Clerk/Data Entry Specialist - PT	1	1	1
GCYA Lead Family & Community Spec	0	0	1
Court Clerk	1	0	0
Receptionist	1	1	1
Total	35	36	36

### **Organization Chart**



Account Number	2014 Actuals	2015 Budget	2015 Year End Est.	2016 Recommended	Detail	2016 Appropriated
101-22-106-51102 Salary - Juvenile Court	1,184,998	1,282,674	1,283,349	1,360,856		1,394,255.47
101-22-106-51102 Salary - Juvenile Court Position Budgets 5002-001 FAMILY COURT AND JUVENILE A 5004-001 CHIEF OFFICER, DOMESTIC RE 5005-001 SUPERVISOR, JUVENILE PROBA 5006-002 STAFF ATTORNEY II 5008-001 SUPERVISOR, JUVENILE OFFIC 5008-002 SUPERVISOR, JUVENILE OFFIC 5008-003 SUPERVISOR, JUVENILE OFFIC 5008-004 SUPERVISOR, JUVENILE OFFIC 5011-001 PROBATION OFFICER/ERC COC 5012-001 JUVENILE PROBATION OFFICER 5014-001 DJO - LAW/STATUS VIOLATION 5014-002 DJO - LAW/STATUS VIOLATION 5014-003 DJO - LAW/STATUS VIOLATION 5014-004 DJO - LAW/STATUS VIOLATION 5014-005 DJO - LAW/STATUS VIOLATION 5014-006 DJO - LAW/STATUS VIOLATION 5014-006 DJO - LAW/STATUS VIOLATION 5016-001 TEEN COURT COORDINATOR 5024-001 DJO - ABUSE/NEGLECT 5024-003 DJO - ABUSE/NEGLECT 5024-004 DJO - ABUSE/NEGLECT 5024-005 DJO - ABUSE/NEGLECT 5024-006 DJO - ABUSE/NEGLECT 5024-007 DJO - ABUSE/NEGLECT 5024-007 DJO - ABUSE/NEGLECT 5024-006 DJO - ABUSE/NEGLECT 5024-007 DJO - ABUSE/NEGLECT 5024-007 DJO - ABUSE/NEGLECT 5024-001 DOMESTIC RELATIONS OFFICER 5028-001 DOMESTIC RELATIONS OFFICER 5020-001 SUPERVISOR, SUPPORT STAFF 5201-001 SECRETARY II 5204-003 STAFF SECRETARY II 5204-004 STAFF SECRETARY II 5204-005 STAFF SECRETARY II	ADMI LATI ATION ER ER ER PRDINA R R R	1,282,674	1,283,349	1,360,856	70,867.68 43,853.32 49,159.74 88,919.11 54,600.52 43,853.32 51,864.01 50,540.51 42,579.66 43,351.75 36,518.81 36,518.81 38,736.73 36,518.81 36,518.81 36,518.81 36,518.81 36,518.81 36,518.81 37,616.79 36,518.81 39,439.44 40,625.26 44,316.09 28,503.56 24,858.27 24,858.27 24,858.27	1,394,255.47
5204-009 STAFF SECRETARY II 5207-001 RECEPTIONIST 5305-002 GCYA LEAD FAMILY & COMMUNI		10.179	0.690	10 114	24,858.27 20,680.40 24,134.24	10 178 00
101-22-106-51111 Salary - Part-Time, Juvenile Court <u>Line Item Detail</u> increase in part time Juvenile Court salary	7,791	10,178	9,680	10,144	34.16	10,178.00 —
Position Budgets 5029-501 FILE CLERK/DATA ENTRY SPECI	ALI				10,143.84	:
101-22-106-51201 FICA - Juvenile Court	87,694	95,893	95,231	104,881		107,439.16
101-22-106-51211 LAGERS - Juvenile Court	84,976	82,092	81,120	67,233		68,938.53
101-22-106-51221 Group Insurance - Juvenile Court	182,188	227,056	206,658	234,094		234,093.90
Total Salary and Benefits	1,547,646	1,697,893	1,676,038	1,777,208		1,814,905.06
101-22-106-52225 911 Boonville Dedicated Fax Line	960	0	349	0		0.00
101-22-106-52257 Legal Counsel - Juvenile Court	1,064,474	1,400,000	990,000	1,400,000		1,400,000.00
101-22-106-52258 Court & Witness - Juvenile Court	4,428	5,000	3,104	5,000		5,000.00
101-22-106-52271 Medical Service - Juvenile Court	0	6,000	150	6,000		6,000.00
Total Contractual	1,069,862	1,411,000	993,603	1,411,000		1,411,000.00
101-22-106-53301 Training & Meetings - Juvenile Court	5,367	7,500	7,500	7,500		7,500.00
Total Training and Meetings	5,367	7,500	7,500	7,500		7,500.00

Account Number	2014 Actuals	2015 Budget	2015 Year End Est.	2016 Recommended	Detail	2016 Appropriated
101-22-106-55501 Office Supplies - Juvenile Court	15,322	26,000	15,700	26,000		26,000.00
101-22-106-55531 Books & Publications - Juvenile Court	0	2,000	30	2,000		2,000.00
Total Supplies	15,322	28,000	15,730	28,000		28,000.00
101-22-106-56611 Capital - Juvenile Court Total Capital and Equipment	4,955 <b>4,955</b>	0 0	0 0	0 0		0.00 <b>0.00</b>
101-22-106-57706 Probation Services - Juvenile Court	8,793	14,000	4,685	14,000		14,000.00
101-22-106-57707 Supervised Visitation - Juvenile	6,444	0	10,085	0		0.00
Total Other	15,237	14,000	14,770	14,000		14,000.00
Total Juvenile Court	2,658,390	3,158,393	2,707,641	3,237,708		3,275,405.06

# **Juvenile Detention**

### **Program Description**

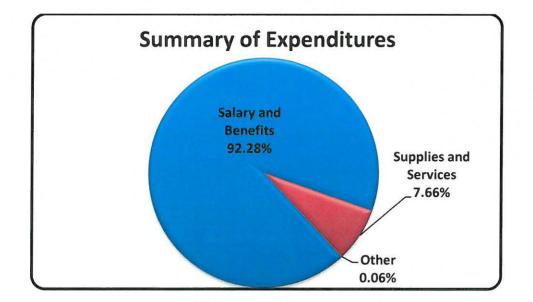
Juvenile Detention is used when it is necessary to hold a child until a court hearing can be held or other disposition made. Generally, a child is detained if the court believes the child is a serious and immediate danger to himself or others.

### **Budget Highlights**

• 1.83% of General Fund Budget

### **Summary of Expenditures**

	2014 Actuals	2015 Estimate	2016 Budget
Salary and Benefits	\$ 582,607	\$ 654,372	\$ 711,948
Supplies and Services:			
Contractual	22,989	16,754	27,000
Training and Meetings Maintenance Supplies	2,805 20 16,558	2,800 - 17,695	3,000 - 29,100
Total Supplies and Services:	42,372	37,249	59,100
Capital and Equipment Other Grants	- 157 -	- 1,415 -	- 500 -
TOTAL	\$ 625,136	\$ 693,036	\$ 771,548

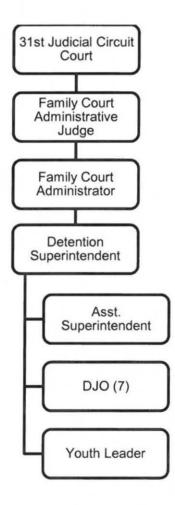


# **Juvenile Detention**

### Personnel Data

	2014 Budget	2015 Budget	2016 Budget
Superintendent, Juvenile Detention	1	1	1
Assistant Superintendent, Juvenile Detention	1	1	1
Deputy Juvenile Officer	7	7	7
Youth Leader - PT	5	5	5
Youth Leader	5	5	5
Total	19	19	19

## **Organization Chart**



Account Number	2014 Actuals	2015 Budget	2015 Year End Est.	2016 Recommended	Detail	2016 Appropriated
101-22-107-51102 Salary - Juvenile Detention	411,264	459,888	466,579	494,326		507,945.03
Position Budgets5100-001JUV DETENTION SUPERINTENE5101-001ASST JUVENILE DETENTION SU5104-001DEPUTY JUVENILE OFFICER, D5104-002DEPUTY JUVENILE OFFICER, D5104-005DEPUTY JUVENILE OFFICER, D5104-006DEPUTY JUVENILE OFFICER, D5104-007DEPUTY JUVENILE OFFICER, D5104-008DEPUTY JUVENILE OFFICER, D5104-009DEPUTY JUVENILE OFFICER, D5108-001YOUTH LEADER, DETENTION5108-002YOUTH LEADER, DETENTION5108-004YOUTH LEADER, DETENTION5108-005YOUTH LEADER, DETENTION	JPT. ETEN ETEN ETEN ETEN ETEN ETEN				65,338.59 40,625.26 44,448.62 37,616.79 36,518.81 36,518.81 37,616.79 37,616.79 26,856.59 26,074.36 27,669.10 27,669.10	
101-22-107-51111 Salary - Part-Time, Juvenile Detentior Position Budgets	43,038	47,508	41,256	48,751		48,750.95
5108-501 YOUTH LEADER, DETENTION, P 5108-502 YOUTH LEADER, DETENTION, P 5108-503 YOUTH LEADER, DETENTION, P 5108-504 YOUTH LEADER, DETENTION, P 5108-505 YOUTH LEADER, DETENTION, P	T T T				10,031.06 8,626.71 10,031.06 10,031.06 10,031.06	
101-22-107-51201 FICA - Juvenile Detention	34,010	37,995	37,956	41,573		42,642.34
101-22-107-51211 LAGERS - Juvenile Detention	26,941	29,433	26,269	25,655		26,368.26
101-22-107-51221 Group Insurance - Juvenile Detention	67,354	96,450	82,312	86,241		86,241.42
Total Salary and Benefits	582,607	671,274	654,372	696,546		711,948.01
101-22-107-52249 Education & Life Skills - Juvenile Det	1,143	0	894	0		0.00
101-22-107-52271 Medical Service - Juvenile Detention	21,846	27,000	15,860	27,000		27,000.00
Total Contractual	22,989	27,000	16,754	27,000		27,000.00
101-22-107-53301 Training & Meetings-Juvenille Detenti-	2,805	3,000	2,800	3,000		3,000.00
Total Training and Meetings	2,805	3,000	2,800	3,000		3,000.00
101-22-107-54401 Equipment Rep/Maint - Juvenile Dete	20	0	0	0		0.00
Total Maintenance	20	0	0	0		0.00
101-22-107-55531 Publications - Juvenile Detention	0	100	0	100		100.00
101-22-107-55561 Food & Kitchen Supplies - Juvenile D	15,254	25,000	16,895	25,000		25,000.00
101-22-107-55571 Clothing - Juvenile Detention	642	1,500	240	1,500		1,500.00
101-22-107-55572 Linen - Juvenile Detention	0	500	0	500		500.00
101-22-107-55582 Other Household Supplies - Juvenile	347	1,500	50	1,500		1,500.00
101-22-107-55587 Personal Supplies - Juvenile Detentio	315	500	510	500		500.00
Total Supplies	16,558	29,100	17,695	29,100		29,100.00

Account Number	2014 Actuals	2015 Budget	2015 Year End Est.	2016 Recommended	Detail	2016 Appropriated
101-22-107-57799 Miscellaneous - Juvenile Detention	157	500	1,415	500		500.00
Total Other	157	500	1,415	500		500.00
Total Juvenile Detention	625,136	730,874	693,036	756,146		771,548.01

# **Juvenile Grants**

### **Program Description**

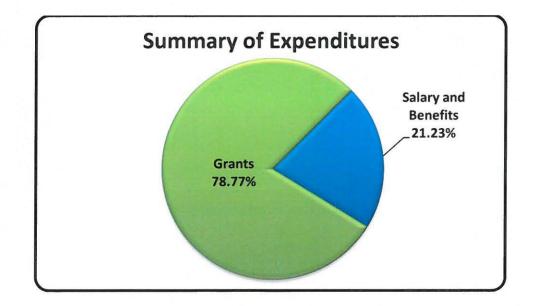
The purpose of the Juvenile Services – Division of Youth Services (DYS) grant funding is to provide local community based services to adjudicated juveniles who have been on probation. The second goal is to divert these juveniles from further penetration into the juvenile justice system.

### **Budget Highlights**

• .97% of General Fund Budget

### **Summary of Expenditures**

	2014 Actual	s E	2015 Estimate	- 11 - 11 - 11 - 11 - 11 - 11 - 11 - 1	2016 Budget
Salary and Benefits	\$ <mark>6</mark> 2,1	90 \$	66,324	\$	87,104
Supplies and Services:					
Contractual	1,8	50	18,792		=
Training and Meetings		-	-		-
Maintenance		-	-		
Supplies		-	9 <del>.</del>		- 1
Total Supplies and Services:	1,8	50	18,792		
Capital and Equipment		-	-		
Other		100 ( ) 100 ( )	Ξ.		Ξ.
Grants	327,1	22	316,175		323,143
TOTAL	\$ 391,1	62 \$	401,291	\$	410,246

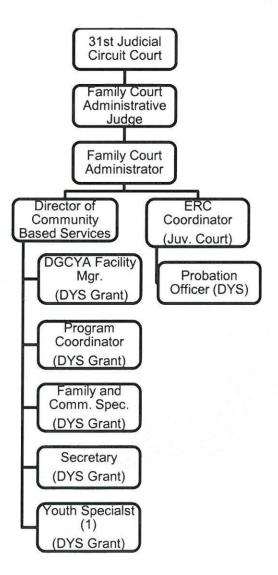


# **Juvenile Grants**

## Personnel Data

	2014 Budget	2015 Budget	2016 Budget
DYS Probation Officer	1	1	1
Group Home Facility Manager	1	1	1
Program Coordinator	1	1	0
Group Home Youth Specialist	4	4	1
Group Home Secretary	1	1	1
Family and Community Specialist	1	1	5
JAIBG Grant	0	0	0
Total	11	9	9

### **Organization Chart**



Account Number	2014 Actuals	2015 Budget	2015 Year End Est.	2016 Recommended	Detail	2016 Appropriated
101-22-108-51201 FICA - Juvenile Grants	15,905	17,528	16,559	21,307		18,714.00
101-22-108-51211 LAGERS - Juvenile Grants	10,458	11,926	8,295	9,150		7,421.19
101-22-108-51221 Group Insurance - Juvenile Grants	35,827	54,420	41,469	60,969		60,968.66
Total Salary and Benefits	62,190	83,874	66,324	91,426		87,103.85
101-22-108-52413 Enhanced Alternatives to Detention	1,850	18,792	18,792	0		0.00
Total Contractual	1,850	18,792	18,792	0		0.00
101-22-108-58102 Salary - Juvenile Grants <u>Position Budgets</u> 5301-001 GCYA FACILITIES MANAGER	165,305	186,347	174,557	211,622	35,305.92	211,622.32
<ul> <li>5303-002 YOUTH SPECIALIST</li> <li>5304-001 GCYA SECRETARY</li> <li>5305-001 LEAD FAMILY &amp; COMMUNITY SPI</li> <li>5307-001 FAMILY &amp; COMMUNITY SPECIALI</li> <li>5307-002 FAMILY &amp; COMMUNITY SPECIALI</li> <li>5307-003 FAMILY &amp; COMMUNITY SPECIALI</li> <li>5307-003 FAMILY &amp; COMMUNITY SPECIALI</li> <li>5312-001 DYS PROBATION OFFICER</li> </ul>	EC IST IST				22,343.36 19,379.88 22,300.72 22,300.72 22,343.36 22,343.36 22,343.36 22,343.36 22,961.64	
101-22-108-58104 Salary - Part-Time, Juvenile Grants	43,741	43,514	42,950	66,902		33,005.22
Position Budgets 5303-501 YOUTH SPECIALIST, PT 5303-502 YOUTH SPECIALIST, PT 5303-503 YOUTH SPECIALIST, PT 5317-501 ERC YOUTH SPECIALIST 5317-502 ERC YOUTH SPECIALIST					4,460.14 5,798.24 446.12 11,150.36 11,150.36	
101-22-108-58201 Contractual - Juvenile Grants	37,307	24,000	24,000	24,000		24,000.00
101-22-108-58203 Incentives - Juvenile Grants	0	0	3,000	0		0.00
101-22-108-58206 Contractual - GIFTS	26,418	27,517	26,375	27,517		27,517.00
101-22-108-58225 Telephone - Youth Academy	831	1,000	908	1,000		1,000.00
101-22-108-58301 Training & Meetings - Youth Academy	849	0	0	0		0.00
101-22-108-58302 Training & Meetings - GIFTS	1,295	481	580	481		481.00
101-22-108-58304 Training & Meetings - JDAI	474	400	1,545	0		0.00
101-22-108-58309 Travel & Meetings - Juvenile Grants	2,596	5,950	4,058	5,950		5,950.00
101-22-108-58311 Vehicle Operations - Youth Academy	2,897	2,401	1,247	2,401		2,401.00
101-22-108-58407 Building Repair & Maint Youth Acad	394	50	315	50		50.00
101-22-108-58501 Other Supplies - Youth Academy	8,690	350	2,160	350		350.00
101-22-108-58504 Book & Publications - Youth Academy	0	50	0	50		50.00
101-22-108-58509 Supplies - Juvenile Grants	13,652	1,300	2,340	1,300		1,300.00
101-22-108-58525 Computer Supplies - Youth Academy	763	0	3,065	0		0.00
101-22-108-58527 Food - Youth Academy	2,956	12,364	4,195	12,364		12,364.00
101-22-108-58531 Janitor/Personal Products-Youth Acad	300	50	15	50		50.00
101-22-108-58582 Supplies - GIFTS	4,378	2,002	3,045	2,002		2,002.00

Account Number	2014 Actuals	2015 Budget )	2015 /ear End Est.	2016 Recommended	Detail	2016 Appropriated
101-22-108-58585 Supplies - ERC	6,954	0	8,390	0		0.00
101-22-108-58621 Equipment - Juvenile Grants	5,815	1,000	0	1,000		1,000.00
101-22-108-58799 Miscellaneous - Youth Academy	1,506	0	13,430	0		0.00
Total Grants	327,122	308,776	316,175	357,039		323,142.54
Total Juvenile Grants	391,163	411,442	401,291	448,465		410,246.39

# **Prosecuting Attorney**

### **Program Description**

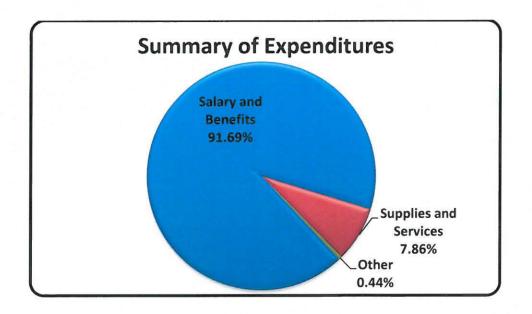
The Prosecuting Attorney is responsible for prosecuting all state criminal violations that occur in Greene County, including state tax child enforcement.

## **Budget Highlights**

- 6.60% of General Fund Budget
- Added additional First APA

### Summary of Expenditures

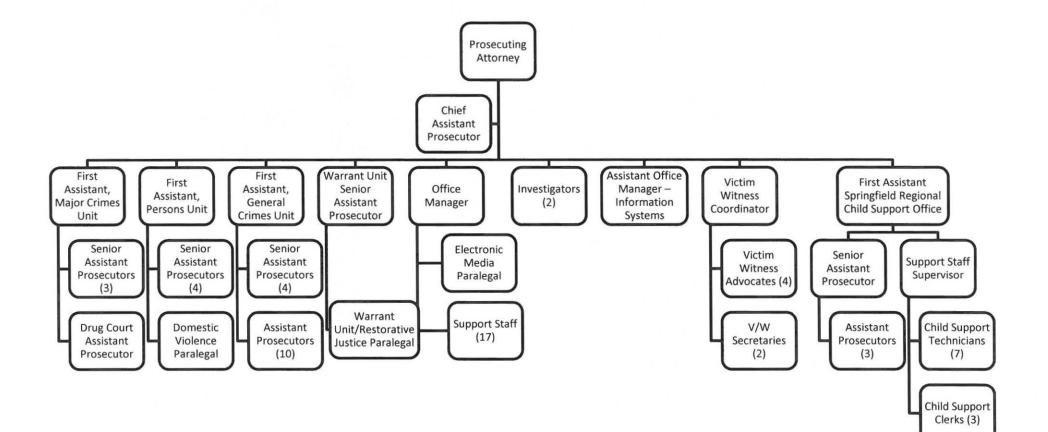
	2014 Actuals	2015 Estimate	2016 Budget
Salary and Benefits	\$ 1,845,144	\$ 2,264,653	\$ 2,552,598
Supplies and Services:			
Contractual	30,033	38,230	56,830
Training and Meetings	6,700	7,395	9,363
Maintenance	-	-	-
Supplies	44,365	47,756	152,747
Total Supplies and Services:	81,098	93,381	218,940
Capital and Equipment			-
Other	-	100	12,260
Grants	-	-	-
TOTAL	\$ 1,926,242	\$ 2,358,134	\$ 2,783,798



# Personnel Data

	2014	2015	2016
	Budget	Budget	Budget
Prosecuting Attorney	1	1	1
Chief Assistant Prosecuting Attorney	1	1	1
First Assistant Prosecuting Attorney	3	3	4
Senior Assistant Prosecuting Attorney	7	9	9
Assistant Prosecuting Attorney	2	2	4
Office Manager	1	1	1
Major Crimes Investigator	2	2	2
Assistant Office Manager, Information Systems	1	1	1
Victim and Community Services Coordinator	1	1	1
Director of Restorative Justice	1	1	1
Paralegal	1	1	1
Victim Witness Advocate	1	2	2
Secretary, Assistant Office Manager	1	1	1
Secretary	10	13	16
Total	33	39	45

#### **Organization Chart**



Account Number	2014 Actuals	2015 Budget	2015 Year End Est.	2016 Recommended	Detail	2016 Appropriated
101-23-181-51101 Salary - Prosecutor	125,287	133,716	134,180	138,429		135,059.00
Position Budgets 7000-001 PROSECUTING ATTORNEY					135,059.00	
101-23-181-51102 Salary - Reg.Staff, Prosecuting Attorn	1,328,589	1,687,332	1,675,067	1,856,077		1,977,951.40
Position Budgets 7002-001 OFFICE MANAGER					50,265.52	
7003-001 VICTIM & COMMUNITY SERVICE	0.02				46,797.40	
7009-001 VICTIM WITNESS ADVOCATE	.5 00				33,445.28	
7009-002 VICTIM WITNESS ADVOCATE					28,121.08	
7010-001 SECRETARY I					23,035.62	
7010-003 SECRETARY I					23,035.62	
7010-004 SECRETARY I					22,364.68	
7010-005 SECRETARY I					23,035.62	
7010-007 SECRETARY I					23,035.62	
7010-008 SECRETARY					23,035.62	
7010-009 SECRETARY I					22,364.68	
7011-001 SENIOR APA					64,473.39	
7011-002 SENIOR APA					59,686.19	
7011-003 SENIOR APA					59,686.19	
7011-004 SENIOR APA					67,591.65	
7011-005 SENIOR APA					69,611.93	
7011-006 SENIOR APA					64,473.39	
7011-007 SENIOR APA					67,591.65	
7011-008 SENIOR APA					67,591.65	
7011-009 SENIOR APA					65,622.96	
7012-001 SECRETARY, ASST OFFICE MAN	AGER				28,503.56	
7017-001 CHIEF APA	U.OLIV				103,272.72	
7018-001 FIRST APA					78,856.92	
7018-002 FIRST APA					78,856.92	
7018-003 FIRST APA					81,228.56	
7018-004 FIRST APA					76,560.12	
7024-004 APA					51,165.87	
7024-005 APA					51,165.87	
7024-007 APA					49,675.60	
7024-008 APA					49,675.60	
7028-001 DIRECTOR OF RESTORATIVE JU	ISTIC				37,171.16	
7031-001 MAJOR CRIMES INVESTIGATOR					49,159.74	
7031-002 MAJOR CRIMES INVESTIGATOR					43,853.32	
7034-002 SECRETARY II					24,858.27	
7034-003 SECRETARY II					24,858.27	
7034-004 SECRETARY II					24,858.27	
7034-006 SECRETARY II					25,604.89	
7034-007 SECRETARY II					25,604.89	
7034-008 SECRETARY II					22,364.68	
7034-009 SECRETARY II					24,858.27	
7034-010 SECRETARY II					24,858.27	
7034-012 SECRETARY II					24,134.24	
7036-001 PARALEGAL					31,314.39	
7037-001 ASST. OFFICE MANAGER - INFO	RMA				40,625.26	
101-23-181-51109 Vacancy Adjustment-Prosecuting Attorn 	еу					-133,689.74
Vacancy Rate of 6%					-133,689.74	
101-23-181-51201 FICA -Prosecuting Attorney	107,129	134,839	138,407	152,580		161,645.30
101-23-181-51211 LAGERS -Prosecuting Attorney	105,462	110,262	101,370	98,321		102,419.78

Total Salary and Benefits	1,845,144	2,312,306	2,264,653	2,548,930	2,552,598.22
101-23-181-51301 Worker's Compensation - Pro	secutor 2,196	2,902	2,920	3,425	3,628.23
101-23-181-51221 Group Insurance - Prosecutin	g Attorn 176,481	243,255	212,709	300,098	305,584.25
101-23-181-51211 LAGERS -Prosecuting Attorn	ey 105,462	110,262	101,370	98,321	102,419.78

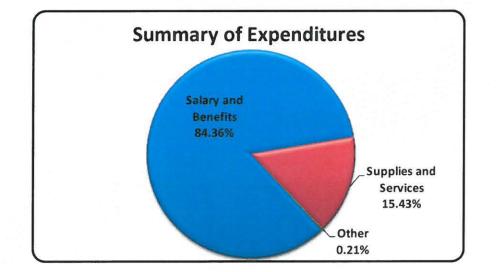
Account Number	2014 Actuals	2015 Budget	2015 Year End Est.	2016 Recommended	Detail	2016 Appropriated
101-23-181-52201 Contract Labor - Prosecuting Attorney	0	0	4,103	0		5,000.00
Line Item Detail Prevent secretarial back logs and burn out of	covering staff				5,000.00	
101-23-181-52227 MULES TermDed.Line - Prosecuting Line Item Detail	4,353	3,744	4,220	6,180		6,180.00
1/2 of County's total bill split with GCSO for d	edicated line (\$	6,180). Note	if we can get G	CSO and GCPA	3,060.00	
101-23-181-52257 Legal Counsel - Prosecuting Attorney Line Item Detail	4,426	4,500	0	4,500	1 500 00	4,500.00
Historical budget amount					4,500.00	
101-23-181-52258 Victim Witness - Prosecuting Attorney	0	150	245	150		150.00
101-23-181-52259 Depositions & Trans Prosecuting Al	21,254	41,000	29,662	41,000		41,000.00
Total Contractual	30,033	49,394	38,230	51,830		56,830.00
101-23-181-53306 Prof.Organization Dues-Prosecuting /	6,700	7,830	7,395	7,140		9,363.00
15 times \$410 mandatory Missouri Bar Dues 3 times \$280 mandatory Missouir Bar Dues AGACL Dues Elected Prosecutors Mandatory MAPA Dues Mandatory MAPA dues for 18 APAs and 2 inv	restigators				6,150.00 840.00 150.00 1,223.00 1,000.00	
Total Training and Meetings	6,700	7,830	7,395	7,140		9,363.00
101-23-181-55258 Expert Witness - Prosecuting Attorney <u>Line Item Detail</u>	500	110,000	5,011	110,000		110,000.00
historical budgeted amount Death Penalty case moved to October 2016					10,000.00 100,000.00	
101-23-181-55501 Office Supplies - Prosecuting Attorney	15,953	15,000	15,000	15,000		15,000.00
101-23-181-55531 Books & Publications - Prosecuting A Line Item Detail	27,913	27,745	27,745	24,742		27,747.00
Electronic research fees (34 attorneys) 2016 Missouri Criminal Code Handbook 2016 Missouri Supreme Court Rules Missouri Approved Jury Instructions Missouri Approved Criminal Charges Other specialized materials					20,437.00 3,600.00 2,160.00 250.00 250.00 1,050.00	
Total Supplies	44,365	152,745	47,756	149,742		152,747.00
101-23-181-57711 Case V/W Expense - Prosecuting Atto Line Item Detail	0	13,664	50	2,660		2,660.00
one victim family hotel room for change of ven 5 days food per diem for 4 victim family memb Victim Advocate hotel room during change of Victim Advocate per diem during change of ve Victim Advocate Mileage for change of venue	ers during cha venue jury sele nue jury select	nge of venue ction in death ion in death p	jury selection w penalty case enalty case	eek in death pe	500.00 1,200.00 500.00 300.00 160.00	
101-23-181-57712 Case Preparation - Prosecuting Attorr Line Item Detail	0	20,040	50	9,600		9,600.00
Recent historical amount budgeted Hotel rooms for attorneys and investigator during Per diem for attorneys and investigator during Exhibit copying and preparation for death pena	change of venu				1,000.00 2,400.00 1,200.00 5,000.00	
Total Other	0	33,704	100	12,260		12,260.00
Total Prosecuting Attorney	1,926,242	2,555,979	2,358,134	2,769,902		2,783,798.22

A State Title IV-D grant provides funding for the child support enforcement division. The primary purpose is to establish and enforce obligations owed to the State pursuant to assignment of support, using civil or criminal proceedings as deemed necessary by the Prosecuting Attorney. If the amount of obligation has not been determined because a court order does not exist covering assigned rights, the Prosecuting Attorney shall obtain a court order for support using appropriate civil proceedings. This department also establishes and enforces support obligations for persons who are not recipients of public assistance, but who have made application for support enforcement services pursuant to Section 454.425, RSMo.

## **Budget Highlights**

- 2.27% of the General Fund Budget
- 100% Grant Funded

		2013 Actuals		2014 Estimate		2015 Budget	
Salary and Benefits	\$	716,835	\$	717,216	\$	800,664	
Supplies and Services:							
Contractual		107,818		107,870		109,150	
Training and Meetings		10,826		15,600		15,000	
Maintenance		3,499		5,354		6,299	
Supplies		37,082		47,046		15,976	
Total Supplies and Services:		159,225		175,870		146,425	
Capital and Equipment		-		-		-	
Other		2,083		2,000		2,000	
Grants		-		-			
TOTAL	\$	878,143	\$	895,086	\$	949,089	



# Personnel Data

	2014 Budget	2015 Budget	2016 Budget
Chief Assistant Prosecuting Attorney	1	1	1
Senior APA	1	1	0
Assistant Prosecuting Attorney	3	3	4
Supervisor, Child Support	1	1	1
Investigator	0	0	0
Child Support Technician	7	7	7
Clerk, Child Support	3	3	3
Total	16	16	16

# **Organization Chart**

(See Prosecuting Attorney)

Account Number	2014 Actuals	2015 Budget	2015 Year End Est.	2016 Recommended	Detail	2016 Appropriated
101-23-183-51102 Salary - Title IV-D Position Budgets 7201-001 CAPA, CHILD SUPPORT 7202-001 SUPERVISOR, CHILD SUPPORT 7203-002 CHILD SUPPORT TECHNICIAN 7203-003 CHILD SUPPORT TECHNICIAN 7203-004 CHILD SUPPORT TECHNICIAN 7203-005 CHILD SUPPORT TECHNICIAN 7203-006 CHILD SUPPORT TECHNICIAN 7203-007 CHILD SUPPORT TECHNICIAN 7203-008 CHILD SUPPORT TECHNICIAN 7209-001 CLERK, CHILD SUPPORT 7209-002 CLERK, CHILD SUPPORT 7209-003 CLERK, CHILD SUPPORT 7212-001 APA, CHILD SUPPORT (LEVEL II 7212-003 APA, CHILD SUPPORT (LEVEL II 7213-001 APA, CHILD SUPPORT	)	580,963	590,993	628,109	93,042.83 40,625.26 26,856.59 30,179.65 29,359.99 26,856.59 34,452.05 26,856.59 26,856.59 22,364.68 22,364.68 23,035.62 60,249.72 55,250.35 55,250.35 48,225.84	621,827.39
101-23-183-51111 Salary - Part-Time Title IV-D	17,433	21,810	8,333	0		0.00
101-23-183-51201 FICA - Title IV-D	41,658	47,650	45,438	48,050		47,569.80
101-23-183-51211 LAGERS - Title IV-D	40,043	37,427	32,957	31,849		30,288.96
101-23-183-51221 Group Insurance - Title IV-D	90,223	111,719	89,572	110,386		108,537.39
101-23-183-51301 Workmen's Comp Title IV-D	947	1,095	1,018	1,079		1,067.73
Total Salary and Benefits	725,762	800,664	768,311	819,473		809,291.27
101-23-183-52201 Contract Services - Title IV-D 101-23-183-52212 Building Liability Insurance-Title IV-D	6,019 138	0 140	544	0 140		0.00
Line Item Detail Building Liability Insurance as required by Cox	lease for offic	e space	L Prevenie P		140.00	
101-23-183-52225 Telephone - Title IV-D Line Item Detail	18,764	18,000	18,627	16,780		16,780.00
CU SpringNet Fiber (internet) \$1200/mon fax, phone & long-distance					14,400.00 2,380.00	
101-23-183-52259 Legal Depositions - Title IV-D	144	0	0	0		0.00
101-23-183-52265 Rent - Title IV-D	90,259	91,010	91,010	93,564		91,496.40
Line Item Detail 1 at 7,589.06 & 11 at 7,627.94					91,496.40	_
Total Contractual	115,323	109,150	110,319	110,484		108,416.40
101-23-183-53301 Training & Meetings - Title IV-D Line Item Detail	16,280	15,000	15,000	11,450		11,700.00
mileage reimbursement for Christian and Tane MCSEA conference (CLE) MOPS/MAPA meetings approved misc meetings (e.g., PA Advisory Co MACSS training for new employees ERICSA meetings & conference MAPA dues for 5 APAs	ommittee meeti	ings)		11 450	3,000.00 3,500.00 200.00 500.00 3,750.00 250.00	11 700 00
Total Training and Meetings	16,280	15,000	15,000	11,450		11,700.00

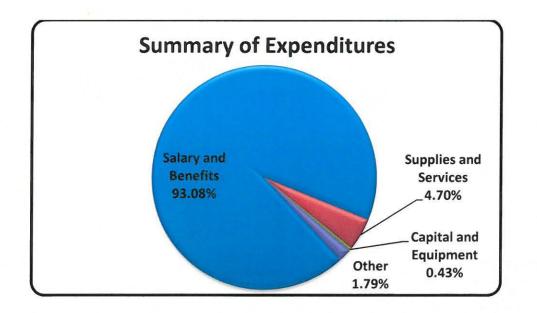
Account Number	2014 Actuals	2015 Budget	2015 Year End Est.	2016 Recommended	Detail	2016 Appropriated
101-23-183-54401 Equip.repair/Maint Title IV-D Line Item Detail	1,979	1,140	2,148	1,000		1,000.00
bizhub maintenance fees license registration for red prius car washes for Prius			Sinsi - C		948.00 25.00 27.00	
101-23-183-54402 Computer Maintenance _ Title IV-D Line Item Detail	983	1,000	2,468	1,000		1,000.00
2016 IS line for computer supplies and repair	•				1,000.00	
101-23-183-54403 Equipment Lease - Title IV-D Line Item Detail	3,005	4,159	2,962	2,319		2,319.00
2016 lease payments for bizhub machines (bi	zhub 1 lease e	xpires 4-1-16	with a \$1 buyou	ut; maintenace :	2,319.00	
Total Maintenance	5,968	6,299	7,578	4,319		4,319.00
101-23-183-55501 Office Expense - Title IV-D Line Item Detail	22,520	4,222	37,841	4,224		9,121.83
equipment, supplies and materials; translation approved depreciation expense depreciation expense is a reduction to the gra					4,224.23 4,910.77 -4,910.77	
101-23-183-55521 Postage - Title IV-D	5,476	5,200	5,150	5,200		5,200.00
101-23-183-55531 Books & Publications - Title IV-D Line Item Detail	7,642	6,554	5,150	6,605		7,005.40
5 APA MO Bar dues (5@\$410.00 /yr) \$250.45/mon for 5 APA pro-rated shares of W West Group books (rules and family law pamp MAPA dues for 5 APAs Notary Fees			)		2,050.00 3,005.40 1,400.00 400.00 150.00	
Total Supplies	35,638	15,976	48,141	16,029		21,327.23
101-23-183-57715 Sheriff Fees - Title IV-D	1,682	2,000	2,128	2,000		2,000.00
2016					2,000.00	
Total Other	1,682	2,000	2,128	2,000		2,000.00
Total Pros. Atty Title IV-D	900,654	949,089	951,477	963,755		957,053.90

The Sheriff's current program provides law enforcement for Greene County, utilizing a Division and District concept to provide the staff proficiency to cover a jurisdiction of approximately 670 square miles.

# **Budget Highlights**

- 12.19% of General Fund Budget
- L.E.A. Administrative Software for Professional Standards
- Replacement Garrett Magnascanner walk
   through metal detector

	2014 Actuals	2015 Estimate	2016 Budget
Salary and Benefits	\$ 4,240,817	\$ 4,633,394	\$ 4,784,307
Supplies and Services:			
Contractual	22,965	33,280	114,237
Training and Meetings	22,137	22,000	62,500
Maintenance	19,253	19,000	40,792
Supplies	25,938	24,000	24,000
Total Supplies and Services:	90,293	98,280	241,529
Capital and Equipment	-	61,243	22,136
Other	38,373	39,425	92,100
Grants	-		2972 (=
TOTAL	\$ 4,369,483	\$ 4,832,342	\$ 5,140,072

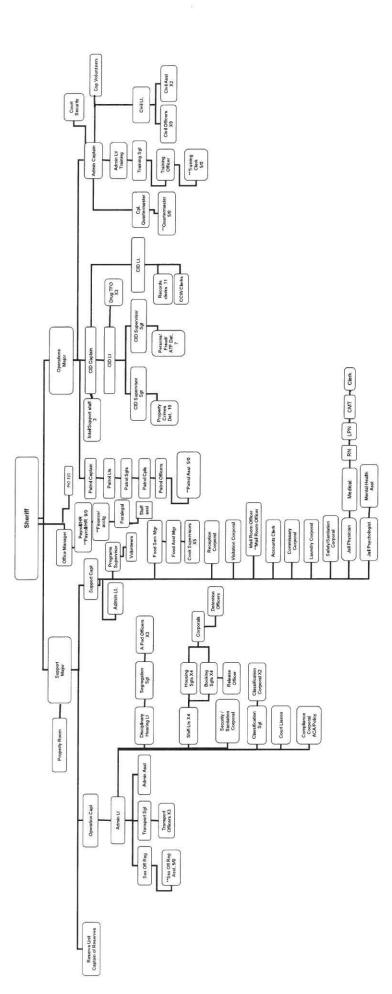


# Sheriff

# Personnel Data

	2014 Budget	2015 Budget	2016 Budget
Sheriff	1	1	1
Chief Legal Counsel	1	0	0
Major	1	1	1
Captain	3	3	3
Lieutenant	7	7	7
Sergeant	15	10	10
Corporal	8	13	16
Deputy	36	37	36
Personnel Services Coordinator	1	1	1
Evidence Custodian	1	1	1
Clerk	13	13	12
Total	87	87	88





Account Number	2014 Actuals	2015 Budget	2015 Year End Est.	2016 Recommended	Detail	2016 Appropriated
101-31-201-51101 Salary - Sheriff	80,127	84,721	84,721	87,114		87,132.00
Position Budgets 6500-001 SHERIFF					87,132.00	
101-31-201-51102 Salary - Reg.Employees, Sheriff	2,771,098	2,907,155	3,063,346	3,117,298		3,224,623.10
Position Budgets 6504-001 CAPTAIN					59,686.19	
6504-002 CAPTAIN					59,686.19	
6504-003 CAPTAIN					59,686.19	
6506-001 LIEUTENANT					47,366.86 47,366.86	
6506-002 LIEUTENANT 6506-003 LIEUTENANT					50,265.52	
6506-004 LIEUTENANT					48,794.23	
6506-005 LIEUTENANT					48,794.23	
6506-006 LIEUTENANT					47,366.86	
6506-007 LIEUTENANT					47,366.86	
6512-005 SERGEANT					43,853.32 36,518.81	
6512-005 SERGEANT 6512-006 SERGEANT					43,853.32	
6512-000 SERGEANT					43,853.32	
6512-008 SERGEANT					43,853.32	
6512-011 SERGEANT					47,844.72	
6512-013 SERGEANT					43,853.32	
6512-017 SERGEANT					43,853.32	
6512-018 SERGEANT					43,853.32 42,579.66	
6512-019 SERGEANT 6513-002 CID CORPORAL					37,616.79	
6513-002 CID CORPORAL					37,616.79	
6513-004 CID CORPORAL					37,616.79	
6513-009 CID CORPORAL					37,616.79	
6513-010 CID CORPORAL					42,447.91	
6513-011 CID CORPORAL					36,518.81 42,447.91	
6513-025 CID CORPORAL					42,447.91	
6513-026 CID CORPORAL 6525-001 CORPORAL					36,518.81	
6525-002 CORPORAL					36,518.81	
6525-003 CORPORAL					36,518.81	
6525-005 CORPORAL					36,518.81	
6525-006 CORPORAL					36,518.81 41,028.55	
6525-008 CORPORAL 6525-009 CORPORAL					39,900.59	
6525-011 CORPORAL					34,849.89	
6527-003 DEPUTY					34,849.89	
6527-007 DEPUTY					33,839.74	
6527-008 DEPUTY					33,839.74	
6527-009 DEPUTY					33,839.74 40,173.79	
6527-010 DEPUTY 6527-011 DEPUTY					33,839.74	
6527-012 DEPUTY					33,839.74	
6527-013 DEPUTY					33,839.74	
6527-014 DEPUTY					33,839.74	
6527-015 DEPUTY					33,839.74 32,854.12	
6527-016 DEPUTY					32,854.12	
6527-017 DEPUTY 6527-018 DEPUTY					34,849.89	
6527-019 DEPUTY					34,849.89	
6527-020 DEPUTY					33,839.74	
6527-021 DEPUTY					33,839.74	
6527-022 DEPUTY					32,854.12	
6527-023 DEPUTY					33,839.74 33,839.74	
6527-024 DEPUTY 6527-025 DEPUTY					16,919.87	
6527-026 DEPUTY					17,424.94	
6527-027 DEPUTY					33,839.74	
6527-028 DEPUTY					34,849.89	
6527-029 DEPUTY					35,903.95	
6527-030 DEPUTY 6527-031 DEPUTY					32,854.12 33,839.74	
6527-031 DEPUTY					43,376.78	
6527-032 DEPUTY					42,283.06	

		2014	2015	2015	2016		2016
Account Number		Actuals	Budget	Year End Est.	Recommended	Detail	Appropriated
6527-035	DEPUTY					40,173.79	
6527-036	DEPUTY					33,839.74	
6527-037	DEPUTY					35,903.95	
6527-038	DEPUTY					41,211.22	
6527-039	DEPUTY					34,849.89	
6527-040	DEPUTY					42,283.06	
6527-041	DEPUTY					33,839.74	
6527-063	DEPUTY					8,712.47	
6550-001	MAJOR OF OPERATIONS/CHIEF	DEP				73,850.13	
6551-001	RECORDS MANAGER					29,359.99	
6553-001	PERSONNEL SERVICES COORD	INATOR				30,402.32	
6557-002	CLERKI					23,716.37	
6557-003	CLERK I					23,716.37	
6557-006	CLERK I					23,716.37	
6557-007	CLERK I					22,364.68	
6557-008	CLERK I					22,364.68	
6557-010	CLERK I					23,716.37	
6557-012	CLERK I					23,716.37	
6557-013	CLERKI					23,716.37	
6557-015	CLERK I					23,025.60	
6557-017	CLERK I					23,716.37	
6557-018	CLERK I					23,716.37	
6559-001	CLERK II					28,711.22	
6565-001	EVIDENCE CUSTODIAN					29,359.99	

#### 101-31-201-51109 Vacancy Adjustment - Sheriff

-72,650.76

Line Item Detail						
Vacancy Rate of 2%					-72,650.76	
101-31-201-51111 Salary - Part-Time, Sheriff Position Budgets	13,192	14,253	13,991	14,482		14,481.61
6557-501 CLERK I 6598-501 DEPUTY RESERVE 6598-502 DEPUTY RESERVE 6598-503 DEPUTY RESERVE 6598-505 DEPUTY RESERVE 6598-507 DEPUTY RESERVE 6598-508 DEPUTY RESERVE 6598-509 DEPUTY RESERVE 6598-512 DEPUTY RESERVE					14,153.07 0.00 0.00 0.00 0.00 0.00 0.00 328.54 0.00	
101-31-201-51115 Grant Overtime - Sheriff	110,652	102,304	102,304	102,304		102,304.00
101-31-201-51117 Holiday Pay - Sheriff	52,341	58,350	58,350	58,350		58,350.00
101-31-201-51119 Salary - DSSSF	70,273	77,860	77,860	49,335		50,531.00
101-31-201-51201 FICA - Sheriff	227,884	244,167	246,505	252,625		279,781.26
101-31-201-51211 LAGERS - Sheriff	254,883	237,304	232,607	212,290		235,601.34
101-31-201-51221 Group Insurance - Sheriff	508,594	593,045	554,604	618,394		623,879.53
101-31-201-51301 Worker's Compensation - Sheriff	78,134	90,029	88,599	80,476		89,447.44
101-31-201-51502 Preemployment/Drug Screening-Shf	6,633	5,000	3,795	5,000		5,000.00
101-31-201-51503 Uniforms - Sheriff Line Item Detail	67,007	45,000	106,713	65,826		85,826.00
As budgeted for in 2015. Motorola Radio Earpiece for Proposed New St Increase due to increase in employee turnover		ases.			45,000.00 826.00 40,000.00	
Total Salary and Benefits	4,240,817	4,459,188	4,633,394	4,663,493		4,784,306.53

56,957.12

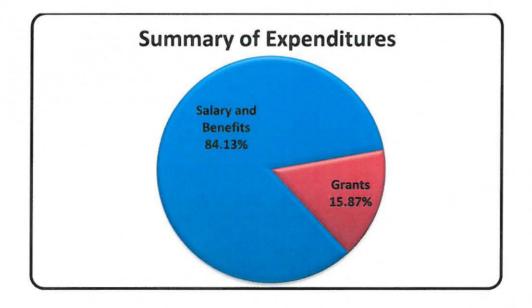
Αссοι	unt Number	2014 Actuals	2015 Budget	2015 Year End Est.	2016 Recommended	Detail	2016 Appropriated
101-3 <sup>-</sup>	1-201-52227 Connection Cost - MULES - Sheriff Line Item Detail	2,277	2,280	2,280	2,280		2,280.0
	As budgeted in 2015.					2,280.00	
101-31	1-201-52257 Legal Counsel - Sheriff Line Item Detail	20,688	20,000	31,000	55,000		55,000.00
	As budgeted in 2015. \$35,000 increase in the Legal Counsel budge	et due to numer	ous pending I	itigations.		20,000.00 35,000.00	
Fotal	Contractual	22,965	22,280	33,280	57,280		114,237.1
01-31	I-201-53302 Staff Training - Sheriff Line Item Detail	19,876	20,000	20,000	20,000		60,000.0
	Same as budgeted in 2015. Increase to cover expenses for Cellebrite Tra	ining for anothe	er Detective, A	Ammo, and train	ing for continuc	20,000.00 40,000.00	
01-31	-201-53311 Auto Expense - Sheriff 	2,261	2,000	2,000	2,500		2,500.00
	As budgeted in 2015. Due to increase in costs.					2,000.00 500.00	
Total	Training and Meetings	22,137	22,000	22,000	22,500		62,500.00
01-31	-201-54401 Equipment Repair/Maint Sheriff Line Item Detail	19,253	19,000	19,000	19,000		40,792.00
	As budgeted in 2015. To cover Watchguard Camera Maintenance A	Agreements for	2016.			19,000.00 21,792.00	
otal	Maintenance	19,253	19,000	19,000	19,000		40,792.00
01-31	-201-55501 Office Supplies - Sheriff Line Item Detail	25,938	24,000	24,000	24,000		24,000.00
	As budgeted in 2015.					24,000.00	
otal	Supplies	25,938	24,000	24,000	24,000		24,000.00
01-31	-201-56611 Capital - Sheriff Line Item Detail	0	63,168	61,243	0		22,136.00
	1 New, 1 Replacement - Garrett Magnascann New - L.E.A Administrative Software for Profe New - (11) Niche Licenses for new users.			Metal Detector (	PN1168414)	7,236.00 1,700.00 13,200.00	
otal	Capital and Equipment	0	63,168	61,243	0		22,136.00
01-31	-201-57711 Investigative Cost - Sheriff Line Item Detail	35,012	35,000	35,425	89,100		89,100.00
	As budgeted for in 2015. 50K for GenTec; 12 Months Renewal of Leads MISSOURI SHERIFFS ASSOCIATION - 2016				ervice Package	35,000.00 53,100.00 1,000.00	
)1-31·	-201-57712 Crime Prevention - Sheriff 	2,000	2,000	2,000	2,000	2,000.00	2,000.00
01-31-	-201-57713 Drug Enforcement - Sheriff	1,362	2,000	2,000	1,000	2,000.00	1,000.00
		38,373	39,000	39,425	92,100		92,100.00
otal	Chariff	4 260 492	4 649 696	4 020 040	4 070 070		E 4 40 074 05
otal	Sheriff	4,369,483	4,648,636	4,832,342	4,878,373		5,140,071.65

The High Intensity Drug Trafficking Areas (HIDTA) program was created by Congress with the Anti-Drug Abuse Act of 1988. HIDTA provides assistance to Federal, state and local law enforcement agencies in areas determined to be critical drug trafficking regions of the United States. The Greene County Sheriff's Office receives funding from the HIDTA program for the salary and benefits of one position within the Criminal Investigations Division.

#### **Budget Highlights**

- 0.18% of General Revenue Budget
- 100% Grant Funded

	 2014 Actuals	E	2015 stimate	E	2016 Budget
Salary and Benefits	\$ 71,703	\$	60,793	\$	64,524
Supplies and Services:					
Contractual	-		-		-
Training and Meetings	-		-		-
Maintenance	-		-		-
Supplies	-		-		-
Total Supplies and Services:	-		-		-
Capital and Equipment	-		-		-
Other	-		-		-
Grants	10,065		12,172		12,172
TOTAL	\$ 81,768	\$	72,965	\$	76,696



# Personnel Data

	2014 Budget	2015 Budget	2016 Budget
Sergeant	1	1	1
Total	1	1	1

# **Organization Chart**

(See Sheriff Department)

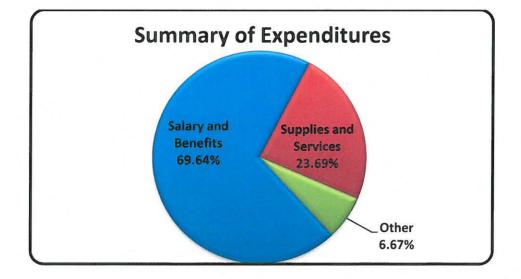
Account Number	2014 Actuals	2015 Budget	2015 Year End Est.	2016 Recommended	Detail	2016 Appropriated
101-31-202-51102 Salary - HIDTA Position Budgets	49,908	40,206	38,599	41,339		42,579.66
6512-015 SERGEANT					42,579.66	
101-31-202-51115 Salary - HIDTA Overtime	4,814	6,365	6,365	6,365		6,365.00
101-31-202-51119 Salary - DSSSF	1,151	616	616	0		0.00
101-31-202-51201 FICA - HIDTA	4,033	4,083	4,083	3,214		3,847.10
101-31-202-51211 LAGERS - HIDTA	4,294	3,096	3,096	2,852		3,423.56
101-31-202-51221 Group Insurance - HIDTA	5,915	6,994	6,613	6,914		6,913.58
101-31-202-51301 Worker's Compensation - HIDTA	1,587	1,814	1,421	1,162		1,394.70
Total Salary and Benefits	71,703	63,174	60,793	61,846		64,523.60
101-31-202-58226 Mobile Phone - HIDTA	646	672	672	672		672.00
101-31-202-58226 Mobile Phone - HIDTA	646	0/2	072	672		672.00
101-31-202-58311 Vehicle Lease - HIDTA	8,000	8,000	8,000	8,000		8,000.00
101-31-202-58323 Vehicle Fuel - HIDTA	1,282	3,000	3,000	3,000		3,000.00
101-31-202-58325 Vehicle Repair - HIDTA	136	500	500	500		500.00
Total Grants	10,065	12,172	12,172	12,172		12,172.00
Total Sheriff Special Proj	81,768	75,346	72,965	74,018		76,695.60

The Greene County Jail provides a safe place for incarceration of those individuals who have been charged with and are awaiting trial for criminal activity. The Jail also houses prisoners for Greene County municipalities, as well as prisoners with federal charges, charges from other states and charges from other counties in Missouri. Prisoners that are found guilty and are sentenced to the Missouri Department of Corrections are transferred to a state facilty as soon as possible after sentencing. Prisoners that are found guilty and sentenced to the Greene County Jail are given the opportunhity to improve themselves through internal work programs. The Jail also provides a Literacy Program, Alcoholics Anonymous Program, Mental Health Counseling Program, Religious Counseling, and Church Services three times on Sundays.

#### **Budget Highlights**

• 16.03% of General Fund Budget

2014 Actuals	2015 Estimate	2016 Budget
\$ 4,231,011	\$ 4,496,054	\$ 4,706,850
409,153	415,271	375,000
22,747	16,500	36,500
2,953	-	-
1,351,449	1,256,770	1,190,000
1,786,302	1,688,541	1,601,500
42,360	56,396	
550,416	410,106	450,500
-		
\$ 6,610,089	\$ 6,651,097	\$ 6,758,850
	Actuals \$ 4,231,011 409,153 22,747 2,953 1,351,449 1,786,302 42,360 550,416	Actuals         Estimate           \$ 4,231,011         \$ 4,496,054           409,153         415,271           22,747         16,500           2,953         -           1,351,449         1,256,770           1,786,302         1,688,541           42,360         56,396           550,416         410,106



# Personnel Data

BudgetBudgetBudgetBudgetDirector of Mental Health Services111Major1111Medical Director111Captain222Lieutenant666Director of Medical Services111Sergeant141414Registered Nurse111PRN-RN - PT011PRN-RN - PT444PRN-CM AIDE - PT111PRN-LPN - PT333Licensed Practical Nurse888Director of Food Service111Corporal3030030Correctional Officer III444Food Services Manager111Correctional Medication Aide333Accounts Payable Coordinator111Cork444Clerk333Total909292		2014	2015	2016
Major       1       1       1       1         Medical Director       1       1       1       1         Captain       2       2       2         Lieutenant       6       6       6         Director of Medical Services       1       1       1         Sergeant       14       14       14         Registered Nurse       1       1       1         Registered Nurse - PT       0       1       1         PRN-RN - PT       4       4       4         PRN-CM AIDE - PT       1       1       1         PRN-LPN - PT       3       3       3         Licensed Practical Nurse       8       8       8         Director of Food Service       1       1       1         Corporal       30       30       30       30         Correctional Officer III       4       4       4         Food Services Manager       1       1       1       1         Correctional Medication Aide       3       3       3       3         Accounts Payable Coordinator       1       1       1       1         Cook       4       4       <		Budget	Budget	Budget
Major       1       1       1       1         Medical Director       1       1       1       1         Captain       2       2       2         Lieutenant       6       6       6         Director of Medical Services       1       1       1         Sergeant       14       14       14         Registered Nurse       1       1       1         Registered Nurse - PT       0       1       1         PRN-RN - PT       4       4       4         PRN-CM AIDE - PT       1       1       1         PRN-LPN - PT       3       3       3         Licensed Practical Nurse       8       8       8         Director of Food Service       1       1       1         Corporal       30       30       30       30         Correctional Officer III       4       4       4         Food Services Manager       1       1       1       1         Correctional Medication Aide       3       3       3       3         Accounts Payable Coordinator       1       1       1       1         Cook       4       4       <				
Medical Director       1       1       1       1         Captain       2       2       2         Lieutenant       6       6       6         Director of Medical Services       1       1       1         Sergeant       14       14       14         Registered Nurse       1       1       1         Registered Nurse - PT       0       1       1         PRN-RN - PT       4       4       4         PRN-CM AIDE - PT       1       1       1         PRN-LPN - PT       3       3       3         Licensed Practical Nurse       8       8       8         Director of Food Service       1       1       1         Corporal       30       30       30       30         Correctional Officer III       4       4       4         Food Services Manager       1       1       1       1         Correctional Medication Aide       3       3       3       3         Accounts Payable Coordinator       1       1       1       1         Cook       4       4       4       4		1	1	1
Captain       2       2       2         Lieutenant       6       6       6         Director of Medical Services       1       1       1         Sergeant       14       14       14       14         Registered Nurse       1       1       1       1         Registered Nurse - PT       0       1       1       1         PRN-RN - PT       4       4       4         PRN-CM AIDE - PT       1       1       1       1         PRN-LPN - PT       3       3       3       3         Licensed Practical Nurse       8       8       8       8         Director of Food Service       1       1       1       1         Corporal       30       30       30       30       30         Correctional Officer III       4       4       4       4         Food Services Manager       1       1       1       1         Correctional Medication Aide       3       3       3       3         Accounts Payable Coordinator       1       1       1       1       1         Cook       4       4       4       4       4       4		1	1	1
Lieutenant         6         6         6           Director of Medical Services         1         1         1           Sergeant         14         14         14           Registered Nurse         1         1         1           Registered Nurse - PT         0         1         1           PRN-RN - PT         4         4         4           PRN-CM AIDE - PT         1         1         1           PRN-LPN - PT         3         3         3           Licensed Practical Nurse         8         8         8           Director of Food Service         1         1         1           Corporal         30         30         30           Correctional Officer III         4         4         4           Food Services Manager         1         1         1           Correctional Medication Aide         3         3         3           Accounts Payable Coordinator         1         1         1           Clerk         3         3         3		1	1	1
Director of Medical Services       1       1       1         Sergeant       14       14       14         Registered Nurse       1       1       1         Registered Nurse - PT       0       1       1         PRN-RN - PT       4       4       4         PRN-CM AIDE - PT       1       1       1         PRN-LPN - PT       3       3       3         Licensed Practical Nurse       8       8       8         Director of Food Service       1       1       1         Corporal       30       30       30       30         Correctional Officer III       4       4       4         Food Services Manager       1       1       1         Correctional Medication Aide       3       3       3         Accounts Payable Coordinator       1       1       1       1         Clerk       3       3       3       3       3		2	2	2
Sergeant         14         14         14           Registered Nurse         1         1         1         1           Registered Nurse - PT         0         1         1         1           PRN-RN - PT         4         4         4           PRN-CM AIDE - PT         1         1         1         1           PRN-LPN - PT         3         3         3         3           Licensed Practical Nurse         8         8         8         8           Director of Food Service         1         1         1         1           Corporal         30         30         30         30           Correctional Officer III         4         4         4           Food Services Manager         1         1         1           Correctional Medication Aide         3         3         3           Accounts Payable Coordinator         1         1         1         1           Cook         4         4         4         4		6	6	6
Registered Nurse111Registered Nurse - PT011PRN-RN - PT444PRN-CM AIDE - PT111PRN-LPN - PT333Licensed Practical Nurse888Director of Food Service111Corporal303030Correctional Officer III444Food Services Manager111Correctional Medication Aide333Accounts Payable Coordinator111Cork444Clerk333	Director of Medical Services	1	1	1
Registered Nurse - PT011PRN-RN - PT444PRN-CM AIDE - PT111PRN-LPN - PT333Licensed Practical Nurse888Director of Food Service111Corporal303030Correctional Officer III444Food Services Manager111Correctional Medication Aide333Accounts Payable Coordinator111Cork444Clerk333	Sergeant	14	14	14
PRN-RN - PT444PRN-CM AIDE - PT111PRN-LPN - PT333Licensed Practical Nurse888Director of Food Service111Corporal303030Correctional Officer III444Food Services Manager111Correctional Medication Aide333Accounts Payable Coordinator111Cork444Clerk333	Registered Nurse	1	1	1
PRN-CM AIDE - PT111PRN-LPN - PT333Licensed Practical Nurse888Director of Food Service111Corporal303030Correctional Officer III444Food Services Manager111Correctional Medication Aide333Accounts Payable Coordinator111Cook444Clerk333	Registered Nurse - PT	0	1	1
PRN-LPN - PT333Licensed Practical Nurse888Director of Food Service111Corporal303030Correctional Officer III444Food Services Manager111Correctional Medication Aide333Accounts Payable Coordinator111Cook444Clerk333	PRN-RN - PT	4	4	4
Licensed Practical Nurse888Director of Food Service111Corporal303030Correctional Officer III444Food Services Manager111Correctional Medication Aide333Accounts Payable Coordinator111Cook444Clerk333	PRN-CM AIDE - PT	1	1	1
Director of Food Service111Corporal303030Correctional Officer III444Food Services Manager111Correctional Medication Aide333Accounts Payable Coordinator111Cook444Clerk333	PRN-LPN - PT	3	3	3
Corporal303030Correctional Officer III444Food Services Manager111Correctional Medication Aide333Accounts Payable Coordinator111Cook444Clerk333	Licensed Practical Nurse	8	8	8
Correctional Officer III444Food Services Manager111Correctional Medication Aide333Accounts Payable Coordinator111Cook444Clerk333	Director of Food Service	1	1	1
Food Services Manager111Correctional Medication Aide333Accounts Payable Coordinator111Cook444Clerk333	Corporal	30	30	30
Correctional Medication Aide333Accounts Payable Coordinator111Cook444Clerk333	Correctional Officer III	4	4	4
Accounts Payable Coordinator111Cook444Clerk333	Food Services Manager	1	1	1
Cook         4         4         4           Clerk         3         3         3	Correctional Medication Aide	3	3	3
Cook         4         4         4           Clerk         3         3         3	Accounts Payable Coordinator	1	1	1
200 201 201 201 200		4	4	4
Total 90 92 92	Clerk	3	3	3
	Total	90	92	92

# Organization Chart

(See Sheriff)

101.32.203.6110.2         Sub17.80         3.171.31         3.317.175         5.469.30           1003.000         CAPTAIN         5.688.19         6.096.91           6002.001         CAPTAIN         56.88.19         6.096.91           6002.001         LEUTENANT         54.368.19         6.096.91           6003.001         LEUTENANT         54.368.19         6.096.91           6003.002         LEUTENANT         54.368.19         6.096.91           6003.003         LEUTENANT         54.368.19         6.096.91           6003.003         LEUTENANT         54.368.19         6.096.91           6003.003         LEUTENANT         54.368.19         6.096.91           6003.003         LEUTENANT         54.368.19         6.097.91           6003.003         LEUTENANT         46.379.32         6.097.91           6007.003         SERGEANT         44.170.90         6.077.91           6007.003         SERGEANT         44.170.90         6.077.91           6007.003         SERGEANT         44.170.91         6.077.91           6007.003         SERGEANT         44.170.91         6.077.91           6007.003         SERGEANT         44.170.11         4.170.91	Account Number	2014 Actuals	2015 Budget	2015 Year End Est.	2016 Recommended	Detail	2016 Appropriated
2040-011         MATE CREW LEADER         6.069.98           6002-002         CAPTAN         59.086.19           6002-002         CAPTAN         59.086.19           6002-002         LEUTENANT         47.386.65           6003-003         LEUTENANT         47.386.66           6003-004         LEUTENANT         47.366.86           6003-005         LEUTENANT         47.366.86           6003-005         LEUTENANT         49.7366.86           6003-005         LEUTENANT         49.7366.86           6003-005         LEUTENANT         49.7366.86           6003-005         LEGECTOR OF MENTAL HEALTH SV         75.186.77           6007-005         RERGEANT         49.517.90           6007-005         SERGEANT         45.717.90           6007-005         SERGEANT         45.717.90           6007-005         SERGEANT         45.33.32           6007-005         SERGEANT         43.853.32           6007-010         SERGEANT         43.853.32           6007-013         SERGEANT         43.853.32           6007-013         SERGEANT         43.853.32           6007-013         SERGEANT         43.853.32           6007-013         SERGE	101-32-203-51102 Salary - Reg. Staff, Jail	2,940,122	3,156,880	3,171,311	3,317,175		3,409,302.01
5002.001         CAPTAN         93.686.19           6002.002         CAPTAN         47.586.86           6003.001         ELUTENANT         53.586.87           6003.003         ELUTENANT         53.786.86           6003.003         ELUTENANT         53.787.78           6003.003         ELUTENANT         53.787.78           6003.004         ELUTENANT         53.787.77           6007.001         DIRECTOR OF MENTAL HEALTH SV         75.186.67           6007.001         SERGEANT         45.170.80           6007.002         SERGEANT         45.170.80           6007.003         SERGEANT         45.170.80           6007.004         SERGEANT         45.170.90           6007.005         SERGEANT         45.170.90           6007.005         SERGEANT         43.853.32           6007.005         SERGEANT         43.853.32           6007.010         SERGEANT         43.853.32           6007.011         SERGEANT         43.853.32           6007.012         SERGEANT         43.853.32           6007.013         SERGEANT         43.853.32           6007.014         SERGEANT         43.853.32           6007.015         SERGEANT							
0002.002         OPTAIN         94,868           0003.002         LEUTENANT         94,368,86           0003.002         LEUTENANT         94,368,81           0003.003         LEUTENANT         47,368,86           0003.004         LEUTENANT         47,368,86           0003.005         LEUTENANT         47,368,86           0003.005         LEUTENANT         47,368,87           0003.006         LEUTENANT         47,368,87           0003.006         LEUTENANT         47,379,00           0007.001         SERGEANT         45,170,90           0007.002         SERGEANT         45,170,90           0007.003         SERGEANT         45,170,90           0007.003         SERGEANT         45,353,22           0007.004         SERGEANT         45,853,32           0007.005         SERGEANT         45,853,32           0007.005         SERGEANT         43,853,32           0007.011         SERGEANT         43,853,32           0007.013         SERGEANT         43,853,32           0007.014         SERGEANT         43,853,32           0007.015         SERGEANT         43,853,32           0007.014         SERGEANT         43,853,3	2040-001 INMATE CREW LEADER						
0003-001         EUTENANT         47.86.86           0003-003         EUETENANT         53.18271           0003-003         EUETENANT         47.7366.86           0003-005         EUETENANT         47.7366.86           0003-005         EUETENANT         47.7366.86           0003-005         EUETENANT         46.751.86           0003-005         EUETENANT         45.710.90           0007-002         SERGEANT         45.717.80           0007-003         SERGEANT         45.717.80           0007-003         SERGEANT         43.853.32           0007-004         SERGEANT         43.853.32           0007-005         SERGEANT         43.853.32           0007-005         SERGEANT         43.853.32           0007-005         SERGEANT         43.853.32           0007-010         SERGEANT         43.853.32           0007-011         SERGEANT         43.853.32           0007-013         SERGEANT         43.8							
803.002         LIEUTENANT         54,78.71           8003.004         LIEUTENANT         47,396.86           8003.005         LIEUTENANT         53,78.77           8003.005         LIEUTENANT         52,78.77           8005.001         LIEUTENANT         52,78.77           8005.001         LIEUTENANT         52,78.77           8005.001         LIEUTENANT         52,78.77           8005.001         LIEUTENANT         45,77.90           8007.002         SERGEANT         45,170.90           8007.003         SERGEANT         45,170.90           8007.005         SERGEANT         45,853.32           8007.005         SERGEANT         45,853.32           8007.011         SERGEANT         43,853.32           8007.012         SERGEANT         43,853.32           8007.013         SERGEANT         43,853.32           8007.014         SERGEANT         43,853.32           8007.015         SERGEANT <td< td=""><td></td><td></td><td></td><td></td><td></td><td></td><td></td></td<>							
803.000         LIEUTENANT         51,26,71           8003.005         LIEUTENANT         47,368.66           8003.005         LIEUTENANT         82,744.23           8003.005         LIEUTENANT         82,745.23           8003.005         LIEUTENANT         82,745.23           8005.005         MEDICAL DIRECTOR OF MENTAL HEALTH SV         73,198.67           8005.001         MEDICAL DIRECTOR         46,170.90           8007.001         SERGEANT         45,170.90           8007.002         SERGEANT         45,170.90           8007.005         SERGEANT         45,853.32           8007.005         SERGEANT         43,853.32           8007.005         SERGEANT         43,853.32           8007.005         SERGEANT         43,853.32           8007.011         SERGEANT         43,853.32           8007.012         SERGEANT         43,853.32           8007.014         SERGEANT         43,853.32           8001.001							
003.004         LIEUTENANT         47,960,86           003.005         LIEUTENANT         50,265,52           0003.005         LIEUTENANT         50,265,52           0003.005         LIEUTENANT         50,811,93           0005.001         DIRECTOR OF MENTAL HEALTH SV         68,611,93           0007.002         SERGEANT         43,170,90           0007.003         SERGEANT         43,170,90           0007.003         SERGEANT         45,170,90           0007.004         SERGEANT         45,170,90           0007.005         SERGEANT         43,853,32           0007.005         SERGEANT         43,853,32           0007.006         SERGEANT         43,853,32           0007.010         SERGEANT         43,853,32           0007.011         SERGEANT         43,853,32           0007.012         SERGEANT         43,853,32           0007.013         SERGEANT         43,853,32           0007.014         SERGEANT         43,853,32           0007.015         SERGEANT         43,853,32           0007.014         SERGEANT         43,853,32           0007.015         SERGEANT         43,853,32           0007.016         SERGEANT <td></td> <td></td> <td></td> <td></td> <td></td> <td></td> <td></td>							
0003.005         LIEUTENANT         48,794.23           0003.005         LIEUTENANT         75,198.67           0004.001         DIRECTOR OF MENTAL HEALTH SV         75,198.67           0007.001         SERGEANT         45,170.90           0007.002         SERGEANT         45,170.90           0007.003         SERGEANT         45,170.90           0007.005         SERGEANT         45,853.32           0007.005         SERGEANT         43,853.32           0007.101         SERGEANT         43,853.32           0007.102         SERGEANT         43,853.32           0007.103         SERGEANT         43,853.32           0007.104         SERGEANT         43,853.32           0007.105         SERGEANT         43,853.32           0007.104         SERGEANT         43,853.32           0007.105         SERGEANT         43,853.32           0007.101         SERGEANT         43,853.32           0007.101         SERGEANT							
803.000         LIEUTENANT         90.265.52           8004-00         DIRECTOR OF MENTAL HEALTH SV         90.811.93           8007-010         SERGEANT         45.170.90           8007-020         SERGEANT         45.170.90           8007-020         SERGEANT         45.170.90           8007-020         SERGEANT         43.170.90           8007-020         SERGEANT         43.83.32           8007-020         SERGEANT         43.83.32           8007-020         SERGEANT         43.85.3.2           8007-020         SERGEANT         43.85.3.2           8007-020         SERGEANT         43.85.3.2           8007-020         SERGEANT         43.85.3.2           8007-010         SERGEANT         43.85.3.2           8007-111         SERGEANT         43.85.3.2           8007-112         SERGEANT         43.85.3.2           8007-113         SERGEANT         43.85.3.2           8007-114         SERGEANT         43.85.3.2           8007-115         SERGEANT         43.85.3.2           8007-114         SERGEANT         43.85.3.2           8007-115         SERGEANT         43.85.3.2           8007-114         SERGEANT							
600-00         DIRECTOR OF MENTAL HEALTH SV         66.11.33           6007-00         SERCEANT         45.170.80           6007-00         SERCEANT         45.170.80           6007-00         SERCEANT         45.170.80           6007-00         SERCEANT         43.83.32           6007-00         SERCEANT         45.170.80           6007-00         SERCEANT         45.170.80           6007-00         SERCEANT         45.170.80           6007-00         SERCEANT         45.173.32           6007-00         SERCEANT         45.173.32           6007-00         SERCEANT         45.173.32           6007-01         SERCEANT         45.173.32           6007-02         SERCEANT         45.83.32           6007-03         SERCEANT         45.83.32           6007-04         SERCEANT         45.63.39           6007-01         SERCEANT         45.63.39           6010-02         CORPORAL         37.616.79           6010-02         CORPORAL         37.616.79           6010-02         CORPORAL         37.617           6010-02         CORPORAL         37.617           6010-02         CORPORAL         37.617						and the second second second second second	
6005-001         MEDICAL DIRECTOR         66,11.93           6007-002         SERCEANT         45,170.80           6007-003         SERCEANT         45,170.80           6007-004         SERCEANT         45,170.80           6007-005         SERCEANT         45,170.80           6007-005         SERCEANT         45,170.80           6007-005         SERCEANT         45,170.80           6007-005         SERCEANT         45,150.82           6007-005         SERCEANT         45,853.32           6007-005         SERCEANT         45,853.32           6007-105         SERCEANT         45,853.32           6007-105         SERCEANT         45,853.32           6007-105         SERCEANT         45,853.32           6007-105         SERCEANT         45,853.32           6007-104         SERCEANT         45,853.32           6007-105         SERCEANT         45,853.32           6010-001         CORPORAL         37,616.79           6010-002         CORPORAL         37,616.79           6010-002         CORPORAL         37,616.79           6010-002         CORPORAL         37,616.79           6010-002         CORPORAL         37,6		SV					
607-002         SERGEANT         45,170.80           607-003         SERGEANT         45,170.80           607-004         SERGEANT         45,170.80           607-005         SERGEANT         45,170.80           607-005         SERGEANT         45,170.80           607-005         SERGEANT         45,170.80           607-005         SERGEANT         43,883.32           607-005         SERGEANT         43,883.32           607-010         SERGEANT         43,883.32           607-111         SERGEANT         43,883.32           607-112         SERGEANT         43,883.32           607-113         SERGEANT         43,853.32           607-114         SERGEANT         43,523.32           607-114         SERGEANT         43,53.73           6010-02         CORPORAL         37,616.79           6010-03         CORPORAL         37,616.79           6010-04         CORPORAL         37,616.79           6010-05         CORPORAL         37,617           6010-06         CORPORAL         37,617           6010-00         CORPORAL         37,617           6010-00         CORPORAL         37,617 <td< td=""><td></td><td></td><td></td><td></td><td></td><td>69,611.93</td><td></td></td<>						69,611.93	
6007-03         SERGEANT         45,170.90           6007-04         SERGEANT         45,170.90           6007-06         SERGEANT         45,170.90           6007-070         SERGEANT         45,170.90           6007-070         SERGEANT         43,853.32           6007-070         SERGEANT         43,853.32           6007-010         SERGEANT         43,853.32           6007-010         SERGEANT         43,853.32           6007-011         SERGEANT         43,853.32           6007-013         SERGEANT         43,853.32           6007-013         SERGEANT         43,853.32           6007-014         SERGEANT         43,853.32           6007-013         SERGEANT         43,853.73           6010-010         CORPORAL         37,916.79           6010-020         CORPORAL         37,916.79	6007-001 SERGEANT					45,170.90	
6007700         SERGEANT         43,863.32           6007700         SERGEANT         45,170.90           6007700         SERGEANT         45,170.90           6007700         SERGEANT         43,863.32           6007700         SERGEANT         43,863.32           6007700         SERGEANT         43,863.32           6007701         SERGEANT         43,863.32           6007701         SERGEANT         43,853.32           6007701         SERGEANT         43,853.73           6010702         CORPORAL         37,816.79           6010003         CORPORAL         37,816.79           6010000         CORPORAL         37,816.79           6010010         CORPORAL         38,736.73 <tr< td=""><td>6007-002 SERGEANT</td><td></td><td></td><td></td><td></td><td></td><td></td></tr<>	6007-002 SERGEANT						
6007-005         SERGEANT         45,170.90           6007-007         SERGEANT         45,170.90           6007-007         SERGEANT         43,863.32           6007-008         SERGEANT         43,863.32           6007-010         SERGEANT         43,863.32           6007-011         SERGEANT         43,863.32           6007-011         SERGEANT         43,863.32           6007-011         SERGEANT         43,863.32           6007-013         SERGEANT         43,863.32           6007-013         SERGEANT         43,863.32           6007-013         SERGEANT         43,863.32           6007-014         SERGEANT         43,863.32           6010-001         CORPORAL         37,616.79           6010-002         CORPORAL         37,616.79           6010-002         CORPORAL         37,616.79           6010-005         CORPORAL         37,616.79           6010-005         CORPORAL         37,616.79           6010-005         CORPORAL         37,616.79           6010-005         CORPORAL         37,616.79           6010-010         CORPORAL         37,616.79           6010-010         CORPORAL         37,616.79 </td <td>6007-003 SERGEANT</td> <td></td> <td></td> <td></td> <td></td> <td></td> <td></td>	6007-003 SERGEANT						
6007-00         SERGEANT         45,170.90           6007-00         SERGEANT         43,853.32           6007-00         SERGEANT         43,853.32           6007-010         SERGEANT         43,853.32           6007-010         SERGEANT         43,853.32           6007-010         SERGEANT         43,853.32           6007-011         SERGEANT         43,853.32           6007-013         SERGEANT         43,853.32           6007-014         SERGEANT         43,853.32           6007-014         SERGEANT         43,853.32           6007-014         SERGEANT         43,853.73           6010-002         CORPORAL         37,616.79           6010-002         CORPORAL         37,616.79           6010-002         CORPORAL         37,616.79           6010-002         CORPORAL         38,736.73           6010-002         CORPORAL         38,736.73           6010-002         CORPORAL         38,736.73           6010-002         CORPORAL         38,736.73           6010-012         CORPORAL         38,736.73           6010-012         CORPORAL         38,736.73           6010-012         CORPORAL         38,736.73							
6007-007         SERCEANT         43,863.32           6007-008         SERCEANT         43,863.32           6007-010         SERCEANT         43,863.32           6007-0110         SERCEANT         43,863.32           6007-0111         SERCEANT         43,863.32           6007-0112         SERCEANT         43,853.32           6007-0133         SERCEANT         43,853.32           6007-0131         SERCEANT         43,853.32           6007-014         SERCEANT         43,853.32           6007-013         CORPORAL         37,7616.79           6010-002         CORPORAL         37,616.79           6010-006         CORPORAL         37,816.73           6010-010         CORPORAL         38,736.73           6010-010         CORPORAL         38,736.73           6010-011         CORPORAL         38,736.73           6010-012         CORPORAL         37,7616.79           6010-012         CORPORAL							
007-009         SERCEANT         43,863.32           6007-010         SERCEANT         43,863.32           6007-011         SERCEANT         43,863.32           6007-011         SERCEANT         46,853.32           6007-011         SERCEANT         46,853.32           6007-0113         SERCEANT         46,153.32           6007-0113         SERCEANT         49,159.74           6010-002         CORPORAL         37,161.79           6010-002         CORPORAL         37,161.79           6010-003         CORPORAL         36,118.11           6010-003         CORPORAL         36,118.11           6010-003         CORPORAL         36,736.73           6010-003         CORPORAL         36,736.73           6010-003         CORPORAL         37,716.79           6010-003         CORPORAL         37,716.79           6010-003         CORPORAL         37,716.73           6010-003         CORPORAL         37,716.73           6010-010         CORPORAL         37,716.73           6010-010         CORPORAL         37,716.73           6010-011         CORPORAL         37,716.73           6010-012         CORPORAL         37,716.73<							
007.000         SERCEANT         43.863.32           6007.010         SERCEANT         43.863.32           6007.011         SERCEANT         43.863.32           6007.012         SERCEANT         43.863.32           6007.013         SERCEANT         48.653.32           6007.013         SERCEANT         48.653.32           6007.014         SERCEANT         48.653.32           6007.013         SERCEANT         48.653.32           6007.014         SERCEANT         48.653.32           6010.000         CORPORAL         37.616.79           6010.010         CORPORAL         37.616.79           6010.010         CORPORAL         37.616.79           6010.011         CORPORAL         37.616.79           6010.012         CORPORAL         37.616.79           6010.012         CORPORAL         37.616.79           6010.012         CORPORAL         37.616.79 <td></td> <td></td> <td></td> <td></td> <td></td> <td></td> <td></td>							
c007.101         SERCEANT         43.853.32           6007.011         SERCEANT         46.853.32           6007.0113         SERCEANT         46.952.39           6007.0113         SERCEANT         49.159.74           6010.001         CORPORAL         37.161.79           6010.002         CORPORAL         37.161.79           6010.002         CORPORAL         37.161.79           6010.003         CORPORAL         36.118.11           6010.003         CORPORAL         36.718.71           6010.003         CORPORAL         36.718.71           6010.005         CORPORAL         36.718.73           6010.005         CORPORAL         37.716.79           6010.005         CORPORAL         37.716.79           6010.005         CORPORAL         37.736.73           6010.010         CORPORAL         37.736.73           6010.011         CORPORAL         37.736.73           6010.011         CORPORAL         37.736.73           6010.011         CORPORAL         37.736.73           6010.011         CORPORAL         37.736.73           6010.012         CORPORAL         37.736.73           6010.012         CORPORAL         37.736.73							
607-011         SERGEANT         43,883.32           6077-012         SERGEANT         46,532.39           6077-013         SERGEANT         43,883.32           6077-014         SERGEANT         43,893.32           6017-015         SERGEANT         43,893.32           6017-016         SERGEANT         43,893.32           6017-017         SERGEANT         43,893.32           6017-016         SERGEANT         37,816.79           6010-002         CORPORAL         37,816.79           6010-004         CORPORAL         37,616.79           6010-005         CORPORAL         37,616.79           6010-005         CORPORAL         37,616.79           6010-005         CORPORAL         37,616.79           6010-010         CORPORAL         37,616.79           6010-011         CORPORAL         37,616.79           6010-011         CORPORAL         37,616.79           6010-011         CORPORAL         37,616.79           6010-012         CORPORAL         37,616.79           6010-015         CORPORAL         37,616.79           6010-015         CORPORAL         37,616.79           6010-017         CORPORAL         37,616.79 <td></td> <td></td> <td></td> <td></td> <td></td> <td></td> <td></td>							
6007-012         SERGEANT         46.532.39           6007-013         SERGEANT         40.159.74           6010-001         CORPORAL         37.667.3           6010-002         CORPORAL         37.616.79           6010-003         CORPORAL         37.616.79           6010-003         CORPORAL         37.616.79           6010-003         CORPORAL         41.028.55           6010-005         CORPORAL         37.616.79           6010-005         CORPORAL         38.736.73           6010-005         CORPORAL         38.736.73           6010-005         CORPORAL         38.736.73           6010-100         CORPORAL         38.736.73           6010-101         CORPORAL         38.736.73           6010-102         CORPORAL         38.736.73           6010-112         CORPORAL         37.616.79           6010-122         CORPORAL         37.616.79           6010-122         CORPORAL         37.616.79 <td></td> <td></td> <td></td> <td></td> <td></td> <td></td> <td></td>							
607-101         SERGEANT         43.853.32           607.104         SERGEANT         49.159.74           6010-001         CORPORAL         37.616.79           6010-002         CORPORAL         37.616.79           6010-003         CORPORAL         37.616.79           6010-004         CORPORAL         37.616.79           6010-005         CORPORAL         37.616.79           6010-010         CORPORAL         37.616.79           6010-011         CORPORAL         38.736.73           6010-012         CORPORAL         38.736.73           6010-012         CORPORAL         38.736.73           6010-014         CORPORAL         38.736.73           6010-015         CORPORAL         37.616.79           6010-016         CORPORAL         37.616.79           6010-017         CORPORAL         37.616.79           6010-016         CORPORAL         37.616.79           6010-020         CORPORAL         37.616.79 <td></td> <td></td> <td></td> <td></td> <td></td> <td></td> <td></td>							
6007-014         SERCEANT         49,159,74           6010-001         CORPORAL         37,616,79           6010-002         CORPORAL         37,616,79           6010-003         CORPORAL         37,616,79           6010-005         CORPORAL         41,028,55           6010-005         CORPORAL         36,518,81           6010-005         CORPORAL         36,518,81           6010-005         CORPORAL         38,736,73           6010-005         CORPORAL         38,736,73           6010-007         CORPORAL         38,736,73           6010-010         CORPORAL         38,736,73           6010-011         CORPORAL         38,736,73           6010-012         CORPORAL         38,736,73           6010-013         CORPORAL         38,736,73           6010-014         CORPORAL         38,736,73           6010-015         CORPORAL         38,736,73           6010-016         CORPORAL         38,736,73           6010-017         CORPORAL         37,616,79           6010-018         CORPORAL         37,616,79           6010-022         CORPORAL         37,616,79           6010-022         CORPORAL         37,616,79 </td <td></td> <td></td> <td></td> <td></td> <td></td> <td></td> <td></td>							
6010.001         CORPORAL         38,786,73           6010.002         CORPORAL         37,616,79           6010.003         CORPORAL         37,616,79           6010.004         CORPORAL         37,616,79           6010.005         CORPORAL         37,616,79           6010.006         CORPORAL         36,518,81           6010.006         CORPORAL         36,518,81           6010.006         CORPORAL         36,736,73           6010.008         CORPORAL         38,736,73           6010.010         CORPORAL         38,736,73           6010.011         CORPORAL         38,736,73           6010.012         CORPORAL         38,736,73           6010.012         CORPORAL         38,736,73           6010.012         CORPORAL         38,736,73           6010.015         CORPORAL         38,736,73           6010.016         CORPORAL         37,616,79           6010.017         CORPORAL         37,616,79           6010.018         CORPORAL         37,616,79           6010.020         CORPORAL         37,616,79           6010.021         CORPORAL         37,616,79           6010.022         CORPORAL         37,616,79 </td <td></td> <td></td> <td></td> <td></td> <td></td> <td></td> <td></td>							
0010.002         CORPORAL         37.616.79           6010.003         CORPORAL         37.616.79           6010.004         CORPORAL         37.616.79           6010.005         CORPORAL         36.518.81           6010.005         CORPORAL         36.518.81           6010.005         CORPORAL         38.736.73           6010.009         CORPORAL         38.736.73           6010.009         CORPORAL         38.736.73           6010.009         CORPORAL         38.736.73           6010.011         CORPORAL         38.736.73           6010.012         CORPORAL         38.736.73           6010.012         CORPORAL         38.736.73           6010.012         CORPORAL         38.736.73           6010.013         CORPORAL         37.616.79           6010.014         CORPORAL         37.616.79           6010.015         CORPORAL         37.616.79           6010.016         CORPORAL         37.616.79           6010.017         CORPORAL         37.616.79           6010.021         CORPORAL         37.616.79           6010.022         CORPORAL         37.616.79           6010.022         CORPORAL         37.616.79 </td <td></td> <td></td> <td></td> <td></td> <td></td> <td></td> <td></td>							
6010-003         CORPORAL         37,616.79           6010-005         CORPORAL         37,616.79           6010-005         CORPORAL         36,518,81           6010-005         CORPORAL         37,616.79           6010-005         CORPORAL         37,616.79           6010-005         CORPORAL         37,616.79           6010-005         CORPORAL         37,616.79           6010-010         CORPORAL         38,736.73           6010-011         CORPORAL         38,736.73           6010-012         CORPORAL         38,736.73           6010-012         CORPORAL         38,736.73           6010-013         CORPORAL         38,736.73           6010-014         CORPORAL         32,736.73           6010-015         CORPORAL         37,616.79           6010-016         CORPORAL         37,616.79           6010-017         CORPORAL         37,616.79           6010-018         CORPORAL         37,616.79           6010-021         CORPORAL         37,616.79           6010-022         CORPORAL         37,616.79           6010-022         CORPORAL         37,616.79           6010-022         CORPORAL         37,616.79 </td <td></td> <td></td> <td></td> <td></td> <td></td> <td></td> <td></td>							
6010-004         CORPORAL         41,028.55           6010-005         CORPORAL         36,718.81           6010-007         CORPORAL         36,718.81           6010-008         CORPORAL         36,718.81           6010-009         CORPORAL         37,7616.79           6010-009         CORPORAL         37,7617.79           6010-010         CORPORAL         37,7617.73           6010-011         CORPORAL         37,737.73           6010-012         CORPORAL         38,736.73           6010-013         CORPORAL         38,736.73           6010-014         CORPORAL         38,736.73           6010-015         CORPORAL         38,736.73           6010-014         CORPORAL         37,616.79           6010-015         CORPORAL         37,616.79           6010-016         CORPORAL         37,616.79           6010-017         CORPORAL         37,616.79           6010-018         CORPORAL         37,616.79           6010-021         CORPORAL         37,616.79           6010-022         CORPORAL         37,616.79           6010-022         CORPORAL         37,616.79           6010-022         CORPORAL         37,616.7						37,616.79	
6010-00         CORPORAL         36,518,81           6010-000         CORPORAL         37,616,79           6010-000         CORPORAL         37,616,79           6010-000         CORPORAL         37,616,79           6010-010         CORPORAL         38,736,73           6010-011         CORPORAL         38,736,73           6010-012         CORPORAL         38,736,73           6010-013         CORPORAL         38,736,73           6010-013         CORPORAL         38,736,73           6010-013         CORPORAL         38,736,73           6010-013         CORPORAL         38,736,73           6010-015         CORPORAL         38,736,73           6010-016         CORPORAL         37,616,79           6010-017         CORPORAL         37,616,79           6010-018         CORPORAL         37,616,79           6010-021         CORPORAL         37,616,79           6010-022         CORPORAL         37,616,79           6010-023         CORPORAL         38,736,73           6010-024         CORPORAL         38,736,73           6010-025         CORPORAL         38,736,73           6010-026         CORPORAL         37,616,79 <td></td> <td></td> <td></td> <td></td> <td></td> <td>41,028.55</td> <td></td>						41,028.55	
6010-00         CORPORAL         37,616.79           6010-000         CORPORAL         38,736.73           6010-000         CORPORAL         38,736.73           6010-010         CORPORAL         38,736.73           6010-011         CORPORAL         38,736.73           6010-012         CORPORAL         38,736.73           6010-013         CORPORAL         38,736.73           6010-014         CORPORAL         38,736.73           6010-014         CORPORAL         38,736.73           6010-014         CORPORAL         38,736.73           6010-014         CORPORAL         37,616.79           6010-015         CORPORAL         37,616.79           6010-016         CORPORAL         37,616.79           6010-017         CORPORAL         37,616.79           6010-020         CORPORAL         37,616.79           6010-021         CORPORAL         37,616.79           6010-022         CORPORAL         37,616.79           6010-022         CORPORAL         37,616.79           6010-022         CORPORAL         37,616.79           6010-022         CORPORAL         37,616.79           6010-024         CORPORAL         37,616.79 <td>6010-005 CORPORAL</td> <td></td> <td></td> <td></td> <td></td> <td></td> <td></td>	6010-005 CORPORAL						
6010-008         CORPORAL         38,736,73           6010-009         CORPORAL         38,736,73           6010-010         CORPORAL         38,736,73           6010-011         CORPORAL         38,736,73           6010-012         CORPORAL         38,736,73           6010-013         CORPORAL         38,736,73           6010-013         CORPORAL         38,736,73           6010-015         CORPORAL         38,736,73           6010-015         CORPORAL         38,736,73           6010-015         CORPORAL         37,616,79           6010-016         CORPORAL         37,616,79           6010-017         CORPORAL         37,616,79           6010-018         CORPORAL         37,616,79           6010-019         CORPORAL         37,616,79           6010-020         CORPORAL         37,616,79           6010-021         CORPORAL         37,616,79           6010-022         CORPORAL         38,736,73           6010-023         CORPORAL         38,736,73           6010-024         CORPORAL         38,736,73           6010-025         CORPORAL         37,616,79           6010-026         CORPORAL         37,616,79 </td <td>6010-006 CORPORAL</td> <td></td> <td></td> <td></td> <td></td> <td></td> <td></td>	6010-006 CORPORAL						
6010-009         CORPORAL         37,616.79           6010-010         CORPORAL         38,736.73           6010-011         CORPORAL         38,736.73           6010-012         CORPORAL         38,736.73           6010-013         CORPORAL         38,736.73           6010-014         CORPORAL         38,736.73           6010-014         CORPORAL         38,736.73           6010-014         CORPORAL         38,736.73           6010-015         CORPORAL         38,736.73           6010-016         CORPORAL         38,736.73           6010-017         CORPORAL         37,616.79           6010-019         CORPORAL         37,616.79           6010-019         CORPORAL         37,616.79           6010-020         CORPORAL         37,616.79           6010-021         CORPORAL         37,616.79           6010-022         CORPORAL         38,736.73           6010-022         CORPORAL         38,736.73           6010-022         CORPORAL         38,736.73           6010-022         CORPORAL         38,736.73           6010-025         CORPORAL         38,736.73           6010-026         CORPORAL         37,616.79 </td <td></td> <td></td> <td></td> <td></td> <td></td> <td></td> <td></td>							
6010-010         CORPORAL         38,736,73           6010-011         CORPORAL         38,736,73           6010-012         CORPORAL         38,736,73           6010-013         CORPORAL         38,736,73           6010-014         CORPORAL         38,736,73           6010-015         CORPORAL         38,736,73           6010-015         CORPORAL         37,616,79           6010-015         CORPORAL         37,616,79           6010-016         CORPORAL         37,616,79           6010-017         CORPORAL         37,616,79           6010-018         CORPORAL         37,616,79           6010-020         CORPORAL         37,616,79           6010-021         CORPORAL         33,736,73           6010-022         CORPORAL         33,736,73           6010-023         CORPORAL         38,736,73           6010-024         CORPORAL         38,736,73           6010-025         CORPORAL         38,736,73           6010-026         CORPORAL         38,736,73           6010-027         CORPORAL         37,616,79           6010-026         CORPORAL         37,616,79           6010-027         CORPORAL         37,616,79 </td <td></td> <td></td> <td></td> <td></td> <td></td> <td></td> <td></td>							
6010-01         CORPORAL         38,736,73           6010-012         CORPORAL         38,736,73           6010-013         CORPORAL         42,146,31           6010-013         CORPORAL         38,736,73           6010-014         CORPORAL         38,736,73           6010-015         CORPORAL         38,736,73           6010-016         CORPORAL         38,736,73           6010-015         CORPORAL         38,736,73           6010-015         CORPORAL         38,736,73           6010-016         CORPORAL         37,616,79           6010-017         CORPORAL         37,616,79           6010-020         CORPORAL         37,616,79           6010-021         CORPORAL         37,616,79           6010-022         CORPORAL         38,736,73           6010-023         CORPORAL         38,736,73           6010-024         CORPORAL         38,736,73           6010-025         CORPORAL         38,736,73           6010-026         CORPORAL         38,736,73           6010-027         CORPORAL         38,736,73           6010-028         CORPORAL         38,736,73           6010-029         CORPORAL         38,736,73 <td></td> <td></td> <td></td> <td></td> <td></td> <td></td> <td></td>							
6010-013         CORPORAL         38.736.73           6010-013         CORPORAL         42.146.31           6010-015         CORPORAL         38.736.73           6010-015         CORPORAL         37.616.79           6010-016         CORPORAL         38.736.73           6010-017         CORPORAL         38.736.73           6010-018         CORPORAL         37.616.79           6010-019         CORPORAL         37.616.79           6010-021         CORPORAL         37.616.79           6010-022         CORPORAL         37.616.79           6010-021         CORPORAL         37.616.79           6010-022         CORPORAL         37.616.79           6010-022         CORPORAL         37.616.79           6010-022         CORPORAL         37.616.79           6010-023         CORPORAL         38.736.73           6010-024         CORPORAL         38.736.73           6010-025         CORPORAL         36.518.81           6010-026         CORPORAL         36.518.81           6010-026         CORPORAL         37.616.79           6010-027         CORPORAL         36.518.81           6010-028         CORPORAL         37.616.79 </td <td></td> <td></td> <td></td> <td></td> <td></td> <td></td> <td></td>							
6010-013         CORPORAL         42,146,31           6010-014         CORPORAL         38,736,73           6010-015         CORPORAL         37,616,79           6010-016         CORPORAL         38,736,73           6010-016         CORPORAL         37,616,79           6010-017         CORPORAL         37,616,79           6010-019         CORPORAL         37,616,79           6010-019         CORPORAL         37,616,79           6010-020         CORPORAL         37,616,79           6010-021         CORPORAL         37,616,79           6010-022         CORPORAL         37,616,79           6010-022         CORPORAL         37,616,79           6010-022         CORPORAL         36,736,73           6010-023         CORPORAL         38,736,73           6010-024         CORPORAL         36,518,81           6010-025         CORPORAL         36,518,81           6010-026         CORPORAL         37,616,79           6010-027         CORPORAL         37,616,79           6010-028         CORPORAL         37,616,79           6010-029         CORPORAL         37,616,79           6010-020         CORPORAL         37,616,79 </td <td></td> <td></td> <td></td> <td></td> <td></td> <td></td> <td></td>							
6010-014         CORPORAL         38,736.73           6010-015         CORPORAL         37,616.79           6010-016         CORPORAL         37,616.79           6010-017         CORPORAL         37,616.79           6010-018         CORPORAL         37,616.79           6010-019         CORPORAL         37,616.79           6010-019         CORPORAL         37,616.79           6010-020         CORPORAL         37,616.79           6010-021         CORPORAL         37,616.79           6010-022         CORPORAL         37,616.79           6010-023         CORPORAL         37,616.79           6010-024         CORPORAL         38,736.73           6010-025         CORPORAL         38,736.73           6010-026         CORPORAL         38,736.73           6010-026         CORPORAL         38,736.73           6010-026         CORPORAL         38,736.73           6010-027         CORPORAL         38,736.73           6010-028         CORPORAL         37,616.79           6010-029         CORPORAL         37,616.79           6010-020         CORPORAL         37,616.79           6010-020         CORPORAL         37,616.79 </td <td></td> <td></td> <td></td> <td></td> <td></td> <td></td> <td></td>							
6010-015         CORPORAL         37,616.79           6010-016         CORPORAL         38,736.73           6010-017         CORPORAL         37,616.79           6010-018         CORPORAL         37,616.79           6010-019         CORPORAL         37,616.79           6010-019         CORPORAL         37,616.79           6010-020         CORPORAL         37,616.79           6010-021         CORPORAL         37,616.79           6010-022         CORPORAL         37,616.79           6010-022         CORPORAL         37,616.79           6010-022         CORPORAL         37,616.79           6010-022         CORPORAL         38,736.73           6010-024         CORPORAL         38,736.73           6010-025         CORPORAL         38,736.73           6010-026         CORPORAL         37,616.79           6010-027         CORPORAL         37,616.79           6010-028         CORPORAL         37,616.79           6010-029         CORPORAL         37,616.79           6010-020         CORPORAL         37,616.79           6010-020         CORPORAL         37,616.79           6010-020         CORPORAL         37,616.79 </td <td></td> <td></td> <td></td> <td></td> <td></td> <td></td> <td></td>							
6010-016         CORPORAL         38,736,73           6010-017         CORPORAL         37,616.79           6010-018         CORPORAL         37,616.79           6010-019         CORPORAL         38,736,73           6010-019         CORPORAL         38,736,73           6010-020         CORPORAL         37,616.79           6010-021         CORPORAL         37,616.79           6010-022         CORPORAL         43,351.75           6010-023         CORPORAL         38,736.73           6010-024         CORPORAL         38,736.73           6010-025         CORPORAL         38,736.73           6010-026         CORPORAL         38,736.73           6010-027         CORPORAL         38,736.73           6010-026         CORPORAL         38,736.73           6010-027         CORPORAL         38,736.73           6010-028         CORPORAL         37,616.79           6010-029         CORPORAL         37,616.79           6010-020         CORPORAL         37,616.79           6010-020         CORPORAL         37,616.79           6010-020         CORPORAL         37,616.79           6010-020         CORPORAL         37,616.79 </td <td></td> <td></td> <td></td> <td></td> <td></td> <td>and the second second second</td> <td></td>						and the second second second	
6010-017         CORPORAL         37,616.79           6010-018         CORPORAL         37,616.79           6010-019         CORPORAL         38,736.73           6010-020         CORPORAL         37,616.79           6010-021         CORPORAL         37,616.79           6010-022         CORPORAL         37,616.79           6010-022         CORPORAL         43,351.75           6010-023         CORPORAL         38,736.73           6010-024         CORPORAL         38,736.73           6010-025         CORPORAL         36,518.81           6010-026         CORPORAL         36,518.81           6010-027         CORPORAL         36,518.81           6010-028         CORPORAL         37,616.79           6010-029         CORPORAL         37,616.79           6010-020         CORPORAL         37,616.79           6010-020         CORPORAL         21,463.11           6010-020         CORPORAL         24,149.08           6011-030         CORPORAL         24,149.08           6014-001         CLERK II         25,604.89           6014-002         CLERK II         22,854.12           6024-071         CORRECTIONAL OFFICER <td< td=""><td></td><td></td><td></td><td></td><td></td><td></td><td></td></td<>							
6010-019         CORPORAL         38,736.73           6010-020         CORPORAL         37,616.79           6010-021         CORPORAL         37,616.79           6010-022         CORPORAL         37,616.79           6010-023         CORPORAL         33,31.75           6010-023         CORPORAL         38,736.73           6010-024         CORPORAL         38,736.73           6010-025         CORPORAL         38,736.73           6010-026         CORPORAL         38,736.73           6010-027         CORPORAL         38,736.73           6010-026         CORPORAL         38,736.73           6010-027         CORPORAL         38,736.73           6010-028         CORPORAL         37,616.79           6010-029         CORPORAL         37,616.79           6010-020         CORPORAL         22,4419.08           6014-001         CLERK I         24,419.08           6014-002         CLERK I         27,922.21 <td></td> <td></td> <td></td> <td></td> <td></td> <td>37,616.79</td> <td></td>						37,616.79	
6010-020       CORPORAL       37,616.79         6010-021       CORPORAL       37,616.79         6010-022       CORPORAL       43,351.75         6010-023       CORPORAL       37,616.79         6010-024       CORPORAL       38,736.73         6010-025       CORPORAL       38,736.73         6010-026       CORPORAL       36,518.81         6010-027       CORPORAL       37,616.79         6010-026       CORPORAL       36,733         6010-027       CORPORAL       36,733         6010-028       CORPORAL       37,616.79         6010-029       CORPORAL       37,616.79         6010-020       CORPORAL       37,616.79         6010-027       CORPORAL       37,616.79         6010-028       CORPORAL       37,616.79         6010-029       CORPORAL       37,616.79         6010-020       CORPORAL       42,146.31         6012-021       CLERK I       24,419.08         6014-001       CLERK I       27,922.21         6024-070       CORRECTIONAL OFFICER       32,854.12         6024-071       CORRECTIONAL OFFICER       32,854.12         6024-072       CORRECTIONAL OFFICER       35,903.	6010-018 CORPORAL						
6010-021         CORPORAL         37,616.79           6010-022         CORPORAL         43,351.75           6010-023         CORPORAL         37,616.79           6010-024         CORPORAL         38,736.73           6010-025         CORPORAL         38,736.73           6010-026         CORPORAL         38,736.73           6010-026         CORPORAL         36,518.81           6010-027         CORPORAL         36,518.81           6010-028         CORPORAL         38,736.73           6010-029         CORPORAL         38,736.73           6010-020         CORPORAL         38,736.73           6010-020         CORPORAL         38,736.73           6010-020         CORPORAL         37,616.79           6010-020         CORPORAL         37,616.79           6010-020         CORPORAL         24,146.31           6012-001         CLERK I         25,604.89           6014-002         CLERK II         25,604.89           6014-002         CLERK II         27,922.21           6020-001         MAJOR         69,611.93           6024-072         CORRECTIONAL OFFICER         32,854.12           6024-073         CORRECTIONAL OFFICER							
6010-022         CORPORAL         43,351.75           6010-023         CORPORAL         37,616.79           6010-024         CORPORAL         38,736.73           6010-025         CORPORAL         38,736.73           6010-026         CORPORAL         38,736.73           6010-027         CORPORAL         38,736.73           6010-026         CORPORAL         36,518.81           6010-027         CORPORAL         37,616.79           6010-028         CORPORAL         37,616.79           6010-029         CORPORAL         37,616.79           6010-029         CORPORAL         37,616.79           6010-020         CORPORAL         37,616.79           6010-020         CORPORAL         37,616.79           6010-020         CORPORAL         37,616.79           6010-020         CORPORAL         32,64.73           6010-020         CORPORAL         24,419.08           6014-001         CLERK I         25,604.89           6014-002         CLERK II         27,922.21           6024-071         CORRECTIONAL OFFICER         32,854.12           6024-072         CORRECTIONAL OFFICER         32,854.12           6024-072         CORRECTIONAL OF							
6010-023         CORPORAL         37,616.79           6010-024         CORPORAL         38,736.73           6010-025         CORPORAL         38,736.73           6010-026         CORPORAL         36,518.81           6010-027         CORPORAL         36,518.81           6010-028         CORPORAL         36,518.81           6010-027         CORPORAL         38,736.73           6010-028         CORPORAL         38,736.73           6010-029         CORPORAL         38,736.73           6010-029         CORPORAL         37,616.79           6010-020         CORPORAL         37,616.79           6010-020         CORPORAL         37,616.79           6010-020         CORPORAL         37,616.79           6010-020         CORPORAL         24,419.08           6012-021         CLERK I         24,419.08           6014-020         CLERK II         25,604.89           6014-021         CORRECTIONAL OFFICER         38,849.89           6024-070         CORRECTIONAL OFFICER         32,854.12           6024-071         CORRECTIONAL OFFICER         32,854.12           6024-072         CORRECTIONAL OFFICER         39,439.44           6053-001							
6010-024       CORPORAL       38,736.73         6010-025       CORPORAL       38,736.73         6010-026       CORPORAL       36,518.81         6010-027       CORPORAL       37,616.79         6010-028       CORPORAL       38,736.73         6010-029       CORPORAL       37,616.79         6010-029       CORPORAL       37,616.79         6010-030       CORPORAL       38,736.73         6010-040       CORPORAL       42,146.31         6012-001       CLERK I       24,419.08         6014-002       CLERK II       25,604.89         6014-002       CLERK II       27,922.21         6024-070       CORRECTIONAL OFFICER       34,849.89         6024-071       CORRECTIONAL OFFICER       34,849.89         6024-072       CORRECTIONAL OFFICER       32,854.12         6024-073       CORRECTIONAL OFFICER       39,439.44         6053-001       LICENSED PRACTICAL NURSE       39,439.44         6053-002       LICENSED PRACTICAL NURSE       39,439.44         6053-004       LICENSED PRACTICAL NURSE       39,439.44         6053-004       LICENSED PRACTICAL NURSE       39,439.44         6053-004       LICENSED PRACTICAL NURSE							
6010-025         CORPORAL         38,736.73           6010-026         CORPORAL         36,518.81           6010-027         CORPORAL         37,616.79           6010-028         CORPORAL         38,736.73           6010-027         CORPORAL         37,616.79           6010-029         CORPORAL         37,616.79           6010-030         CORPORAL         42,146.31           6012-001         CLERK I         24,419.08           6014-001         CLERK II         25,604.89           6014-002         CLERK II         27,922.21           6020-001         MAJOR         69,611.93           6024-070         CORRECTIONAL OFFICER         34,849.89           6024-071         CORRECTIONAL OFFICER         32,854.12           6024-071         CORRECTIONAL OFFICER         32,854.12           6024-072         CORRECTIONAL OFFICER         39,439.44           6053-001         LICENSED PRACTICAL NURSE         39,439.44           6053-002         LICENSED PRACTICAL NURSE         39,439.44           6053-004         LICENSED PRACTICAL NURSE         39,439.44           6053-004         LICENSED PRACTICAL NURSE         39,439.44           6053-004         LICENSED PRACTICAL NURSE <td></td> <td></td> <td></td> <td></td> <td></td> <td></td> <td></td>							
6010-026         CORPORAL         36,518.81           6010-027         CORPORAL         37,616.79           6010-028         CORPORAL         38,736.73           6010-029         CORPORAL         37,616.79           6010-029         CORPORAL         37,616.79           6010-029         CORPORAL         37,616.79           6010-020         CORPORAL         37,616.79           6010-020         CORPORAL         42,146.31           6012-001         CLERK I         24,419.08           6014-001         CLERK II         25,604.89           6014-002         CLERK II         27,922.21           6020-001         MAJOR         69,611.93           6024-070         CORRECTIONAL OFFICER         32,854.12           6024-071         CORRECTIONAL OFFICER         32,854.12           6024-072         CORRECTIONAL OFFICER         32,854.12           6024-073         CORRECTIONAL OFFICER         39,903.95           6053-001         LICENSED PRACTICAL NURSE         39,439.44           6053-002         LICENSED PRACTICAL NURSE         39,439.44           6053-003         LICENSED PRACTICAL NURSE         39,439.44           6053-004         LICENSED PRACTICAL NURSE         3							
6010-027       CORPORAL       37,616.79         6010-028       CORPORAL       38,736.73         6010-029       CORPORAL       37,616.79         6010-029       CORPORAL       37,616.79         6010-030       CORPORAL       37,616.79         6010-030       CORPORAL       42,146.31         6012-001       CLERK I       24,419.08         6014-001       CLERK II       25,604.89         6014-002       CLERK II       27,922.21         6020-001       MAJOR       69,611.93         6024-070       CORRECTIONAL OFFICER       32,854.12         6024-071       CORRECTIONAL OFFICER       32,854.12         6024-072       CORRECTIONAL OFFICER       35,903.95         6024-073       CORRECTIONAL OFFICER       39,439.44         6053-001       LICENSED PRACTICAL NURSE       39,439.44         6053-002       LICENSED PRACTICAL NURSE       39,439.44         6053-003       LICENSED PRACTICAL NURSE       39,439.44         6053-004       LICENSED PRACTICAL NURSE       39,439.44         6053-004       LICENSED PRACTICAL NURSE       39,439.44							
6010-028       CORPORAL       38,736.73         6010-029       CORPORAL       37,616.79         6010-030       CORPORAL       42,146.31         6012-001       CLERK I       24,419.08         6014-001       CLERK II       25,604.89         6014-002       CLERK II       27,922.21         6020-001       MAJOR       69,611.93         6024-070       CORRECTIONAL OFFICER       34,849.89         6024-071       CORRECTIONAL OFFICER       32,854.12         6024-072       CORRECTIONAL OFFICER       32,854.12         6024-073       CORRECTIONAL OFFICER       35,903.95         6053-001       LICENSED PRACTICAL NURSE       39,439.44         6053-002       LICENSED PRACTICAL NURSE       39,439.44         6053-004       LICENSED PRACTICAL NURSE       39,439.44         6053-004       LICENSED PRACTICAL NURSE       39,439.44							
6010-029       CORPORAL       37,616.79         6010-030       CORPORAL       42,146.31         6012-001       CLERK I       24,419.08         6014-001       CLERK II       25,604.89         6014-002       CLERK II       27,922.21         6020-001       MAJOR       69,611.93         6024-070       CORRECTIONAL OFFICER       34,849.89         6024-071       CORRECTIONAL OFFICER       32,854.12         6024-072       CORRECTIONAL OFFICER       32,854.12         6024-073       CORRECTIONAL OFFICER       32,854.12         6024-073       CORRECTIONAL OFFICER       39,439.44         6053-001       LICENSED PRACTICAL NURSE       39,439.44         6053-002       LICENSED PRACTICAL NURSE       39,439.44         6053-004       LICENSED PRACTICAL NURSE       39,439.44         6053-004       LICENSED PRACTICAL NURSE       39,439.44						38,736.73	
6012-001       CLERK I       24,419.08         6014-001       CLERK II       25,604.89         6014-002       CLERK II       27,922.21         6020-001       MAJOR       69,611.93         6024-070       CORRECTIONAL OFFICER       34,849.89         6024-071       CORRECTIONAL OFFICER       32,854.12         6024-072       CORRECTIONAL OFFICER       32,854.12         6024-073       CORRECTIONAL OFFICER       32,854.12         6024-073       CORRECTIONAL OFFICER       32,854.12         6024-073       CORRECTIONAL OFFICER       39,439.44         6053-001       LICENSED PRACTICAL NURSE       39,439.44         6053-003       LICENSED PRACTICAL NURSE       39,439.44         6053-004       LICENSED PRACTICAL NURSE       39,439.44						37,616.79	
6014-001       CLERK II       25,604.89         6014-002       CLERK II       27,922.21         6020-001       MAJOR       69,611.93         6024-070       CORRECTIONAL OFFICER       34,849.89         6024-071       CORRECTIONAL OFFICER       32,854.12         6024-072       CORRECTIONAL OFFICER       32,854.12         6024-073       CORRECTIONAL OFFICER       32,854.12         6024-073       CORRECTIONAL OFFICER       39,439.44         6053-001       LICENSED PRACTICAL NURSE       39,439.44         6053-003       LICENSED PRACTICAL NURSE       39,439.44         6053-004       LICENSED PRACTICAL NURSE       39,439.44	6010-030 CORPORAL						
6014-002       CLERK II       27,922.21         6020-001       MAJOR       69,611.93         6024-070       CORRECTIONAL OFFICER       34,849.89         6024-071       CORRECTIONAL OFFICER       32,854.12         6024-072       CORRECTIONAL OFFICER       32,854.12         6024-073       CORRECTIONAL OFFICER       32,854.12         6024-073       CORRECTIONAL OFFICER       35,903.95         6053-001       LICENSED PRACTICAL NURSE       39,439.44         6053-002       LICENSED PRACTICAL NURSE       39,439.44         6053-003       LICENSED PRACTICAL NURSE       39,439.44         6053-004       LICENSED PRACTICAL NURSE       39,439.44	6012-001 CLERK I						
6010-001         MAJOR         69,611.93           6024-070         CORRECTIONAL OFFICER         34,849.89           6024-071         CORRECTIONAL OFFICER         32,854.12           6024-072         CORRECTIONAL OFFICER         32,854.12           6024-073         CORRECTIONAL OFFICER         32,854.12           6024-073         CORRECTIONAL OFFICER         35,903.95           6053-001         LICENSED PRACTICAL NURSE         39,439.44           6053-002         LICENSED PRACTICAL NURSE         39,439.44           6053-003         LICENSED PRACTICAL NURSE         39,439.44           6053-004         LICENSED PRACTICAL NURSE         39,439.44							
6024-070         CORRECTIONAL OFFICER         34,849.89           6024-071         CORRECTIONAL OFFICER         32,854.12           6024-072         CORRECTIONAL OFFICER         32,854.12           6024-073         CORRECTIONAL OFFICER         32,854.12           6024-073         CORRECTIONAL OFFICER         35,903.95           6053-001         LICENSED PRACTICAL NURSE         39,439.44           6053-002         LICENSED PRACTICAL NURSE         39,439.44           6053-003         LICENSED PRACTICAL NURSE         39,439.44           6053-004         LICENSED PRACTICAL NURSE         39,439.44							
6024-071       CORRECTIONAL OFFICER       32,854.12         6024-072       CORRECTIONAL OFFICER       32,854.12         6024-073       CORRECTIONAL OFFICER       35,903.95         6053-001       LICENSED PRACTICAL NURSE       39,439.44         6053-002       LICENSED PRACTICAL NURSE       39,439.44         6053-003       LICENSED PRACTICAL NURSE       39,439.44         6053-004       LICENSED PRACTICAL NURSE       39,439.44							
6024-072       CORRECTIONAL OFFICER       32,854.12         6024-073       CORRECTIONAL OFFICER       35,903.95         6053-001       LICENSED PRACTICAL NURSE       39,439.44         6053-002       LICENSED PRACTICAL NURSE       39,439.44         6053-003       LICENSED PRACTICAL NURSE       39,439.44         6053-004       LICENSED PRACTICAL NURSE       39,439.44							
6024-073       CORRECTIONAL OFFICER       35,903.95         6053-001       LICENSED PRACTICAL NURSE       39,439.44         6053-002       LICENSED PRACTICAL NURSE       39,439.44         6053-003       LICENSED PRACTICAL NURSE       39,439.44         6053-004       LICENSED PRACTICAL NURSE       39,439.44         6053-004       LICENSED PRACTICAL NURSE       39,439.44							
6053-001         LICENSED PRACTICAL NURSE         39,439.44           6053-002         LICENSED PRACTICAL NURSE         39,439.44           6053-003         LICENSED PRACTICAL NURSE         39,439.44           6053-004         LICENSED PRACTICAL NURSE         39,439.44           6053-004         LICENSED PRACTICAL NURSE         39,439.44							
6053-002         LICENSED PRACTICAL NURSE         39,439.44           6053-003         LICENSED PRACTICAL NURSE         39,439.44           6053-004         LICENSED PRACTICAL NURSE         39,439.44						a set of a set of the set of the set	
6053-003         LICENSED PRACTICAL NURSE         39,439.44           6053-004         LICENSED PRACTICAL NURSE         39,439.44							
6053-004 LICENSED PRACTICAL NURSE 39,439.44						a state was a number of and	
						이 옷이 많은 것이 같은 것이 있다. 것이 같은 것이 같은 것이 같은 것이 없다. 것이 같은 것이 없는 것이 없이 않이 없이 않이 없는 것이 없는 것이 없이 않이	
						40,625.26	

	2	014	2015	2015	2016		2016
Account Number	Ac	tuals	Budget	Year End Est.	Recommended	Detail	Appropriated
6053-006	LICENSED PRACTICAL NURSE					38,290.72	
6053-007	LICENSED PRACTICAL NURSE					38,290.72	
6053-008	LICENSED PRACTICAL NURSE					39,439.44	
6054-001	CORRECTIONAL MEDICATION AIDE					28,964.71	
6054-002	CORRECTIONAL MEDICATION AIDE					28,964.71	
6054-003	CORRECTIONAL MEDICATION AIDE					28,121.08	
6055-001	DIRECTOR OF MEDICAL SERVICES					47,366.86	
6056-503	REGISTERED NURSE					20,669.74	
6056-504	REGISTERED NURSE					4,133.95	
6058-001	PSYCHOLOGIST					72,993.71	
6061-001	DIRECTOR OF FOOD SERVICE					40,625.26	
6062-001	ACCOUNTS PAYABLE COORDINATO	R				28,964.71	
6064-001	FOOD SERVICE MANAGER					34,849.89	
6065-002	COOK					28,964.71	
6065-003	COOK					28,121.08	
6065-004	COOK					29,843.10	
6065-005	COOK					28,964.71	

101-32-203-51109 Vacancy Adjustment - Jail

Line Item Detail

-96,014.47

Verenew Detail					00 014 47	-
Vacancy Rate of 2.5%					-96,014.47	
101-32-203-51111 Salary - Part-Time, Jail	43,842	10,609	40,914	39,999		39,999.33
Position Budgets						
6050-501 PRN - RN					21,288.02	
6050-503 PRN - RN					765.82	
6050-504 PRN - RN					2,480.37	
6050-505 PRN - RN					12,401.84	
6051-501 PRN - CM AIDE					765.82	
6052-501 PRN - LPN					765.82	
6052-502 PRN - LPN					765.82	
6052-503 PRN - LPN					765.82	
0032-303 FRN-LFN					705.02	
101-32-203-51115 Grant Overtime - Jail	50,994	30,000	30,000	30,515		30,515.00
101-32-203-51117 Holiday Pay - Jail	77,244	82,400	82,400	85,225		85,225.00
101-32-203-51119 Salary - DSSSF	10,237	9,712	9,991	3,588		3,588.00
101-32-203-51201 FICA - Jail	232,011	251,380	244,207	258,103		275,283.36
101-32-203-51211 LAGERS -Jail	243,615	223,872	206,103	203,321		218,345.81
101-32-203-51221 Group Insurance - Jail	483,239	562,028	513,926	567,203		567,202.56
101-32-203-51301 Worker's Compensation - Jail	86,839	100,028	96,203	91,304		97,403.93
101-32-203-51502 Preemployment/Drug Screening-Jail	6,220	6,000	6,000	6,000		6,000.00
101-32-203-51503 Uniform Allowance - Jail	56,650	50,000	95,000	50,000		70,000.00
Line Item Detail					1 1 1 1 1 1 1 1 1 1 1 1 1 1 1 1 1 1 1	-
As budgeted in 2015. Increase due to increase in employee turnove	r and cost incre	eases.			50,000.00 20,000.00	
Total Salary and Benefits	4,231,012	4,482,909	4,496,054	4,652,432		4,706,850.53
101-32-203-52257 Legal Counsel - Jail	25,318	20,000	43,702	50,000		50,000.00
Line Item Detail						_
As budgeted in 2015.					20,000.00	
Increase in the Legal Counsel line to compense	sate for the incr	ease in Inmate	lawsuites and	numerous per	30,000.00	
101-32-203-52271 Doctor & Medical - Jail	383,834	325,000	371,569	325,000		325,000.00
Total Contractual	409,153	345,000	415,271	375,000		375,000.00

Account Number	2014 Actuals	2015 Budget	2015 Year End Est.	2016 Recommended	Detail	2016 Appropriated
101-32-203-53301 Training & Meetings - Jail Line Item Detail	16,249	16,500	16,500	16,500		36,500.00
As budgeted in 2015. Increase in the training line to compensate fo	r the continuous	s turnover in t	the Jail employe	ees.	16,500.00 20,000.00	
101-32-203-53302 Prisoner Transfer - Jail	6,499	0	0	0		0.00
Total Training and Meetings	22,747	16,500	16,500	16,500		36,500.00
101-32-203-54401 Equipment Repair/Maint Jail	2,953	4,384	0	0		0.00
Total Maintenance	2,953	4,384	0	0		0.00
101-32-203-55501 Office Supplies - Jail	39,548	40,830	40,830	35,000		35,000.00
101-32-203-55551 Janitor & Cleaning Supplies - Jail	138,055	125,000	156,940	125,000		125,000.00
101-32-203-55561 Food - Jail	1,148,201	1,000,000	1,000,000	1,000,000		1,000,000.00
101-32-203-55562 Kitchen Supplies - Jail	24,734	40,000	40,000	30,000		30,000.00
101-32-203-55571 Bedding & Clothing - Jail	0	19,000	19,000	19,000		0.00
101-32-203-55599 Other Supplies - Jail	911	0	0	0		0.00
Total Supplies	1,351,449	1,224,830	1,256,770	1,209,000		1,190,000.00
101-32-203-56611 Capital - Jail	42,360	56,396	56,396	9,285		0.00
Total Capital and Equipment	42,360	56,396	56,396	9,285		0.00
101-32-203-57716 Inmate Claims - Jail	250	500	500	500		500.00
101-32-203-57717 Reciprocity Agreement - Jail Line Item Detail	550,166	650,000	409,606	650,000		450,000.00
Reduce for alternatives to incarceration					450,000.00	
Total Other	550,416	650,500	410,106	650,500		450,500.00
Total Jail	6,610,089	6,780,519	6,651,097	6,912,717		6,758,850.53

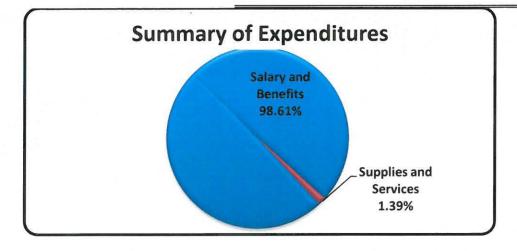
The Auditor keeps accounts of all appropriations expenditures made by the County and Commission. No warrant is drawn or obligation incurred without the Auditor's certification that a sufficient unencumbered balance exists to pay such warrant or obligation. The Auditor audits and examines all accounts, demands, and claims presented for payment against the County, and approves to the County Commission all lawful, true and just accounts, payable out of the county revenue or out of any county funds before payment of a warrant is made. The Auditor keeps a correct account between the County and all county officers.

The Auditor examines all records and settlements made by them for and with County Commission or with each other. The Auditor has, at all reasonable times, access to all books, county records, or papers kept by any county officer or employee.

#### Budget Highlights

- 0.91% of General Fund Budget
- Partial reinstatement of Training and Meetings
- Increase in expense for Office Supplies

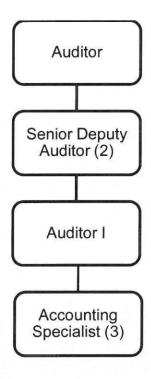
#### 2014 2015 2016 Actuals Estimate Budget \$ 277,509 \$ 294,041 \$ 378,344 Salary and Benefits Supplies and Services: 40,000 Contractual 2,500 4,200 Training and Meetings Maintenance 1,150 1,150 Supplies 846 5.350 Total Supplies and Services: 40,846 3,650 Capital and Equipment Other Grants TOTAL \$ 318,355 \$ 297,691 \$ 383,694



# Personnel Data

	2014 Budget	2015 Budget	2016 Budget
Auditor	1	1	1
Senior Deputy Auditor	2	2	2
Auditor I	0	1	1
Accounting Specialist	3	3	3
Total	6	7	7

# **Organization Chart**



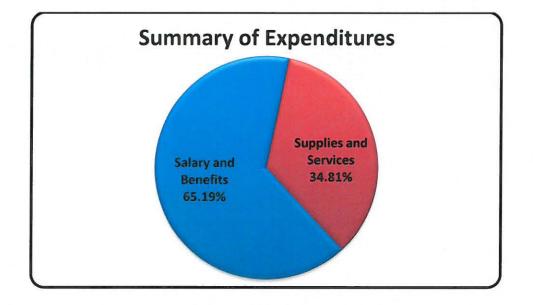
Account Number	2014 Actuals	2015 Budget	2015 Year End Est.	2016 Recommended	Detail	2016 Appropriated
101-11-241-51101 Salary - Auditor	73,866	78,101	78,101	80,312		80,323.00
Position Budgets 4500-001 AUDITOR					80,323.00	
101-11-241-51102 Salary - Reg. Staff, Auditor Position Budgets	145,106	208,974	155,210	221,366		225,651.05
4501-001 SENIOR DEPUTY AUDITOR 4501-002 SENIOR DEPUTY AUDITOR 4502-001 AUDITOR I 4504-002 ACCOUNTING SPECIALIST 4504-003 ACCOUNTING SPECIALIST 4504-004 ACCOUNTING SPECIALIST					48,225.84 51,165.87 34,849.89 33,445.28 28,121.08 29,843.10	
101-11-241-51109 Vacancy Adjustment - Auditor Line Item Detail						-5,083.92
Vacancy Rate of 2%		20512-005		a constant a seco	-5,083.92	
101-11-241-51201 FICA - Auditor	15,692	21,697	17,485	23,078		23,407.01
101-11-241-51211 LAGERS - Auditor	16,861	18,646	14,351	13,423		13,641.83
101-11-241-51221 Group Insurance - Auditor	25,663	41,559	28,450	39,919		39,918.75
101-11-241-51301 Worker's Compensation - Auditor	321	420	443	480		486.47
Total Salary and Benefits	277,509	369,397	294,041	378,577		378,344.19
101-11-241-52253 Independent Audit	40,000	0	0	0		0.00
Total Contractual	40,000	0	0	0		0.00
101-11-241-53301 Training & Meetings - Auditor Line Item Detail	0	2,500	2,500	1,625		3,925.00
Annual Auditors Training AGA Spring Conference AGA Fall Conference Star 12 Webinar Materials The Gathering Conference New Senior Auditor & other staff training needs					450.00 175.00 175.00 200.00 2,300.00 625.00	
101-11-241-53306 Dues & Subscriptions - Auditor	0	0	0	275		275.00
AGA Auditors Association IIA					95.00 25.00 155.00	_
Total Training and Meetings	0	2,500	2,500	1,900		4,200.00
101-11-241-55501 Office Supplies - Auditor Line Item Detail	846	1,150	1,150	1,150		1,150.00
2016 request					1,150.00	
Total Supplies	846	1,150	1,150	1,150		1,150.00
Total Auditor	318,355	373,047	297,691	381,627		383,694.19

The Collector of Revenue prepares and mails tax statements to all persons who own real and/or personal property in Greene County. The Collector collects all taxes due and certifies the amount collected monthly to the County Clerk. The funds are then distributed to the taxing jurisdicitons. The Collector is also responsible for maintaining a list of all delinquent taxes.

### **Budget Highlights**

• 1.35% of General Fund Budget

	 2014 Actuals	E	2015 Stimate		2016 Budget
Salary and Benefits	\$ 269,877	\$	275,279	\$	371,822
Supplies and Services:					
Contractual	168,029		145,999		44,805
Training and Meetings	-		-		-
Maintenance	_		-		-
Supplies	105,707		134,028		153,700
Total Supplies and Services:	273,736		280,027		198,505
Capital and Equipment	-		-		-2
Other	-		-		<del></del>
Grants	-			19	-
TOTAL	\$ 543,613	\$	555,306	\$	570,327



# **Collector of Revenue**

# Personnel Data

	2014 Budget	2015 Budget	2016 Budget
Collector of Revenue	1	1	1
Chief Deputy Collector	1	1	1
Cashier Supervisor	0	0	1
Lead Tax Collection Specialist	1	1	1
Accounting Specialist	1	1	1
Tax Collection Specialist	4	4	4
Total	8	8	9
Organization Chart Collect	eputy		
Tax Collection Specialist I (Tax Maintenance)	Cashier Super	visor	Tax Collection Specialist II
Lead Tax Collection Specialist Specialist	Tax Collecti Specialist		ax Collection Specialist I

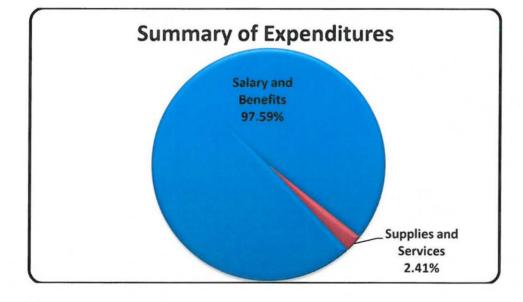
Account Number	2014 Actuals	2015 Budget	2015 Year End Est.	2016 Recommended	Detail	2016 Appropriated
101-11-261-51101 Salary - Collector	73,866	78,101	78,101	80,312		80,323.00
Position Budgets 8000-001 COLLECTOR					80,323.00	
101-11-261-51102 Salary - Reg. Staff, Collector <b>Position Budgets</b>	134,070	184,635	142,677	201,346		204,364.86
8001-001 CHIEF DEPUTY COLLECTOR 8005-001 LEAD TAX COLLECTION SPECIA 8006-001 TAX COLLECTION SPECIALIST 8006-003 TAX COLLECTION SPECIALIST 8006-005 TAX COLLECTION SPECIALIST I 8010-001 TAX COLLECTION SPECIALIST II 8014-001 CASHIER SUPERVISOR					49,672.62 28,121.08 28,742.86 22,364.68 22,364.68 24,134.24 28,964.71	
101-11-261-51109 Vacancy Adjustment - Collector Line Item Detail						-4,604.34
Vacancy Rate of 2%					-4,604.34	
101-11-261-51201 FICA - Collector	15,735	19,945	16,043	21,547		21,778.62
101-11-261-51211 LAGERS - Collector	14,519	20,075	11,097	13,549		13,703.15
101-11-261-51221 Group Insurance - Collector	31,379	53,614	26,956	55,804		55,804.37
101-11-261-51301 Worker's Compensation - Collector	308	431	405	448		452.63
Total Salary and Benefits	269,877	356,801	275,279	373,006		371,822.29
101-11-261-52201 Contract Labor - Collector	138,463	103,605	135,544	40,405		40,405.00
101-11-261-52257 Legal Counsel - Collector	29,566	4,400	10,454	4,400		4,400.00
Total Contractual	168,029	108,005	145,999	44,805		44,805.00
101-11-261-55501 Office Supplies - Collector	5,526	4,500	6,000	4,500		4,500.00
101-11-261-55521 Postage - Collector Line Item Detail	68,492	58,500	58,500	68,000		68,000.00
Price for postage keeps going up.We send out	t an average of	185,000 state	ement per year		68,000.00	_
101-11-261-55525 Print, Insert & Presort Tax Stmts - Co Line Item Detail	7,452	7,000	7,000	7,500		7,500.00
Price of paper, printing, insert and presort has	increased.				7,500.00	
101-11-261-55526 Tax Envelopes - Collector <u>Line Item Detail</u>	6,679	8,500	8,195	8,500		8,500.00
We order an average of 450,000 envelopes for	r our tax seaso	n. Price of pa	aper has increas	sed.	8,500.00	
101-11-261-55527 Tax Receipt Forms - Collector Line Item Detail	2,226	1,000	2,165	2,500		2,500.00
Price of paper has increased. Increase of resid	dents to Greene	e County.			2,500.00	
101-11-261-55528 Tax Statement Forms - Collector Line Item Detail	3,104	3,000	3,458	3,700		3,700.00
Price of paper has increased. We order the sa	ame amount in	2014 - 260,00	00 statements.		3,700.00	
101-11-261-55541 Legal Notice, Title & Recording Fee-C	12,228	8,000	48,711	59,000		59,000.00
Increases are off-set by fees collected for reim	bursement.				59,000.00	
Total Supplies	105,707	90,500	134,028	153,700		153,700.00
Total Collector	543,612	555,306	555,306	571,511		570,327.29

The County Clerk is the chief election official and record-keeper of the County. All actions and meeting minutes for the County Commission are kept by this office. Payroll and retirement functions for all County employees are performed by this office. The office is responsible for reporting assessed values to political subdivisions to assist them in setting their tax rates and also determines tax rates for the County. The Clerk extends all county tax rates to the assessment rolls, delivers the tax books to the Collector and directs distribution of funds as they are collected. The County Clerk also issues liquor licenses, auctioneer applications, notary commissions, provides maps and computerized voter registration information.

#### **Budget Highlights**

- 0.77% of General Fund Budget
- Increase in expenses due to Presidential election year

	2014 Actuals	2015 Estimate	2016 Budget
Salary and Benefits	\$ 265,902	\$ 259,718	\$ 312,128
Supplies and Services:			
Contractual	1,366	2,200	3,000
Training and Meetings	-	200	-
Maintenance		-	-
Supplies	2,561	4,700	4,700
Total Supplies and Services:	3,927	7,100	7,700
Capital and Equipment	4,669	-	6,570
Other	-	-	-
Grants	-	-	-
TOTAL	\$ 274,498	\$ 266,818	\$ 326,398

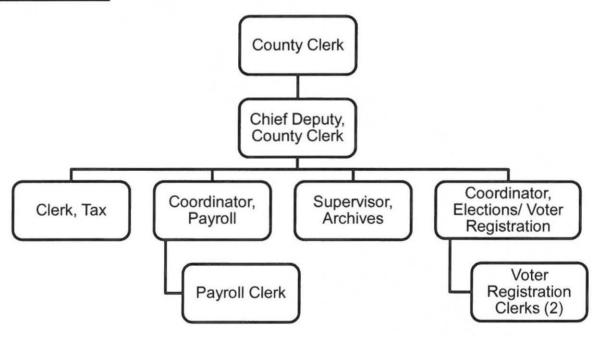


# **County Clerk**

## Personnel Data

	2014 Budget	2015 Budget	2016 Budget
County Clerk	1	1	1
Chief Deputy, County Clerk	1	1	1
Coordinator	1	1	1
Payroll Clerk	1	1	1
Administrative Clerk	1	1	1
Total	5	5	5

# **Organization Chart**



Account Number	2014 Actuals	2015 Budget	2015 Year End Est.	2016 Recommended	Detail	2016 Appropriated
101-11-281-51101 Salary - County Clerk 	73,866	78,101	78,101	80,312		80,323.00
9000-001 COUNTY CLERK					80,323.00	
101-11-281-51102 Salary - Reg. Staff, County Clerk Position Budgets	119,102	126,441	120,791	130,670		133,678.32
9001-001 CHIEF DEPUTY 9002-001 COORDINATOR, PAYROLL & RE 9006-001 PAYROLL CLERK 9009-001 ADMINISTRATIVE CLERK	TIREM				52,703.04 30,402.32 26,856.59 23,716.37	
101-11-281-51111 Salary - Part-Time County Clerk Position Budgets	15,548	11,773	11,773	15,446	- 1 - 11	15,445.91
9006-501 PAYROLL CLERK, PART TIME					15,445.91	
101-11-281-51115 Salary - Election Services Overtime Line Item Detail	2,803	0	1,051	22,000		22,000.00
Request based on staff overtime worked in 20	008 presidential	election year	r.		22,000.00	
101-11-281-51201 FICA - County Clerk	15,972	16,384	16,281	17,322		19,235.71
101-11-281-51211 LAGERS - County Clerk	15,008	10,600	9,259	10,318		11,594.28
101-11-281-51221 Group Insurance - County Clerk	23,264	26,639	22,128	29,451		29,451.02
101-11-281-51301 Worker's Compensation - County Cle	339	390	334	360		399.78
Total Salary and Benefits	265,902	270,328	259,718	305,880		312,128.02
101-11-281-52257 Legal Counsel - County Clerk <u>Line Item Detail</u> Expected expense due to high profile, high integration of the second	1,366	500	2,200	3,000	3 000 00	3,000.00
					3,000.00	
Total Contractual	1,366	500	2,200	3,000		3,000.00
101-11-281-53306 Dues & Subscriptions - County Clerk	0	200	0	0		0.00
Total Training and Meetings	0	200	0	0		0.00
101-11-281-55501 Office Supplies - County Clerk	2,561	4,700	4,700	4,700		4,700.00
Total Supplies	2,561	4,700	4,700	4,700		4,700.00
101-11-281-56611 Capital - County Clerk <u>Line Item Detail</u>	4,669	0	0	6,570		6,570.00
Bizhub 364E Copier. Current copier will not su Replace voter registration printer. HP LaserJe		olume needs	of next year.		4,670.00 1,900.00	
Total Capital and Equipment	4,669	0	0	6,570		6,570.00
Total County Clerk	274,499	275,728	266,618	320,150		326,398.02

The Elections department prepares and manages elections for all political subdivisions when they hold an election where part or all of their boundaries fall within the County. This includes ballot preparation, all public election notices, absentee voting, testing of election equipment and training up to 500 election judges during major elections.

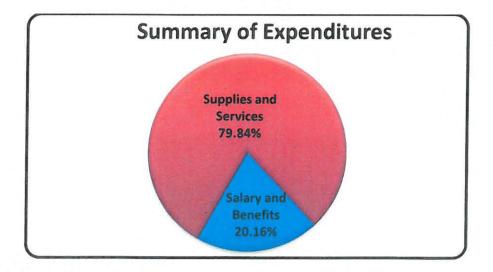
The Voter Registration Department maintains paper and computerized records for more than

180,000 County voters. A biennial canvass of all voters is conducted in even numbered years. This department verifies signatures for petitions, enters voter history after each election and supplies and train deputy registrars at over 100 satellite locations throughout the County.

## **Budget Highlights**

- 2.04% of General Fund Budget
- Increase in expenses due to 2016 Presidential election

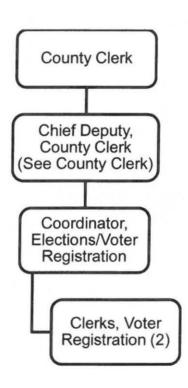
	 2014 Actuals	E	2015 Estimate	 2016 Budget
Salary and Benefits	\$ 73,092	\$	94,423	\$ 173,772
Supplies and Services:				
Contractual	113,014		16,192	216,600
Training and Meetings			-	-
Maintenance	-		-	-
Supplies	413,496		6,000	471,778
Total Supplies and Services:	526,510	14	22,192	688,378
Capital and Equipment	-			_
Other	0 <del></del> .		-	_
Grants	-		-	
TOTAL	\$ 599,602	\$	116,615	\$ 862,150



## Personnel Data

	2014 Budget	2015 Budget	2016 Budget
Coordinator	0	1	1
Clerk	2	2	2
Total	2	2	3

## **Organization Chart**



Account Number	2014 Actuals	2015 Budget	2015 Year End Est.	2016 Recommended	Detail	2016 Appropriated
101-11-282-51102 Salary - Election & Voter Reg	41,276	64,829	57,185	76,454		78,056.36
Position Budgets9004-001COORDINATOR, ELECTIONS9103-002CLERK, VOTER REGISTRATION9103-004CLERK, VOTER REGISTRATION					31,314.39 23,025.60 23,716.37	
101-11-282-51109 Vacancy Adjustment-Election & Voter R 	leg					-8,793.05
Vacancy Rate of 10%					-8,793.05	
101-11-282-51111 Salary - Part-Time, Election & Voter F Line Item Detail	10,030	17,972	15,568	14,441		17,970.00
Increase in hours listed in EDEN Position Budgets					3,528.68	
9099-510 CLERK, PT 9099-515 CLERK, PT					10,822.03 3,619.29	
101-11-282-51112 Salary - Temporary, Election & Voter Line Item Detail	6,949	0	292	10,939		24,146.96
Increase in hours for absentee voting <b>Position Budgets</b>					13,208.09	
9099-501 CLERK, PT 9099-502 CLERK, PT 9099-503 CLERK, PT 9099-504 CLERK, PT					2,714.47 2,763.07 3,619.29 1,842.05	
101-11-282-51115 Salary - Election Overtime Line Item Detail	2,217	1,500	1,500	29,500		29,500.00
Staff overtime for election/voter registration du	ties.				29,500.00	
101-11-282-51201 FICA - Election & Voter Reg	4,588	6,966	6,490	7,790		11,450.01
101-11-282-51211 LAGERS - Election & Voter Reg	2,600	4,716	3,263	3,725		6,165.22
101-11-282-51221 Group Insurance - Election & Voter R	5,256	14,373	9,996	15,038		15,038.10
101-11-282-51301 Worker's Compensation - Election & V	176	204	130	162		237.96
Total Salary and Benefits	73,092	110,560	94,423	158,049		173,771.56
101-11-282-52201 Judges & Clerks - Election Line Item Detail	99,625	0	0	130,000		130,000.00
Judges & Clerks for August and November					130,000.00	
101-11-282-52202 Custodians-Polling Places - Election Line Item Detail	699	0	0	1,000		1,000.00
Custodians for polling places August and Nove	mber				1,000.00	
101-11-282-52203 Contract Services - Election Line Item Detail	6,924	0	2,592	65,900		65,900.00
Temp employees for canvass, petitions and vo	ter registration				65,900.00	
101-11-282-52265 Rent-Polling Places - Election Line Item Detail	5,766	0	0	6,200		6,200.00
Polling place rent August & November elections	S				6,200.00	
101-11-282-52931 Canvass - Election & Voter Reg Line Item Detail	0	13,600	13,600	13,500		13,500.00
2016 Canvass cost for programming & printing					13,500.00	
Total Contractual	113,014	13,600	16,192	216,600		216,600.00
101-11-282-55501 Office Supplies - Election	548	0	0	8,400		8,400.00
Election specific office supplies and printing.					8,400.00	

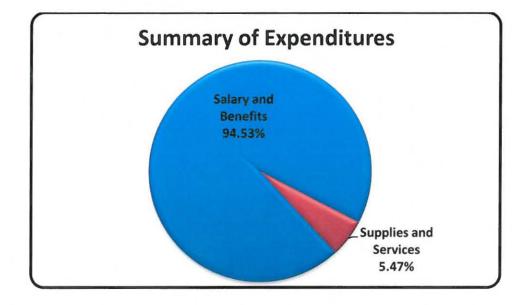
Account Number	2014 Actuals	2015 Budget	2015 Year End Est.	2016 Recommended	Detail	2016 Appropriated
101-11-282-55507 Election Supplies - Election	341,740	0	0	378,000		378,000.00
Line Item Detail Election supplies for August & November elec	tions				378,000.00	
101-11-282-55521 Postage - Election & Voter Reg Line Item Detail	28,823	6,000	6,000	45,000		45,000.00
Postage voter registration + canvass postage.					45,000.00	
101-11-282-55524 Voter Registration Cards - Election Line Item Detail	11,428	0	0	1,768		1,768.00
2-up Voter ID cards 4-up ID Verification cards Voter Return Confirmation Notices					1,035.00 343.00 390.00	
101-11-282-55541 Legal Notices - Election & Voter Reg Line Item Detail	18,463	0	0	18,500		18,500.00
Legal notices for August & November election					18,500.00	
101-11-282-55585 Delivery Supplies - Election & Voter F Line Item Detail	12,494	0	0	20,110		20,110.00
Delivery of voting machines, ballots & supplies	to polls. Aug	ust & Novemb	per election. A	n extra delivery	20,110.00	
Total Supplies	413,496	6,000	6,000	471,778		471,778.00
Total Election & Voter Reg	599,603	130,160	116,615	846,427		862,149.56

The Greene County Archives and Records Center stores city and County records and preserve historical documents pertaining to the County. They assist historical researchers and genealogists in their research as well as doing their own research specific to historical events in the County.

### **Budget Highlights**

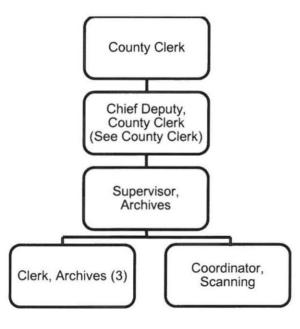
• 0.43% of General Fund Budget

	2014 Actuals	2015 Estimate	2016 Budget	
Salary and Benefits	\$ 154,982	\$ 164,001	\$ 172,767	
Supplies and Services:				
Contractual		-	_	
Training and Meetings		-	-	
Maintenance	-	-	-	
Supplies	4,690	10,000	10,000	
Total Supplies and Services:	4,690	10,000	10,000	
Capital and Equipment	-		-	
Other	-	-	-	
Grants	-		-	
TOTAL	\$ 159,672	\$ 174,001	\$ 182,767	



#### Personnel Data

	2014 Budget	2015 Budget	2016 Budget
Supervisor, Archives	1	1	1
Scanning Coordinator	1	1	1
Clerk	2	2	2
Clerk - PT	1	1	1
Total	5	5	5



Account Number	2014 Actuals	2015 Budget	2015 Year End Est.	2016 Recommended	Detail	2016 Appropriated
101-11-283-51103 Salary - Reg. Staff, Archives Position Budgets	105,912	112,658	112,658	117,452		120,695.29
9007-001 SUPERVISOR, ARCHIVES 9008-001 CLERK, ARCHIVES 9008-002 CLERK, ARCHIVES 9010-001 SCANNING COORDINATOR					39,155.03 24,419.08 24,419.08 32,702.11	_
101-11-283-51111 Salary - Part-Time, Archives Position Budgets	7,236	7,957	7,957	7,807		7,806.53
9008-502 CLERK, ARCHIVES, PT					7,806.53	
101-11-283-51201 FICA - Archives	8,622	9,173	9,173	9,582		9,830.39
101-11-283-51211 LAGERS - Archives	8,155	7,210	7,210	5,990		6,155.46
101-11-283-51221 Group Insurance - Archives	24,877	26,796	26,796	28,075		28,075.21
101-11-283-51301 Worker's Compensation - Archives	179	207	207	199		204.31
Total Salary and Benefits	154,982	164,001	164,001	169,105		172,767.19
101-11-283-55586 Supplies - Archives Line Item Detail	4,690	10,000	10,000	10,000		10,000.00
Supplies including record restoration materials.					10,000.00	
Total Supplies	4,690	10,000	10,000	10,000		10,000.00
Total Archives	159,672	174,001	174,001	179,105		182,767.19

The Greene County Public Administrator is appointed by the Probate Court to serve primarily three types of cases: 1) Guardian and/or conservator for mentally incapacitated and disabled persons; 2) personal representative of deceased estates; 3) conservator of minor estates. The majority of appointments are for guardian and/or conservator for mentally incapacitated and/or disabled persons.

The Public Administrator is often appointed for mentally incapacitated individuals when there are no family members that are willing, or available to suitably serve. Guardianship (personal decisions) and conservatorship (financial decisions) can be an overwhelming responsibility for a relative. The Public Administrator may also be appointed in cases where physical or financial abuse has occurred to a mentally challenged person.

The major responsibilities of the guardian/conservator will include: a) client advocay; b) surraogate decision making; c)subsituted judgement (especially in the area of medical care); d) cooridination and monitor of sevices; and e) financial planner and manger.

The mission of the Greene County Public Administrator's office is that the Public Administrator and all employees shall work toward improving the quality of life of persons under guardianship while protecting the ward's (person under guardianship) dignity and self-respect. The ward's right to self-determination shall be observed whenever possible and his/her growth shall be encouraged through his/her increased participation decision-making. Further. if appointed in conservator, the Public Administrator and staff shall make every effort to protect and preserve the client assets, maximize his/her benefits and keep accurate estate accountying records.

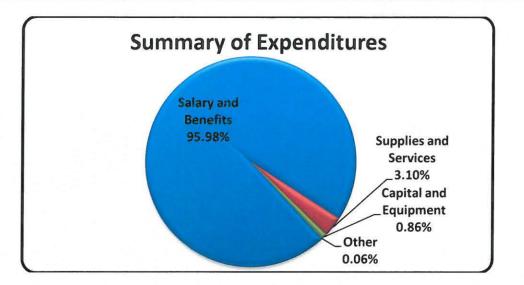
The Public Administrator and staff shall follow the National Guardianship Association's Code of Ethics and Standards of Practice. Special emphasis is put on continuing education and training so the Public Administrator and staff can be better prepared to access, coordinate, and monitor appropriate services for the wards.

#### **Budget Highlights**

• 1.10% of General Fund Expenditures

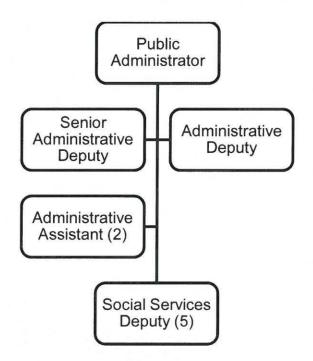
	2014 Actuals	2015 Estimate	2016 Budget
Salary and Benefits	\$ 371,012	\$ 393,525	\$ 445,512
Supplies and Services:			
Contractual	1,921	1,860	2,000
Training and Meetings	7,060	7,900	7,900
Maintenance			-
Supplies	3,299	5,464	4,500
Total Supplies and Services:	12,280	15,224	14,400
Capital and Equipment	-	5,800	3,974
Other	-	300	300
Grants	-	-0	-
TOTAL	\$ 383,292	\$ 414,849	\$ 464,186
			and the factor of the substrate of the

# **Public Administrator**



#### Personnel Data

	2014 Budget	2015 Budget	2016 Budget
Public Administrator	1	1	1
Senior Administrator Deputy	1	1	1
Social Service Deputy	4	4	5
Administrative Deputy	1	1	1
Administrative Assistant	2	2	2
Total	9	9	10

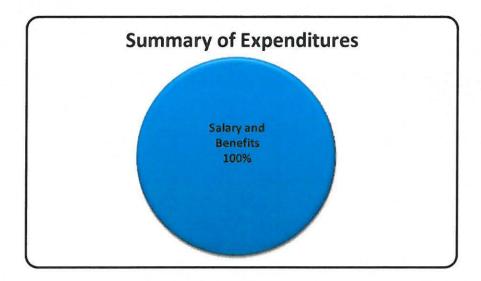


Account Number	2014 Actuals	2015 Budget	2015 Year End Est.	2016 Recommended	Detail	2016 Appropriated
101-24-301-51101 Salary - Public Administrator <b>Position Budgets</b>	73,866	78,106	78,096	80,312		80,323.00
3400-001 PUBLIC ADMINISTRATOR					80,323.00	
101-24-301-51102 Salary - Reg. Staff, Public Adm Position Budgets	202,737	214,098	217,939	225,992		260,892.84
<ul> <li>3401-001 SENIOR ADMINISTRATIVE DEPU</li> <li>3403-001 ADMINISTRATIVE DEPUTY</li> <li>3404-001 SOCIAL SERVICE DEPUTY</li> <li>3404-003 SOCIAL SERVICE DEPUTY</li> <li>3404-004 SOCIAL SERVICE DEPUTY</li> <li>3404-005 SOCIAL SERVICE DEPUTY</li> <li>3405-001 ADMIN ASSISTANT/RECEPTION</li> <li>3405-002 ADMIN ASSISTANT/RECEPTION</li> </ul>	IIST				36,979.97 29,843.10 29,843.10 29,843.10 29,843.10 28,964.71 28,121.08 24,419.08 23,035.62	
101-24-301-51109 Vacancy Adjustment-Public Administra	tor					-8,816.87
Vacancy Rate of 3%					-8,816.87	
101-24-301-51201 FICA - Public Administrator	20,778	22,154	22,139	23,432		26,103.01
101-24-301-51211 LAGERS - Public Administrator	20,447	18,839	17,997	15,622		16,679.03
101-24-301-51221 Group Insurance - Public Administrate	49,547	55,675	53,217	58,285		63,770.82
101-24-301-51301 Worker's Compensation - Public Adm	3,639	4,204	4,138	4,015		6,560.79
Total Salary and Benefits	371,013	393,076	393,525	407,659		445,512.62
101-24-301-52225 Communications - Public Administrate <u>Line Item Detail</u> Telephone, fax & cell phone charges	1,921	2,000	1,860	2,000	2,000.00	2,000.00
Total Contractual	1,921	2,000	1,860	2,000	2,000.00	2,000.00
	1,021	2,000	1,000	2,000		2,000.00
101-24-301-53301 Training & Meetings-Public Administra	897	1,400	1,400	1,400		1,400.00
101-24-301-53312 Ward Travel Exp - Public Administrate	6,163	6,500	6,500	6,500		6,500.00
Total Training and Meetings	7,060	7,900	7,900	7,900		7,900.00
101-24-301-55501 Office Supplies - Public Administrator	3,299	4,500	4,500	4,500		4,500.00
101-24-301-55575 Ward Expense - Pub Admin			964	0		0.00
Total Supplies	3,299	4,500	5,464	4,500		4,500.00
101-24-301-56611 Capital - Public Administrator	0	2,639	5,800	0		3,974.00
Copier for Upstairs Desk & Chair for new position					2,574.00 1,400.00	
Total Capital and Equipment	0	2,639	5,800	0		3,974.00
101-24-301-57799 Other Expense	0	300	300	300		300.00
Total Other	0	300	300	300		300.00
Total Public Administrator	383,292	410,415	414,849	422,359		464,186.62

The Recorder of Deeds records all legal transactions relating to real estate; issues marriage licenses; processes state and federal tax liens; and maintains subdivision plats, surveys and military discharges.

# Summary of Expenditures

	2014 Actuals	2015 Estimate	2016 Budget
Salary and Benefits	\$ 335,767	\$ 335,786	\$ 405,605
Supplies and Services:			
Contractual	-	-	-
Training and Meetings		-	
Maintenance		-	-
Supplies		Η.	1 <del>.</del>
Total Supplies and Services:	-	-	-
Capital and Equipment		-	-
Other	-	-	-
Grants			
TOTAL	\$ 335,767	\$ 335,786	\$ 405,605

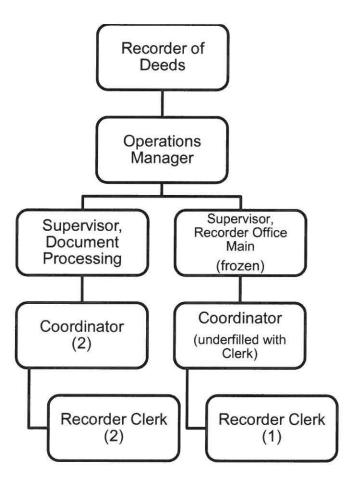


# **Budget Highlights**

0.96% of General Fund Budget

#### Personnel Data

	2014 Budget	2015 Budget	2016 Budget
Recorder of Deeds	1	1	1
Operations Manager	0	1	1
Coordinator	3	3	3
Supervisor	2	1	1
Recording Clerk	3	3	3
Total	9	9	9



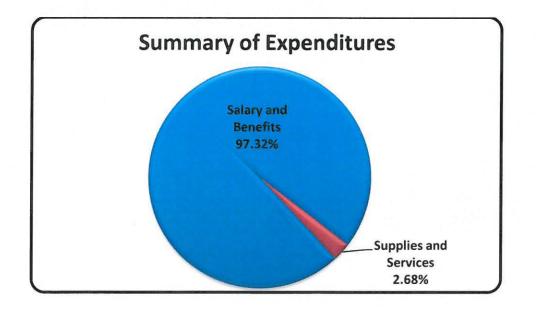
Account Number	2014 Actuals	2015 Budget	2015 Year End Est	2016 Recommended	Detail	2016 Appropriated
		•			Detan	
101-11-321-51101 Salary - Recorder	73,866	78,101	78,101	80,312		80,323.00
Position Budgets						
7500-001 RECORDER					80,323.00	
101-11-321-51102 Salary - Reg. Staff, Recorder	183,576	198,304	184,444	229,808		235,944.86
Position Budgets						
7501-001 OPERATIONS MANAGER					49,672.62	
7502-001 RECORDER CLERK					24,419.08	
7502-002 RECORDER CLERK					23,716.37	
7502-003 RECORDER CLERK					23,025.60	
7504-002 COORDINATOR, RECORDER'S	OFFICE				28,503,56	
7504-003 COORDINATOR, RECORDER'S	OFFICE				23,716.37	
7504-004 COORDINATOR, RECORDER'S	OFFICE				28,503.56	
7505-001 SUPERVISOR, RECORDER'S OF	FFICE				34,387.71	
101-11-321-51109 Vacancy Adjustment - Recorder  Line Item Detail Vacancy Rate of 1%					-2.657.92	-2,657.92
The second state of the second state of the second states and the second states of the second states of the second states and the second states of the secon						
101-11-321-51201 FICA - Recorder	19,163	21,229	19,132	23,724		24,194.49
101-11-321-51211 LAGERS - Recorder	19,583	18,219	15,551	15,665		15,978.45
101-11-321-51221 Group Insurance - Recorder	39,151	49,035	38,063	51,320		51,319.76
101-11-321-51301 Worker's Compensation - Recorder	428	495	495	493		502.83
Total Salary and Benefits	335,767	365,383	335,786	401,323		405,605.47
Total Recorder	335,767	365,383	335,786	401,323		405,605.47

The Greene County Treasurer's office primarily works with the County's Officeholders and employees. The Greene County Treasurer is responsible for distribution of payments as the final signatory, keeping records of banking activities, and investment of available funds. The Treasurer keeps detailed, accurate records of county revenue, manages investments, and analyzes cash flow.

#### **Budget Highlights**

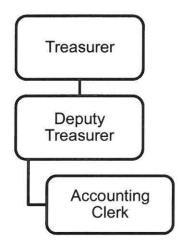
• 0.45% of General Fund Budget

	2014 Actuals	2015 Estimate	2016 Budget
Salary and Benefits	\$ 170,868	\$ 179,255	\$ 186,380
Supplies and Services:			
Contractual	-	1,711	1,000
Training and Meetings	300	1,005	1,375
Maintenance	-		7.
Supplies	1,514	2,290	2,765
Total Supplies and Services:	1,814	5,006	5,140
Capital and Equipment	÷		-
Other	-	-	-
Grants	-	-	-
TOTAL	\$ 172,682	\$ 184,261	\$ 191,520



# Personnel Data

	2014 Budget	2015 Budget	2016 Budget
Treasurer	1	1	1
Deputy Treasurer	1	1	1
Accounting Clerk	1	1	1
Total	3	3	3



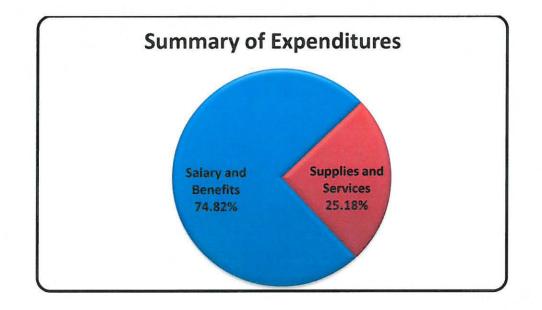
Account Number	2014 Actuals	2015 Budget	2015 Year End Est.	2016 Recommended	Detail	2016 Appropriated
101-11-341-51101 Salary - Treasurer Position Budgets	73,866	78,101	78,092	80,312		80,323.00
8500-001 TREASURER					80,323.00	
101-11-341-51102 Salary - Reg. Staff, Treasurer <b>Position Budgets</b>	58,489	61,901	61,874	64,152		66,006.08
8501-001 DEPUTY TREASURER/ACCOUN 8502-001 ACCOUNTING CLERK	TANT				36,162.98 29,843.10	
101-11-341-51201 FICA - Treasurer	9,932	10,515	10,530	11,052		11,194.17
101-11-341-51211 LAGERS - Treasurer	10,191	8,960	8,958	7,368		7,462.78
101-11-341-51221 Group Insurance - Treasurer	18,201	19,787	19,585	21,162		21,161.63
101-11-341-51301 Worker's Compensation Treasurer	189	219	216	230		232.65
Total Salary and Benefits	170,868	179,483	179,255	184,275		186,380.31
101-11-341-52257 Legal Counsel - Treasurer Line Item Detail	0	0	1,711	1,000		1,000.00
Misc legal consultations for complicated uncla	imed funds situ	uations			1,000.00	
Total Contractual	0	0	1,711	1,000		1,000.00
101-11-341-53301 Training & Meetings - Treasurer Line Item Detail	300	1,723	1,005	1,375		1,375.00
Registration for mandatory County Trs Assoc i Lodging for mandatory meeting above Mileage for mandatory meeting above Trs Assoc business trip to Jeff City Assocation of Government Accountants meeti Other off-site training opportunities for staff		ars			400.00 275.00 150.00 100.00 250.00 200.00	
Total Training and Meetings	300	1,723	1,005	1,375		1,375.00
101-11-341-55501 Office Supplies - Treasurer	809	1,328	1,423	1,890		1,890.00
Line Item Detail General Services supplies and printing Information Systems billings, toner & supplies Misc unidentified items Adding Machine - Replacecalculator (printing r Floor Mat - mat brittle and cracking all over Standing Desk - Varidesk Low Volume, Cross Cut Document Shredder	nechanism sor	netimes does	not work)		600.00 540.00 100.00 75.00 100.00 400.00 75.00	
101-11-341-55506 Banking Supplies - Treasurer	705	975	868	875		875.00
Line Item Detail Accounts Payable Check stock Operating Check Stock Scanner Cleaning Kit Other Fees and supplies	9-191 - 11 H				600.00 150.00 75.00 50.00	
Total Supplies	1,514	2,303	2,290	2,765		2,765.00
Total Treasurer	172,682	183,509	184,262	189,415		191,520.31

The County Commission is empowered by the statutes of Missouri to act as the governing body of the County. The Commission sets the county budget, votes on zoning cases and overses administrative areas which serve all county offices.

#### **Budget Highlights**

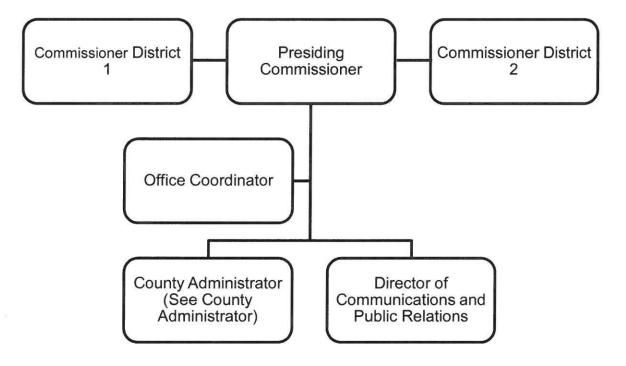
- 1.05% of General Fund Budget
- Reinstatement of Training and Meetings
- Restore Dues and Subscriptions

	2014 Actuals	2015 Estimate	2016 Budget
Salary and Benefits	\$ 307,099	\$ 317,084	\$ 332,274
Supplies and Services:			
Contractual	72,983	72,800	85,000
Training and Meetings	-	4,500	12,000
Maintenance	-	-	2
Supplies	2,913	4,800	14,800
Total Supplies and Services:	75,896	82,100	111,800
Capital and Equipment	-	6,471	-
Other	-		
Grants	-		-
TOTAL	\$ 382,995	\$ 405,655	\$ 444,074



### Personnel Data

	2014 Budget	2015 Budget	2016 Budget
Presiding Commissioner	1	1	1
Associate Commissioner	2	2	2
Office Coordinator	1	1	1
Total	4	4	4



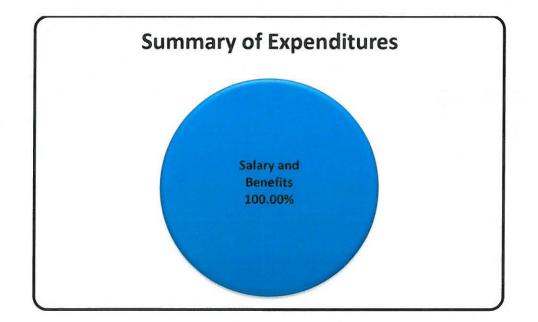
Account Number	2014 Actuals	2015 Budget	2015 Year End Est.	2016 Recommended	Detail	2016 Appropriated
101-11-401-51101 Salary - Commissioners Position Budgets	217,598	230,303	230,351	236,844		236,969.00
1000-001 PRESIDING COMMISSIONER 1100-001 ASSOCIATE COMMISSIONER 1100-002 ASSOCIATE COMMISSIONER					80,323.00 78,323.00 78,323.00	
101-11-401-51102 Salary - Reg.Staff, County Commissic Position Budgets	30,448	32,425	32,396	33,835		34,849.89
1001-001 OFFICE COORDINATOR					34,849.89	
101-11-401-51201 FICA - County Commission	17,677	19,458	19,421	20,707		20,794.14
101-11-401-51211 LAGERS - County Commission	19,099	14,318	13,724	13,805		13,862.76
101-11-401-51221 Group Insurance, County Commission	21,799	15,832	20,137	24,866		24,866.35
101-11-401-51301 Worker's Compensation - Commissio	395	456	405	430		432.16
101-11-401-51501 Retiree Recognition - County Commis Line Item Detail	83	0	650	500		500.00
Service Awards/Retiree Recognition					500.00	
Total Salary and Benefits	307,099	312,792	317,084	330,987		332,274.30
101-11-401-52257 Legal Counsel - County Commission <u>Line Item Detail</u>	72,983	75,000	72,800	75,000	10,000,00	85,000.00
Increase in hourly fee					10,000.00	
Total Contractual	72,983	75,000	72,800	75,000		85,000.00
101-11-401-53301 Training & Meetings - County Commis	0	4,500	4,500	9,500		9,500.00
Training Increase and meeting costs					9,500.00	
101-11-401-53306 Dues & Subscriptions-County Commi Line Item Detail	0	0	0	2,500		2,500.00
Restore subscriptions					2,500.00	
Total Training and Meetings	0	4,500	4,500	12,000		12,000.00
101-11-401-55501 Office Supplies - County Commission	2,913	4,800	4,800	4,800		14,800.00
Total Supplies	2,913	4,800	4,800	4,800		14,800.00
101-11-401-56611 Capital - County Commission	0	6,500	6,471	0		0.00
Total Capital and Equipment	0	6,500	6,471	0		0.00
Total County Commission	382,994	403,592	405,655	422,787		444,074.30

The Public Information Officer plans, coordinates, and manages the activities of the county's public information program which includes the marketing efforts of the county, dissemination of information to the public and the media concerning the county's programs, policies, issues and special events, under the direction of County Commission.

# **Budget Highlights**

- 0.12% of General Revenue Budget
- Reinstatement of Department

		2014 Actuals	E	2015 stimate	E	2016 Budget
Salary and Benefits	\$	-	\$	-	\$	51,996
Supplies and Services:						
Contractual						-
Training and Meetings		-		-		-
Maintenance		÷		-		-
Supplies	<u></u>	-				-
Total Supplies and Services:		-		-		-
Capital and Equipment				-		_
Other				-		-
Grants		-		-		51,996
TOTAL	\$	51,996	\$	51,996	\$	51,996



# Personnel Data

	2014	2015	2016
	Budget	Budget	Budget
Director of Communications &			
Public Relations	0	0	1
Total	0	0	1

# **Organization Chart**

(See Commission)

Account Number	2014 Actuals	2015 Budget Yea	2015 2 ar End Est. Recor	2016 mmended	Detail	2016 Appropriated
101-12-402-51102 Salary - Public Information Officer <u>Position Budgets</u>	0	0	0	0		44,644.08
1013-001 DRECTOR OF COMMUNICATION 101-12-402-51109 Vacancy Adjustment - PIO <i>Line Item Detail</i>	S AND PUBLI	C RELATIONS			44,644.08	-2,991.63
Vacancy Rate of 5.4%	1	89.1		1927 10 x2m 2m	-2,991.63	
101-12-402-51201 FICA - Public Information Officer	0	0	0	0		3,591.53
101-12-402-51211 LAGERS - Public Information Officer	0	0	0	0		1,187.83
101-12-402-51221 Group Insurance - Public Information	0	0	0	0		5,485.77
101-12-402-51301 Worker's Compensation - PIO				0		78.64
Total Salary and Benefits	0	0	0	0		51,996.22
Total Public Info. Officer	0	0	0	0		51,996.22

# **Budget Office**

### **Program Description**

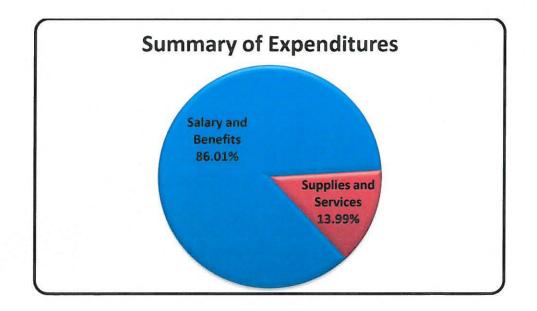
The Budget Office's primary responsibilities include budget preparation, legislative activities and economic development activities. The Budget Office strives to maintain a fair and balance approach to budget development.

#### **Summary of Expenditures**

### **Budget Highlights**

- .37% of General Fund Budget
- Reinstatement of Training and Meetings

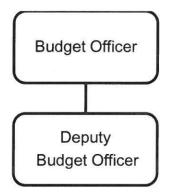
	2014 Actuals	2015 Estimate	2015 Budget
Salary and Benefits	\$ 109,298	\$ 122,767	\$ 134,536
Supplies and Services:			
Contractual	37,855	2,920	15,420
Training and Meetings		774	6,460
Maintenance	- 1		-
Supplies	-	-	
Total Supplies and Services:	37,855	3,694	21,880
Capital and Equipment	-	-	-
Other		÷	Ξ.
Grants	-	-	-
TOTAL	\$ 147,153	\$ 126,461	\$ 156,416



# **Budget Office**

# Personnel Data

	2014 Budget	2015 Budget	2016 Budget
Budget Officer	1	1	1
Deputy Budget Officer	1	1	1
Total	2	2	2



Account Number	2014 Actuals	2015 Budget	2015 Year End Est.	2016 Recommended	Detail	2016 Appropriated
101-12-411-51102 Salary - Budget Office Position Budgets	90,534	94,104	100,829	102,101		105,164.52
1003-001 BUDGET OFFICER 1005-001 DEPUTY BUDGET OFFICER					62,584.86 42,579.66	
101-12-411-51201 FICA - Budget Office	6,917	7,728	7,042	7,976		9,018.18
101-12-411-51211 LAGERS - Budget Office	6,720	6,471	5,633	5,207		5,687.75
101-12-411-51221 Group Insurance - Budget Office	4,973	7,777	9,119	14,488		14,488.04
101-12-411-51301 Worker's Compensation - Budget Offi	153	177	145	162		177.43
Total Salary and Benefits	109,298	116,257	122,767	129,935		134,535.92
101-12-411-52269 Strafford - TIF	10,435	0	0	0		0.00
101-12-411-52913 Dues - Economic Development Line Item Detail	420	2,920	2,920	420		15,420.00
DOR Sales Tax Fees SBDC Fee					420.00 15,000.00	
101-12-411-52915 Legislative Services - Budget Office	27,000	0	0	0		0.00
Total Contractual	37,855	2,920	2,920	420		15,420.00
101-12-411-53301 Training & Meetings - Budget Office Line Item Detail	0	1,550	774	460		6,460.00
AGFA memberships and Meetings Good Morning Springfield EDEN Conference					310.00 150.00 6,000.00	_
Total Training and Meetings	0	1,550	774	460		6,460.00
Total Budget	147,153	120,727	126,461	130,815		156,415.92

The purpose of the Human Resources Department is to work in partnership with Officeholders and Department Heads to provide programs and services that create a work environment of employee involvement and empowerment within the Greene County campus. Our values of employee appreciation, open communication, continuous improvement, teamwork, and achieving results are woven into every aspect of our Human Resources Department.

The Human Resources Department is responsible for recruitment and selection, orientation and development, salary administration, insurance and fringe benefits, equal employment/affirmative action, personnel records and transaction, employee safety and health, workers' compensation, labor contract negotiations, grievance processing, leave records, training, policy and procedures development and other employee and labor related functions.

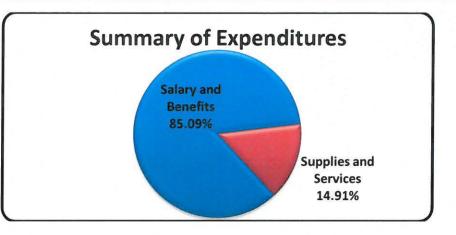
The Human Resources Department serves as consultants to managers and supervisors in handling corrective action, staff development, and employee relations issues on a daily basis.

#### **Budget Highlights**

- 0.58% of General Fund Budget
- Increase in Wellness Program to reduce premium with MPR
- SHRM dues and continued training for HR staff
- Increase in Pre-employment drug screenings

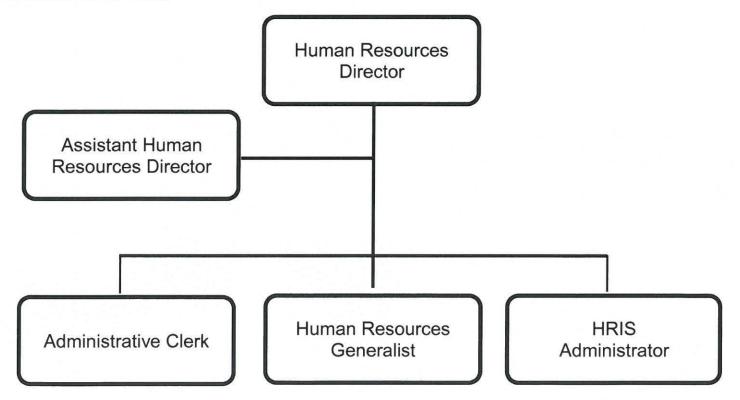
#### 2014 2015 2016 Budget Actuals Estimate Salary and Benefits \$ 140,293 \$ 187,330 \$ 207,550 Supplies and Services: Contractual 9.869 19,150 33,460 Training and Meetings 108 1,100 1,917 Maintenance \_ 391 800 1,000 Supplies 36.377 Total Supplies and Services: 10,368 21,050 Capital and Equipment Other Grants 150,661 \$ 208,380 \$ 243,927 TOTAL \$

# Human Resources



### Personnel Data

	2014 Budget	2015 Budget	2016 Budget
Human Resources Director	1	1	1
Assistant Human Resources Director	1	1	1
HRIS Administrator	0	0	1
Administrative Clerk	0	0	1
Generalist	1	1	1
Total	3	3	5



Account Number	2014 Actuals	2015 Budget	2015 Year End Est.	2016 Recommended	Detail	2016 Appropriated
101-12-412-51102 Salary - Human Resources	90,896	119,465		150,167		172,037.12
Line Item Detail Reimbursement from Assessor for HRIS Admin	istrator				-5,000.00	
Position Budgets	not a tor				0,000.00	
1002-001 HUMAN RESOURCES GENERAL 1004-001 HUMAN RESOURCES DIRECTO 1008-001 HRIS ADMINISTRATOR 1010-001 ASST. HUMAN RESOURCES DIR 1012-001 ADMINISTRATIVE CLERK	R				40,625.26 66,405.83 21,289.83 26,351.52 22,364.68	
101-12-412-51109 Vacancy Adjustment - Human Resourc Line Item Detail	es					-7,977.29
Vacancy Rate of 4%					-7,977.29	
101-12-412-51111 Salary - Part-Time Human Resources	18,005	22,571	22,571	17,272		0.00
101-12-412-51201 FICA - Human Resources	8,194	10,634	10,634	12,961		14,488.90
101-12-412-51211 LAGERS - Human Resources	6,999	7,646	7,646	7,659		8,769.10
101-12-412-51221 Group Insurance - Human Resources	12,538	13,790	9,000	11,555		17,041.23
101-12-412-51301 Worker's Compensation - Human Re:	155	180	180	266		291.30
101-12-412-51502 Drug Testing - Human Resources Line Item Detail	3,507	2,800	2,800	2,900		2,900.00
2015 Budget Amount Increase for pre-employment drug screens ar	nd pre- employr	ment physical	s		2,800.00 100.00	_
Total Salary and Benefits	140,293	177,086	187,330	202,780		207,550.36
101-12-412-52257 Legal Counsel - Human Resources	0	2,000	950	2,000		2,000.00
101-12-412-52921 Compensation Study - Human Resou	0	2,000	2,000	0		1,000.00
101-12-412-52922 Employee Appreciation - Human Res	1,347	0	0	2,000		10,000.00
Line Item Detail This amount is reimb from vending machine in	icome				10,000.00	
101-12-412-52924 Wellness Program - Human Resource Line Item Detail	7,500	7,500	7,500	8,000		8,000.00
Same as 2015 Budget This is to help pay for Health Risk Assessmen	ts. HRA's help	lower our pre	miums with MP	R.	7,500.00 500.00	
101-12-412-52926 Employee Assist. Program - Human F	2,343	2,200	2,200	2,400		2,400.00
Line Item Detail 2015 Same as Budget 24/7 hotline for employees to call. This hotline	e is needed for	some grants	the county has.		2,200.00 200.00	-
101-12-412-52927 Flexible Spending Acct Human Res Line Item Detail	-1,393	9,560	6,000	9,560		9,560.00
TASC admin fees for our Flexible Spending ac	count				9,560.00	
101-12-412-52928 Benefit Plan Administration	72	500	500	500		500.00
Line Item Detail Cobra admin for departing employees					500.00	
Total Contractual	9,869	23,760	19,150	24,460		33,460.00
101-12-412-53301 Training & Meetings - Human Resour	0	1,000	600	1,417		1,417.00
SHRM membership is 180.00 plus 20.00 each Fred Pryor 199.00 x 3 =597.00	x 8 meetings to	o attend x 4 e	mployees = 640	0.00	820.00 597.00	

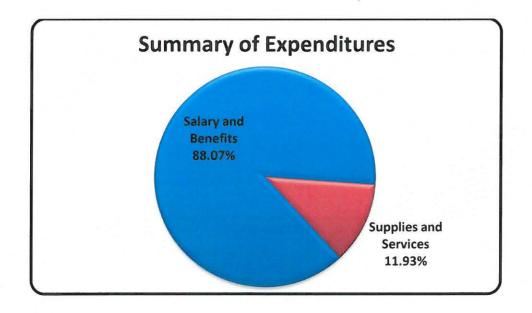
Account Number	2014 Actuals	2015 Budget	2015 Year End Est.	2016 Recommended	Detail	2016 Appropriated
101-12-412-53306 Dues & Subscriptions - Human Resou Line Item Detail	108	500	500	500		500.00
Legal posters for courthouses and Admin buic	lling etc.				500.00	
Total Training and Meetings	108	1,500	1,100	1,917		1,917.00
101-12-412-55501 Office Supplies-Human Resources	391	1,450	800	1,000		1,000.00
Total Supplies	391	1,450	800	1,000		1,000.00
Total Human Resources	150,661	203,796	208,380	230,157		243,927.36

The Purchasing Department is responsible for the procurement of goods, services, equipment, and construction for all County departments. Purchasing also administrates bids, contracts, insurance, bonds, and the disposal of surplus property.

#### **Budget Highlights**

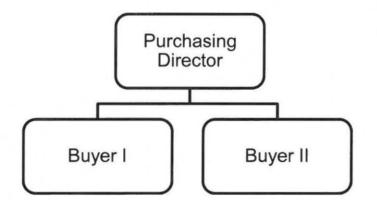
- 0.46% of General Fund Budget
- Partial reinstatement of Dues and Training and Meetings

	2014 Actuals	2015 Estimate	2016 Budget
Salary and Benefits	\$ 112,885	\$ 146,859	\$ 170,513
Supplies and Services:			
Contractual	-	250	500
Training and Meetings	170	1,535	3,035
Maintenance	16,520	15,000	15,000
Supplies	1,586	2,700	4,555
Total Supplies and Services:	18,276	19,485	23,090
Capital and Equipment	-	-	-
Other	*		-
Grants		-	-
TOTAL	\$ 131,161	\$ 166,344	\$ 193,603



# Personnel Data

	2014 Budget	2015 Budget	2016 Budget
Purchasing Director	1	1	1
Purchasing Coordinator	1	0	0
Buyer	2	2	2
Total	4	3	3



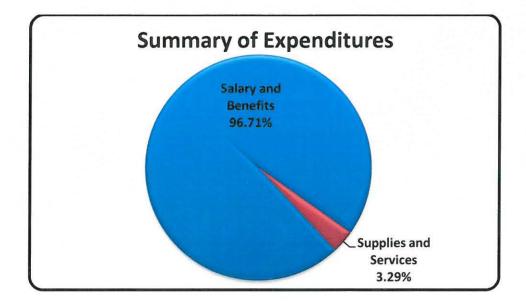
Account Number	2014 Actuals	2015 Budget	2015 Year End Est.	2016 Recommended	Detail	2016 Appropriated
101-12-413-51102 Salary - Purchasing Position Budgets	86,567	128,268	115,574	127,494		131,242.38
1301-001 PURCHASING DIRECTOR 1303-001 BUYER I 1307-001 BUYER II					57,951.38 34,213.06 39,077.94	
101-12-413-51201 FICA -Purchasing	6,565	9,730	8,716	9,836		10,847.89
101-12-413-51211 LAGERS -Purchasing	6,666	8,209	5,394	6,502		6,962.64
101-12-413-51221 Group Insurance - Purchasing	13,007	21,028	16,976	21,244		21,243.56
101-12-413-51301 Worker's Compensation - Purchasing	81	159	198	203		217.05
Total Salary and Benefits	112,885	167,394	146,859	165,278		170,513.52
101-12-413-52257 Legal Counsel - Purchasing Line Item Detail	0	250	250	500		500.00
First full year as Purchasing Director. May rec	quire additional	counsel.			500.00	
Total Contractual	0	250	250	500		500.00
101-12-413-53301 Training & Meetings - Purchasing Line Item Detail	0	1,000	1,000	2,500		2,500.00
Would like to expand training efforts in 2016 to	o improve know	ledge of Pure	chasing regulat	ons.	2,500.00	
101-12-413-53306 Dues & Subscriptions - Purchasing	170	535	535	535		535.00
Total Training and Meetings	170	1,535	1,535	3,035		3,035.00
101-12-413-54401 Office Equip.Repair/Maint - Purchasin	16,520	15,000	15,000	15,000		15,000.00
Total Maintenance	16,520	15,000	15,000	15,000		15,000.00
101-12-413-55501 Office Supplies -Purchasing	487	555	700	555		555.00
101-12-413-55541 Legal Notices - Purchasing Line Item Detail	1,099	2,000	2,000	4,000		4,000.00
Have to start publicizing bids in more than one	e print outlet or	for more than	one day.		4,000.00	
Total Supplies	1,586	2,555	2,700	4,555		4,555.00
Total Purchasing	131,162	186,734	166,344	188,368		193,603.52

The General Services Department consists of three main areas: Printing, Distribution, and Microfilm. Each area provides support to all county and state offices on the County Campus such as printing, copying, binding, folding, and gluing of county and state forms and books, and distribution of mail and office supplies. The Microfilm Center films, scans processes, inspects, and duplicates county and state records.

#### **Budget Highlights**

• 0.54% of General Fund

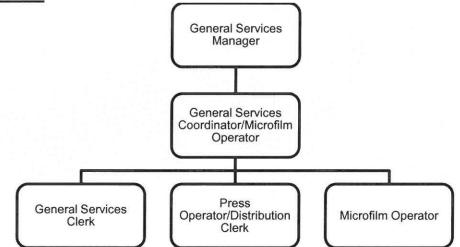
	2014 Actuals	2015 Estimate	2016 Budget
Salary and Benefits	\$ 195,776	\$ 206,493	\$ 220,282
Supplies and Services:			
Contractual	-	-	-
Maintenance	-	_	-
Supplies	4,148	7,500	7,500
Total Supplies and Services:	4,148	7,500	7,500
Capital and Equipment	-	7,200	-
Other	-	1770 Al <del>e</del>	-
Grants	-	-	-
TOTAL	\$ 199,924	\$ 221,193	\$ 227,782



# **General Services**

# Personnel Data

	2014 Budget	2015 Budget	2016 Budget
General Services Manager	1	1	1
Coordinator/Microfilm Operator	1	1	1
Press Operator/Distribution Clerk	1	1	1
Microfilm Operator	1	1	1
General Services Clerk	1	1	1
Total	5	5	5



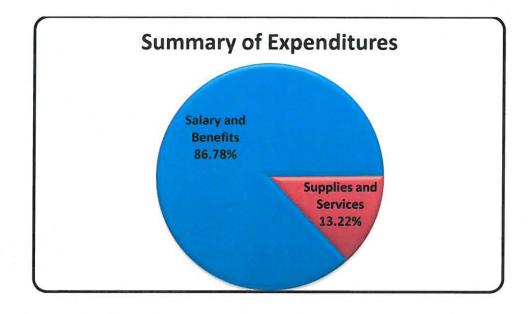
Account Number	2014 Actuals	2015 Budget	2015 Year End Est.	2016 Recommended	Detail	2016 Appropriated
101-12-414-51102 Salary - General Services Position Budgets	142,015	150,623	150,623	156,617		162,630.71
1401-001GENERAL SERVICES MANAGEF1402-001GENERAL SERVICES COORD/M1405-001GENERAL SERVICES CLERK1407-001MICROFILM OPERATOR1410-001PRESS OPERATOR/DISTRIBUTI	ICROFI				53,220.22 29,359.99 22,596.43 28,742.86 28,711.22	
101-12-414-51201 FICA -General Services	10,266	10,960	10,960	11,981		12,441.25
101-12-414-51211 LAGERS - General Services	10,935	9,640	9,640	7,987		8,294.17
101-12-414-51221 Group Insurance - General Services	32,353	35,031	35,031	36,657		36,657.43
101-12-414-51301 Worker's Compensation - General Se	207	239	239	249		258.57
Total Salary and Benefits	195,776	206,493	206,493	213,492		220,282.13
101-12-414-55508 Microfilm - General Services	1,709	1,500	1,500	1,500		1,500.00
101-12-414-55524 Print/Distribution - General Services	2,440	6,000	6,000	6,000		6,000.00
Total Supplies	4,148	7,500	7,500	7,500		7,500.00
101-12-414-56611 Capital - General Services			7,200	0		0.00
Total Capital and Equipment			7,200	0		0.00
Total General Services	199,924	213,993	221,193	220,992		227,782.13

The purpose of Pretrial Services is to assist Greene County judges in reaching pretrial release decisions by assessing the risk level of inmates. If those defendants are then released by the courts, Pretrial Services provides supervision services and coordinates treatment when necessary. Pretrial Services also serves as a liaison between the jail, the Courts and other entities to address jail population issues as they arise.

#### **Budget Highlights**

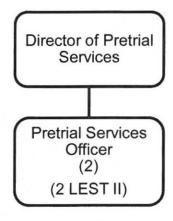
• 0.36% of General Fund Budget

	2014 Actuals	2015 Estimate	2016 Budget
Salary and Benefits	\$ 121,600	\$ 138,936	\$ 131,790
Supplies and Services:			
Contractual	14,486	17,500	17,500
Training and Meetings	-	2,246	2,329
Maintenance	-	-	-
Supplies	416	291	250
Total Supplies and Services:	14,902	20,037	20,079
Capital and Equipment	_	-	
Dther			
Grants		-	-
TOTAL	\$ 136,502	\$ 158,973	\$ 151,869



# Personnel Data

	2014	2015	2016
	Budget	Budget	Budget
Pretrial Services Director	1	1	1
Pretrial Services Officer	2	2	2
Total	3	3	3



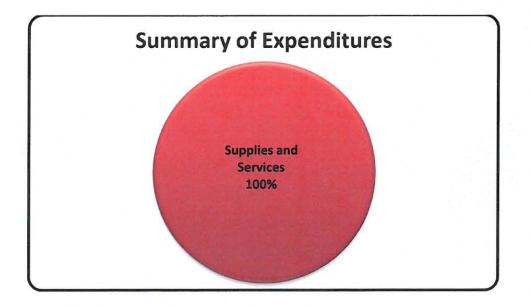
Account Number	2014 Actuals	2015 Budget	2015 Year End Est.	2016 Recommended	Detail	2016 Appropriated
101-25-415-51102 Salary - Pretrial <b>Position Budgets</b>	91,663	101,125	101,125	102,144		103,968.26
5601-001 DIRECTOR 5602-001 PRETRIAL SERVICES OFFICER 5602-002 PRETRIAL SERVICES OFFICER					41,339.48 31,314.39 31,314.39	
101-25-415-51109 Vacancy Adjustment - Pretrial						-7,027.21
Vacancy Rate of 6%					-7,027.21	
101-25-415-51201 FICA - Pretrial	6,604	7,307	7,307	7,814		7,953.57
101-25-415-51211 LAGERS - Pretrial	5,947	6,472	6,472	4,147		4,239.56
101-25-415-51221 Group Insurance - Pretrial	14,789	21,028	21,028	19,734		19,733.82
101-25-415-51301 Worker's Compensation - Pretrial	2,596	3,004	3,004	2,871		2,922.49
Total Salary and Benefits	121,599	138,936	138,936	136,710		131,790.49
101-25-415-52201 Contract Services - Pretrial	14,486	17,500	17,500	17,500		17,500.00
Line Item Detail Contract with BI to provide electronic monitorin Contract to have confidential documents shred	Contraction of the second second		98.M		16,500.00 1,000.00	
Total Contractual	14,486	17,500	17,500	17,500		17,500.00
101-25-415-53301 Training & Meetings - Pretrial Line Item Detail	0	2,329	2,246	2,329		2,329.00
Travel and training costs for director to attend r Travel and training costs to for PTS office to at			to be brought in	to the office	1,500.00 829.00	
Total Training and Meetings	0	2,329	2,246	2,329		2,329.00
101-25-415-55501 Office Supplies - Pretrial	416	250	291	250		250.00
Total Supplies	416	250	291	250		250.00
Total Pretrial	136,502	159,015	158,973	156,789		151,869.49

The Greene County Medical Examiner's Office is operated through a contract with the University of Missouri at Columbia. The autopsy typically is performed the day after the death is reported. The Medical Examiner will determine the need for an autopsy based on the information received through initial investigation. An autopsy is not done on every case referred to the Medical Examiner. Cases are referred to the medical examiner based on criteria set forth in Missouri Statutes.

#### **Budget Highlights**

- 1.35% of General Fund Budget
- Contract increase of 3%

	2014 Actuals	2015 Estimate	2016 Budget
Salary and Benefits	\$-	\$ -	\$-
Supplies and Services:			
Contractual	384,999	690,759	570,560
Training and Meetings	-	-	ал —
Maintenance	-	-	-
Supplies		-	<b>.</b>
Total Supplies and Services:	384,999	690,759	570,560
Capital and Equipment	-	÷.	-
Other	-	-	-
Grants			:
TOTAL	\$ 384,999	\$ 690,759	\$ 570,560



Account Number	2014 Actuals	2015 Budget	2015 Year End Est.	2016 Recommended	Detail	2016 Appropriated
101-53-416-52202 Contract Services - Medical Examiner	384,999	506,000	506,000	568,560		568,560.00
101-53-416-52417 Cremation Services - Medical Examin	0	2,000	0	2,000		2,000.00
Total Contractual	384,999	508,000	506,000	570,560		570,560.00
101-53-416-55501 Office Supplies - Medical Examiner	0	0	9	0		0.00
Total Supplies	0	0	9	0		0.00
101-53-416-56611 Capital - Medical Examiner			184,750	0		0.00
Total Capital and Equipment			184,750	0		• 0.00
Total Medical Examiner	384,999	508,000	690,759	570,560		570,560.00

# Information Systems

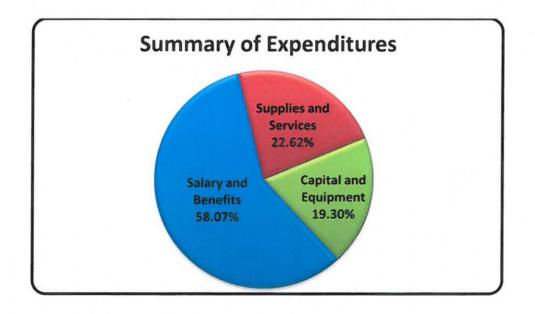
### **Program Description**

The Information Systems/Technology (IS/IT) department provides in-depth technical support for computer hardware, operating systems, application software, and peripheral equipment. This department is also responsible for in-house writing, re-engineering and maintenance of application software, including training. Responsibilities also include the installation and maintenance of the County telephone system, internet service, imaging and LAN/WAN network.

### **Budget Highlights**

- 5.59% of General Fund Budget
- Savings in expenses allowed for purchase of computer equipment for other departments.
- Migrated email to Microsoft Outlook from Lotus Notes

	2014 Actuals	2015 Estimate	2016 Budget
Salary and Benefits	\$ 963,916	\$ 1,149,124	\$ 1,370,273
Supplies and Services:			
Contractual	22,467	22,375	25,000
Training and Meetings	1,473	2,000	4,600
Maintenance	360,341	446,047	492,920
Supplies	6,001	4,150	11,300
Total Supplies and Services:	390,282	474,572	533,820
Capital and Equipment	156,911	268,005	455,438
Other	-	-	-
Grants	-	-	-
TOTAL	\$ 1,511,109	\$ 1,891,701	\$ 2,359,531

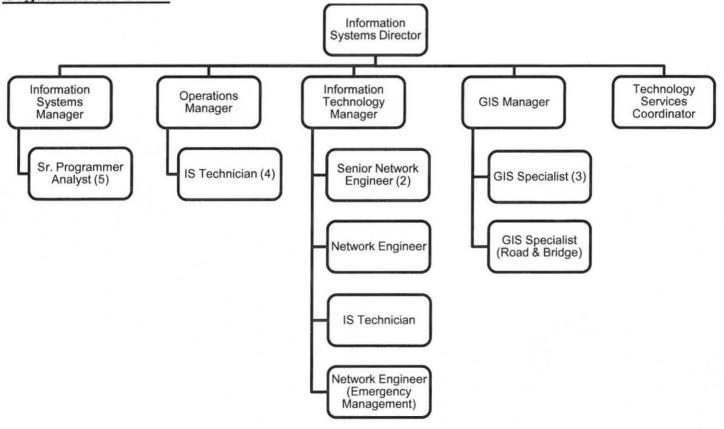


# **Information Systems**

## Personnel Data

	2014 Budget	2015 Budget	2016 Budget
Information Systems Director	1	1	1
Information Systems Manager	1	1	1
Information Technology Manager	1	1	1
Computer Operations Manager	1	1	1
Senior Programmer Analyst	5	5	5
Senior Network Engineer	2	2	2
GIS Manager	1	1	1
Network Engineer	1	1	1
Systems Administrator	1	1	1
GIS Project Specialist	4	4	4
IS Technology Services Coordinator	1	1	1
PC Maintenance Technician (II, III)	6	6	5
Total	25	25	24

## **Organization Chart**



Account Number	2014 Actuals	2015 Budget	2015 Year End Est.	2016 Recommended	Detail	2016 Appropriated
101-12-421-51102 Salary - Information Systems Line Item Detail	761,439	996,515	922,988	1,121,030		1,133,977.51
Reimbursement from Assessor					-15,000.00	
Position Budgets						
1201-001 INFORMATION SYSTEMS DIRE	CTOR				91,086.89	
1202-001 INFORMATION SYSTEMS MANA	AGER				82,013.26	
1206-001 PC MAINTENANCE TECHNICIAI					33,839.74	
1207-001 PC MAINTENANCE TECHNICIAI					22,814.92	
1207-003 PC MAINTENANCE TECHNICIAI					43,351.75	
1207-004 PC MAINTENANCE TECHNICIAN 1207-005 PC MAINTENANCE TECHNICIAN					35,455.16 38,736.73	
1209-003 SENIOR PROGRAMMER ANALY					57,951.38	
1209-004 SENIOR PROGRAMMER ANALY					57,951.38	
1209-005 SENIOR PROGRAMMER ANALY					56,263.48	
1209-006 SENIOR PROGRAMMER ANALY	'ST				59,686.19	
1209-007 SENIOR PROGRAMMER ANALY	'ST				68,797.34	
1211-001 COMPUTER OPERATIONS MAN	IAGER				70,309.61	
1213-001 INFORMATION TECHNOLOGY	MANAGER				39,889.61	
1214-001 NETWORK ENGINEER					42,579.66	
1215-001 NETWORK ADMINISTRATOR					56,263.48	
1215-002 NETWORK ADMINISTRATOR					59,686.19	
1216-001 IS TECHNOLOGY SERVICES CO	JORD				47,844.72	
1506-001 GIS PROJECT COORDINATOR					56,020.13 46,532.39	
1507-001 GIS SPECIALIST 1507-002 GIS SPECIALIST					40,532.39	
1507-002 GIS SPECIALIST					38,898.01	
1507-004 GIS SPECIALIST					425.80	
101-12-421-51109 Vacancy Adjustment - Information System Line Item Detail	tems					-38,829.70
Vacancy Rate of 3%					-38,829.70	
	50.070			00.005		
101-12-421-51201 FICA -Information Systems Line Item Detail	56,378	80,888	68,425	86,295		88,461.66
Reimbursement from Assessor					-1,150.00	
101-12-421-51211 LAGERS - Information Systems Line Item Detail	56,326	69,263	54,299	54,665		55,062.07
Reimbursement from Assessor					-1,600.00	
101-12-421-51221 Group Insurance - Information System Line Item Detail	87,994	139,371	101,315	132,457		129,007.35
Reimbursement from Assessor					-3,450.00	
101-12-421-51301 Worker's Compensation - Information	1,133	1,483	1,521	1,782		1,844.58
101-12-421-51503 Uniform Allowance - Information System Line Item Detail	646	750	576	750		750.00
Uniform costs					750.00	
Total Salary and Benefits	963,916	1,288,270	1,149,124	1,396,980		1,370,273.47
101-12-421-52228 Internet Line Charges - Information St	22,467	28,500	22,375	25,000		25,000.00
Internet line.					25,000.00	
Total Contractual	22,467	28,500	22,375	25,000		25,000.00
101-12-421-53301 Training & Meetings-Information Systection	1,473	2,000	2,000	4,000		4,000.00
Additional Cisco and GIS training					4,000.00	_

Accou	nt Number	2014 Actuals	2015 Budget	2015 Year End Est.	2016 Recommended	Detail	2016 Appropriated
101-12	-421-53306 Dues & Subscriptions - Information St	0	600	0	600		600.0
	Dues					600.00	
Total	Training and Meetings	1,473	2,600	2,000	4,600		4,600.0
101-12	-421-54401 Maintenance - Information Systems Line Item Detail	300,950	517,130	388,729	405,520		422,520.0
	Annual contract. Tyler Eden. Microsoft windows SA contract. UPS hardware, Fire system maintenace, Moni Server hardware, software, OS, VMware, EMC Justice and Public safety systems (interact, nic Microsoft Exchange online. GIS related software contracts. Hardware peripheral repair and replacements. Vendor labor and consult costs. Wireless, Antiivirus, spam filter, mobile softwar Tyler Permit System Maintenance	disk storage. che, karpel, ne	et motion)			28,520.00 25,000.00 12,500.00 87,500.00 132,000.00 6,500.00 50,000.00 10,000.00 18,500.00 17,000.00	
101-12-	-421-54405 Telephone Maintenance - Information	59,393	75,000	57,318	70,000		70,400.00
	Line Item Detail Cisco phone and network annual support. Repair or replacement of phone equipment. Phone for Public Administrator					60,000.00 10,000.00 400.00	
Fotal	Maintenance	360,342	592,130	446,046	475,520		492,920.00
101-12	-421-55501 Office Supplies - Information Systems	807	1,300	1,000	1,300		1,300.00
01-12-	421-55505 Computer Supplies - Information Syst	5,194	10,000	3,150	10,000		10,000.00
otal	Supplies	6,001	11,300	4,150	11,300		11,300.00
01-12-	421-56612 Equipment - Information Systems Line Item Detail	139,950	227,325	227,325	257,500		425,938.00
	EMC tick storage additions and replacement. Microsoft System Center Configuration Manage Microsoft Server data center 2016 software for Cisco switch replacement for end of life/suppor Cisco wireless replacements for end of suppor Server hardware upgrade and replacement. Replacement - CF 54 Panasonic Laptop Comp Computer for Public Administrator Laptop for Pretrial Software for Pretrial 60% of cost Grant Monitoring Software Tyler Permit System - Install & Travel Costs	virtual server t hardware. hardware.	cluster.			$\begin{array}{c} 145,000.00\\ 15,000.00\\ 22,500.00\\ 35,000.00\\ 20,000.00\\ 20,000.00\\ 121,338.00\\ 1,000.00\\ 1,400.00\\ 5,700.00\\ 25,000.00\\ 14,000.00\\ \end{array}$	
01-12-	421-56613 Telecommunications - Information Sy Line Item Detail	16,961	40,680	40,680	20,000		20,000.00
	New expansion and additions to telecommunication	ation system.				20,000.00	
01-12-	421-56614 Capital - Information Systems	0	0	0	9,500		9,500.00
	4-plex Cubicle desk for new PSC data center s	pace.				9,500.00	
otal	Capital and Equipment	156,911	268,005	268,005	287,000	15	455,438.00
otal	Information Systems	1,511,109	2,190,805	1,891,701	2,200,400		2,359,531.47

# **Emergency Management**

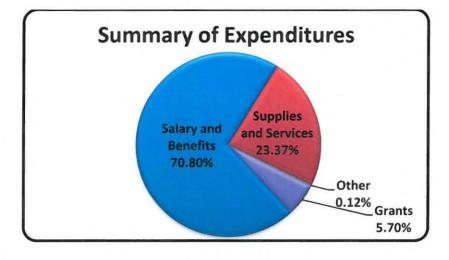
#### Program Description

The vision of the Springfield-Greene County Office of Emergency Management is to be the most disasterresilient community in America. To achieve this, the Springfield-Greene County Emergency Management Program, with community stakeholders, strives to be a national model of best practices in mitigation, preparedness, response, and recovery against highimpact events to reduce loss of life, damage to property and harm to the environment. The Springfield-Greene County Emergency Management Program will also strive to lead enhanced regionalization of emergency management across Southwest Missouri.

## **Budget Highlights**

- 1.70% of General Fund Budget
- Approximately 50% funded through State of Missouri Grant
- Approximately 35% funded by City of Springfield

#### 2014 2015 2016 Actuals Estimate Budget Salary and Benefits 406,606 453,361 \$ 492,522 \$ Supplies and Services: Contractual 68,217 74,324 72,188 Training and Meetings 2,570 3,895 4,200 52,449 96,400 79,980 Maintenance Supplies 4,201 5,200 6,225 Total Supplies and Services: 127,437 179,819 162,593 Capital and Equipment 27,500 20,000 Other 1,127 1,432 850 65,700 39,680 Grants 28,242 TOTAL 563,412 \$ 727,812 \$ 715,645 \$

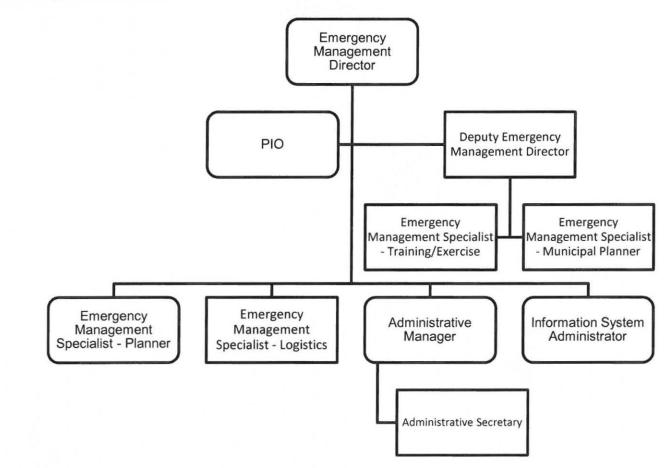


## Summary of Expenditures

## Personnel Data

	2014	2015	2016
	Budget	Budget	Budget
Emergency Management Director	1	1	1
Assistant Director	1	1	1
Public Information Officer	1	1	1
Emergency Planning Specialist	1	1	1
Emergency Management Specialist	1	1	1
Homeland Security Specialist	1	1	1
Office Manager	1	1	1
Administrative Secretary	0	1	1
Total	7	7	8

## **Organization Chart**



Account Number	2014 Actuals	2015 Budget	2015 Year End Est.	2016 Recommended	Detail	2016 Appropriated
101-41-431-51102 Salary - Emergency Management	297,942	331,625		365,723		365,194.29
Line Item Detail LEPC Reimbursement for Administrative Sec E911 Reimbursement for Administrative Secr Position Budgets			-		-7,200.00 -3,000.00	-
1218-001 SYSTEMS ADMINISTRATOR 3001-001 EMERGENCY MANAGEMENT D 3003-001 ASSISTANT DIRECTOR 3004-001 OFFICE MANAGER 3005-001 HOMELAND SECURITY SPECIA 3006-001 EMERGENCY PLANNING SPECI 3008-001 EMERGENCY MGT SPECIALIST 3009-001 PUBLIC INFORMATION OFFICEI 3010-001 ADMINISTRATIVE SECRETARY	LIST IALIST				45,170.90 62,584.86 53,126.71 34,849.89 39,911.04 37,616.79 36,518.81 42,579.66 23,035.62	
101-41-431-51111 Salary - Part-Time, Emergency Mana	14,560	15,141	15,141	0		0.00
101-41-431-51201 FICA - Emergency Management	22,191	25,207	24,638	28,511		29,784.48
101-41-431-51211 LAGERS -Emergency Management	20,376	19,658	18,874	18,468		19,316.69
101-41-431-51221 Group Insurance - Emergency Manag	40,996	57,998	51,551	65,408		65,408.39
101-41-431-51301 Workmen's Comp Emergency Mana	8,844	10,171	10,171	10,010		10,457.82
101-41-431-51503 Uniform Allowance - Emergency Man Line Item Detail	1,697	1,360	1,360	1,360		2,360.00
No Change Due to product price increases and employee	turnover.				1,360.00 1,000.00	
Total Salary and Benefits	406,606	461,160	453,361	489,481		492,521.67
101-41-431-52201 Contract Labor - Emergency Manager	3,700	7,734	5,460	2,274	0.074.00	2,274.00
Remainder of Grant.					2,274.00	
101-41-431-52212 Building & Liablility Insurance EMO	12,802	13,200	13,200	13,200		13,200.00
101-41-431-52221 Utilities - Emergency Management	37,088	39,400	39,400	39,400		39,400.00
101-41-431-52225 Telephone - Emergency Management	13,333	13,024	13,024	13,024		13,024.00
101-41-431-52248 Exercises - Emergency Management	0	1,290	1,290	1,290		1,290.00
101-41-431-52249 Public Education - Emergency Manag Line Item Detail	845	950	950	2,500		2,000.00
No Change increase community outreach and mailings.					950.00 1,050.00	
101-41-431-52257 Legal Counsel - Emergency Managen	449	1,000	1,000	1,000		1,000.00
Total Contractual	68,217	76,598	74,324	72,688		72,188.00
101-41-431-53301 Training & Meetings-Emergency Mana	2,225	3,200	3,200	3,200		3,200.00
101-41-431-53306 Dues & Subscriptions - Emergency M Line Item Detail	345	695	695	1,000		1,000.00
No change. Increase in IAEM (Intl Assoc of Emerg. Mgrs.)	membership.				695.00 305.00	
Total Training and Meetings	2,570	3,895	3,895	4,200		4,200.00
101-41-431-54401 Office Equip.Maint Emergency Mgn	27,024	44,059	57,499	44,059		44,059.00

Account Number 101-41-431-54402 Computer Maintenance - EMO	2014 Actuals 0	<b>2015</b> Budget 24,725		2016 Recommended 24,725	Detail	2016 Appropriated 24,725.00
101-41-431-54406 Other Maintenance - Emergency Mgn	25,425	11,196	14,176	11,196		11,196.00
Total Maintenance	52,449	79,980	96,400	79,980		79,980.00
101-41-431-55501 Office Supplies - Emergency Manage	4,006	5,000	5,000	6,000		6,000.00
No Change In crease due to re-write and re-print of Eme	rgency Operatio	ons Plans.			5,000.00 1,000.00	
101-41-431-55521 Postage - Emergency Management Line Item Detail	195	300	200	225		225.00
Reduced due to 2015 Y/E projection.					225.00	
Total Supplies	4,201	5,300	5,200	6,225		6,225.00
101-41-431-56611 Capital - Emergency Management	0	27,500	27,500	20,000		20,000.00
Line Item Detail EMAP accreditation process beginning Janua	ary of 2016.				20,000.00	
Total Capital and Equipment	0	27,500	27,500	20,000		20,000.00
101-41-431-57715 Purchases for Resale Line Item Detail	1,127	1,432	1,432	850		850.00
Reduced to balance of project.					850.00	
Total Other	1,127	1,432	1,432	850		850.00
101-41-431-58812 Domestic Preparedness - Emergency Line Item Detail	1,636	5,000	5,000	7,500		7,000.00
No Change Sustainment for pre-disaster services.					5,000.00 2,000.00	
101-41-431-58813 Mitigation Grant	14,443	22,000	22,000	0		10,609.00
101-41-431-58815 Keep America Beautiful Grant	0	0	2,500	0		0.00
101-41-431-58817 ASPCA CERT Animal Team Grant	0	0	5,000	0		0.00
101-41-431-58818 WMD RHSOC	9,127	35,571	9,200	9,400		9,400.00
Line Item Detail Reduced due to 2014 and 2015 expenditures		- 14		19.0 C	9,400.00	-
101-41-431-58819 District O Recycling Grant Line Item Detail	3,035	5,671	22,000	12,671		12,671.00
No Change We received a new recycle grant in August of	2015 for \$39,6	39.00. We ar	e spending the	majority of it in	5,671.00 7,000.00	_
Total Grants	28,242	68,242	65,700	29,571		39,680.00
Total Emergency Mgmt	563,412	724,107	727,812	702,995		715,644.67

## **Program Description**

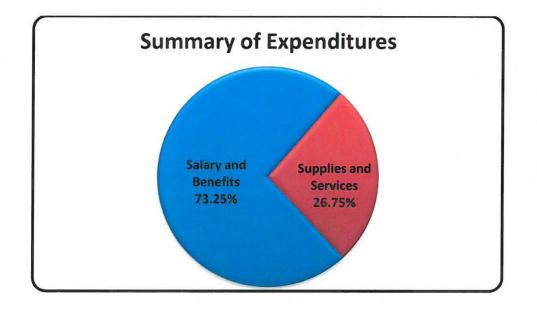
Services provided to the following area municipalities: City of Ash Grove, City of Willard, City of Battlefield & City of Strafford. Services will include: Mitigation planning, writing jurisdictional EOP's, approval of EOP with State, Nims training, jurisdictional training courses, jurisdictional exercises, provide public education seminars & presentations, recommend improvements to the local emergency mgmt programs, represent area municipality at relevant county or regional emergency management meetings.

## **Budget Highlights**

• 0.16% of General Fund Budget

## Summary of Expenditures

	 2014 Actuals	E	2015 stimate	E	2016 Budget
Salary and Benefits	\$ 42,476	\$	43,206	\$	49,933
Supplies and Services:					
Contractual	155		965		15,771
Training and Meetings	897		1,968		1,968
Maintenance	1 <del></del>		3		-
Supplies	898		300		500
Total Supplies and Services:	1,950		3,233		18,239
Capital and Equipment	-		-		-
Other	-		-		-
Grants	-		-		-
TOTAL	\$ 44,426	\$	46,439	\$	68,172

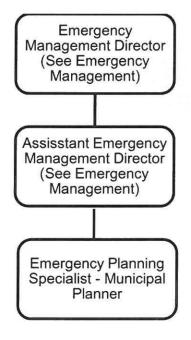


# **Pre-Disaster Mitigation**

## Personnel Data

	2014 Budget	2015 Budget	2016 Budget
Emergency Planning Specialist	1	1	1
Total	1	1	1

## **Organization Chart**



Account Number	2014 Actuals	2015 Budget	2015 Year End Est.	2016 Recommended	Detail	2016 Appropriated
101-41-432-51102 Salary - Pre-Disaster EMO 	32,878	34,483	34,483	35,455		36,518.81
3006-002 EMERGENCY PLANNING SPEC	IALIST				36,518.81	
101-41-432-51201 FICA - Pre-Disaster EMO	2,486	2,602	2,602	2,782		2,933.23
101-41-432-51211 LAGERS - Pre-Disaster EMO	1,179	2,207	418	1,808		1,908.98
101-41-432-51221 Group Insurance - PreDisaster EMO	5,166	7,009	4,601	7,334		7,334.46
101-41-432-51301 Worker's Compensation-PreDisaster	768	904	1,102	1,173		1,237.83
Total Salary and Benefits	42,476	47,205	43,206	48,552		49,933.31
101-41-432-52201 Contract Labor - PreDisaster EMO				0		14,809.00
101-41-432-52225 Telephone - Pre-Disaster EMO	155	1,832	965	962		962.00
Total Contractual	155	1,832	965	962		15,771.00
101-41-432-53301 Training & Meetings - Pre-Disaster EM	897	1,968	1,968	1,968		1,968.00
Total Training and Meetings	897	1,968	1,968	1,968		1,968.00
101-41-432-55501 Supplies - Pre-Disaster EMO	898	300	300	500		500.00
No Change Increase due to two new municipalities					300.00 200.00	
Total Supplies	898	300	300	500		500.00
Total Pre-Disaster Emergency Mgmt Services	44,426	51,305	46,439	51,982		68,172.31

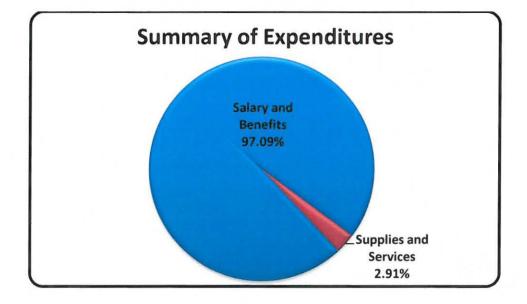
## **Program Description**

The County Administrator services to plan, direct, and supervise functions of all offices and departments which fall directly under the jurisdiction of the Greene County Commission. These include the County Highway Department, Resource Management Department, Emergency Management Office, Information Systems, Human Resources, Budget Office, Pretrial Services, General Services, and Purchasing. The County Administrator also coordinates County Commission policies, initiatives, and activities with other County offices and other governmental entities and agencies and maintains a close working relationship with the City of Springfield and other cities, Springfield Area Chamber of Commerce, State and Federal agencies, other counties and municipalities, school districts, business and professional organizations.

## **Budget Highlights**

- 0.33% of General Fund Budget
- Reinstatement of Dues and Training and Meetings

	2014 Actuals		2015 Estimate		2016 Budget	
Salary and Benefits	\$	72,094	\$	119,830	\$	136,021
Supplies and Services:						
Contractual		-		-		-
Training and Meetings		-		2,400		3,575
Maintenance		-		-		-
Supplies		(29)		500		500
Total Supplies and Services:		(29)		2,900		4,075
Capital and Equipment		-		_		-
Other		-		-		-
Grants		-		-		-
TOTAL	\$	72,065	\$	122,730	\$	140,096

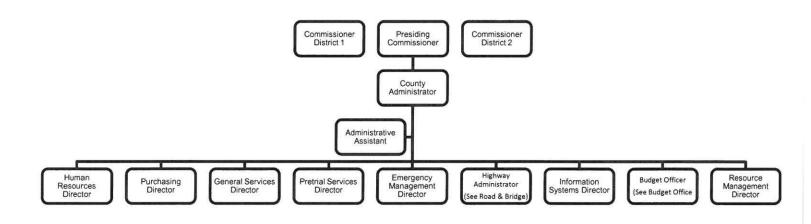


## Summary of Expenditures

## Personnel Data

	2014	2015	2016
	Budget	Budget	Budget
County Administrator	0	1	1
Administrative Assistant	0	1	1
Total	0	2	2

## **Organization Chart**



Account Number	2014 Actuals	2015 Budget	2015 Year End Est.	2016 Recommended	Detail	2016 Appropriated
101-13-441-51102 Salary - County Administrator <b>Position Budgets</b>	14,127	73,524	73,524	109,590		112,877.83
1062-502 ADMINISTRATIVE ASSISTANT 1601-001 COUNTY ADMINISTRATOR					33,839.74 79,038.09	
101-13-441-51111 Salary - Part-Time County Administra	51,423	28,586	28,586	18,878		0.00
101-13-441-51201 FICA-County Administrator	5,006	7,749	7,749	9,890		9,401.69
101-13-441-51211 LAGERS - County Administrator	1,493	4,705	4,705	5,589		6,012.28
101-13-441-51221 Group Insurance -County Administrate	-13	5,246	5,246	7,542		7,541.70
101-13-441-51301 Worker's Compensation - County Adr	57	205	20	204		187.43
Total Salary and Benefits	72,094	120,015	119,830	151,693		136,020.93
101-13-441-53301 Training & Meetings - County Adminis	0	2,400	2,400	3,575		3,575.00
Total Training and Meetings	0	2,400	2,400	3,575		3,575.00
101-13-441-55501 Office Supplies - County Administrato	93	500	500	500		500.00
101-13-441-55502 Leadership Academy Supplies - Op $\mathbb N$	-121	0	0	0		0.00
Total Supplies	-29	500	500	500		500.00
Total County Administrator	72,065	122,915	122,730	155,768		140,095.93

# **Building Operations**

## Program Description

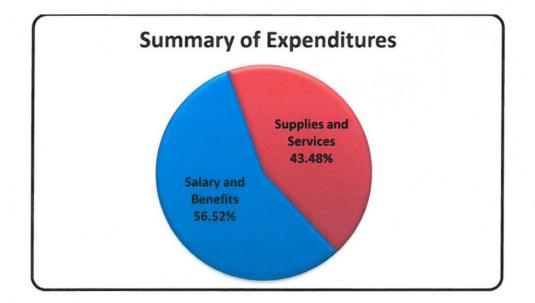
Building Operations is responsible for the maintenance and repair of County building including the Historic Courthouse, Jail, Juvenile Justice Center, Judicial Courts Facility, and others.

## **Budget Highlights**

- 3.32% of General Fund Budget
- TPO roof on jail tower
- Flooring in General Services
- Replace Pulse Boiler Judicial Court

## **Summary of Expenditures**

	2014 Actuals	2015 Estimate	2016 Budget	
Salary and Benefits	\$ 573,964	\$ 572,422	\$ 781,152	
Supplies and Services:				
Contractual	20,256	29,000	11,351	
Training and Meetings	-	1,500	1,500	
Maintenance	343,959	627,731	515,172	
Supplies	56,063	77,929	72,900	
Total Supplies and Services:	420,278	736,160	600,923	
Capital and Equipment	_	-	-	
Other	-	18,104	17,466	
Grants		-	-	
TOTAL	\$ 994,242	\$ 1,326,686	\$ 1,399,541	

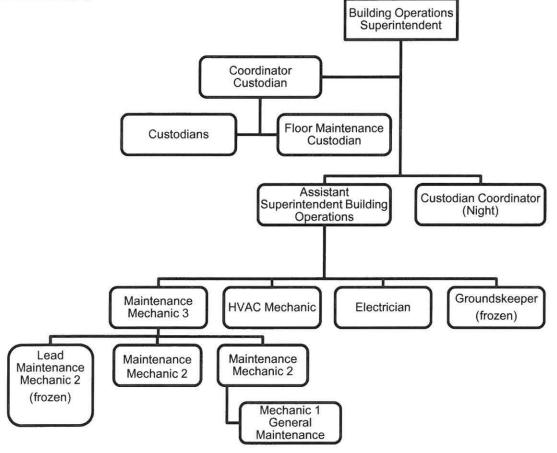


# **Building Operations**

## Personnel Data

	2014 Budget	2015 Budget	2016 Budget
Superintendent Building Operations	1	1	1
Assistant Superintendent	1	1	1
HVAC Mechanic	1	1	1
Electrician	2	1	1
Maintenance Mechanic	3	5	5
Coordinator, Administrative	1	1	1
Building Maintenance Worker	0	0	1
Custodian	10	10	10
Total	19	19	21

## **Organization Chart**



Account Number	2014 Actuals	2015 Budget	2015 Year End Est.	2016 Recommended	Detail	2016 Appropriated
101-13-442-51102 Salary - Building Operations	417,154	509,671	444,497	556,217		609,268.51
Position Budgets1801-001BUILDING OPERATIONS SUPER1802-001ASSISTANT SUPERINTENDENT1803-002CUSTODIAN1803-003CUSTODIAN1803-005CUSTODIAN1803-006CUSTODIAN1803-007CUSTODIAN1803-008CUSTODIAN1803-009CUSTODIAN1803-010CUSTODIAN1803-011CUSTODIAN1803-012CUSTODIAN1803-011CUSTODIAN1803-012CUSTODIAN1804-001COORDINATOR, ADMINISTRATIV1808-001HVAC MECHANIC1810-001BUILDING MAINTENANCE WORK1813-001ELECTRICIAN1901-001MAINTENANCE MECHANIC II1901-002MAINTENANCE MECHANIC II1902-001MAINTENANCE MECHANIC II1902-001MAINTENANCE MECHANIC II1902-002MAINTENANCE MECHANIC III1902-001MAINTENANCE MECHANIC II1902-001MAINTENANCE MECHANIC II1902-001MAINTENANCE MECHANIC II1902-001MAINTENANCE MECHANIC II1902-002MAINTENANCE MECHANIC III	INTEN				61,937.33 48,794.23 21,298.68 21,937.64 20,680.40 22,596.43 20,680.40 21,937.64 20,680.40 21,937.64 20,680.40 21,937.64 20,680.40 28,964.71 35,903.95 26,074.36 40,173.79 28,121.08 28,121.08 28,121.08 33,839.74 34,849.89	
101-13-442-51109 Vacancy Adjustment - Building Operation	ons					-58,338.98
Vacancy Rate of 8.5%					-58,338.98	
101-13-442-51201 FICA - Building Operations.	31,314	40,680	27,387	42,835		47,178.26
101-13-442-51211 LAGERS-Building Operations	28,537	33,675	17,894	25,514		27,572.23
101-13-442-51221 Group Insurance - Building Operation	84,894	133,499	67,705	132,249		137,734.57
101-13-442-51301 Worker's Compensation - Building Op	12,065	15,451	14,939	16,095		17,737.55
Total Salary and Benefits	573,964	732,976	572,422	772,910		781,152.14
101-13-442-52201 Temporary Services - Building Operat	19,905	6,000	24,000	6,000		6,000.00
101-13-442-52202 Contractual Services - Building Ops	0	5,000	5,000	5,000		5,000.00
101-13-442-52237 Chemicals Disposal - Building Operat	351	0	0	351		351.00
Total Contractual	20,256	11,000	29,000	11,351		11,351.00
101-13-442-53301 Training & Meetings-Building Operatic	0	0	1,500	1,500		1,500.00
Resume training					1,500.00	
Total Training and Meetings	0	0	1,500	1,500		1,500.00
101-13-442-54408 Courthouse - Base	33,532	30,375	30,375	33,000		33,000.00
101-13-442-54409 Courthouse-Special Projects	0	25,000	25,000	0		89,720.00
Line Item Detail Roof repair or project funds matched with gran	t				89,720.00	_
101-13-442-54411 Jail - Base	149,902	80,000	86,000	85,000		85,000.00
Line Item Detail Jail - Increased expenses for failing security ca	meras.				85,000.00	

Account Number	2014 Actuals	2015 Budget	2015 Year End Est.	2016 Recommended	Detail	2016 Appropriated
101-13-442-54412 Jail - Special Projects	0	52,000	90,000	0		86,000.00
Line Item Detail Remove and replace roof on tower			A 11100		86,000.00	
101-13-442-54413 Admin.Office Building - Base	3,187	6,000	6,000	5,000		5,000.00
101-13-442-54414 Admin Office-Special Projects Line Item Detail	0	30,000	30,000	0		16,000.00
Carpet and flooring in General Service					16,000.00	
101-13-442-54415 833-845 Boonville-Base	0	0	0	1,000		1,000.00
101-13-442-54416 833-845 Boonville-Special Projects	0	6,000	6,000	0		0.00
101-13-442-54417 Elevator Maintenance	693	6,718	6,718	6,750		6,750.00
101-13-442-54418 Justice Center Elevator Maintenance	7,161	6,718	6,718	6,750		6,750.00
101-13-442-54419 Archives Building - Base	3,246	5,000	5,000	5,000		5,000.00
101-13-442-54422 Asbestos Removal - Building Operation	0	1,500	1,500	1,500		1,500.00
101-13-442-54423 Juvenile Building-Base	89,635	18,000	18,000	18,000		18,000.00
101-13-442-54425 Other Buildings - Base	2,614	7,500	7,500	8,000		8,000.00
101-13-442-54426 Judicial Courts Building - Base	43,706	41,030	41,030	47,000		47,000.00
101-13-442-54427 Judicial Courts Building - Special Proj Line Item Detail	0	237,600	237,600	27,600		82,600.00
Install security wall, door and lock in hallway be Install Handicap Door Openers for 8 courtroom Replace pulse boiler		Court 1 and 2.	-		2,000.00 25,600.00 55,000.00	
101-13-442-54428 Judicial Courts Building Elevator Mair	8,917	9,302	9,302	9,302		9,302.00
101-13-442-54432 Public Safety Center (PSC) - Base	-2,413	12,500	12,500	6,000		6,000.00
101-13-442-54434 Public Safety Center (PSC) Elevator I	1,072	1,550	1,550	1,550		1,550.00
101-13-442-54435 Morgue - Base	537	0	653	1,000		1,000.00
101-13-442-54438 915-917 Boonville Public Adm - Base	1,817	6,000	6,000	5,000		5,000.00
101-13-442-54441 911&921 Boonville Juvenile - Base	354	0	285	1,000		1,000.00
Total Maintenance	343,959	582,793	627,731	268,452		515,172.00
101-13-442-55501 Office Supplies - Building Operations	855	1,200	1,200	1,200		1,200.00
101-13-442-55551 Janitor Supplies - Building Ops (HCH)	13,685	16,000	16,000	16,000		16,000.00
101-13-442-55552 Janitor Supplies - Admin Building	939	2,600	2,600	2,600		2,600.00
101-13-442-55553 Janitor Supplies - 843 Boonville	4	0	0	0		0.00
101-13-442-55554 Janitor Supplies - 833-843 Boonville	4	0	0	0		0.00
101-13-442-55555 Janitor Supplies - Juvenile	7,599	8,000	8,000	8,000		8,000.00
101-13-442-55556 Janitor Supplies - Justice Center	6,636	7,400	7,400	7,400		7,400.00
101-13-442-55557 Janitor Supplies - Archives	638	1,000	1,000	1,000		1,000.00

Account Number	2014 Actuals	2015 Budget	2015 Year End Est.	2016 Recommended	Detail	2016 Appropriated
101-13-442-55558 Janitor Supplies - Judicial Building	8,558	18,500	18,500	18,500		18,500.00
101-13-442-55559 Janitor Supplies - PSC	8,411	6,000	6,000	6,000		6,000.00
101-13-442-55561 Janitorial Supplies - 915-917 Boonville	1,194	2,700	2,700	2,700		2,700.00
101-13-442-55562 Janitorial Supplies - 911&921 Boonvil	788	0	500	500		500.00
101-13-442-55563 Janitorial Supplies - Morgue	1,067	0	500	1,000		1,000.00
101-13-442-55595 Safety Supplies - Building Operations	633	2,000	2,000	2,000		2,000.00
101-13-442-55596 Small Tools - Building Operations <u>Line Item Detail</u>	5,052	11,529	11,529	6,000		6,000.00
To purchase new, replacement tools needed to	o perform daily	repairs to ca	impus buildings		6,000.00	
Total Supplies	56,063	76,929	77,929	72,900		72,900.00
101-13-442-56611 Building Operations - Capital 	0	14,800	18,104	4,500		17,465.52
Maintenance Management Software 8 AED defibulators					4,500.00 12,965.52	
Total Capital and Equipment	0	14,800	18,104	4,500		17,465.52
Total Building Operations	994,242	1,418,498	1,326,686	1,131,613		1,399,540.66

## **Program Description**

Resource Management budget includes three of the five divisions: Planning and Zoning, Building Regulations, and Environmental. The two other divisions (Building Operations and General Services) are budgeted individually.

The Planning and Zoning division administers the zoning and subdivision regulations, as well as long range planning through the comprehensive plan for the unincorporated areas of Greene County. This division is also responsible for guiding the development of the County with regard to all classification of land use, i.e. residential, environmental, industrial, recreational, etc., taking into consideration population patterns and densities, environmental and physical constraints, transportation networks and the comprehensive plan, to determine the highest and best use of land resources.

The Building Regulations division reviews building and site development plans, assesses fees, and issues required permits. During building construction, scheduled inspections of electrical, plumbing, mechanical, and structural systems are made. This office also issues occupancy permits, assists in

### Summary of Expenditures

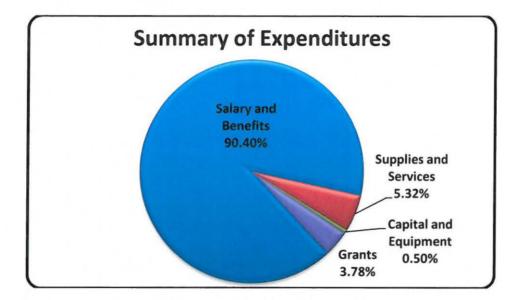
enforcing zoning ordinances and handles inquiries regarding building and private property problems.

The Environmental division administers the County's stormwater, sinkhole, erosion and sediment control, floodplain and on-site wastewater system regulations. This division reviews proposed development plans and plats for compliance with environmental regulations, performs field inspections and provides information to developers, consultants and the general public regarding environmental issues.

## **Budget Highlights**

- 3.16% of General Fund Budget
- Addition of 1 FTE (Permit Specialist)
- Capital Copier
- Code Enforcement Officer started late 2015

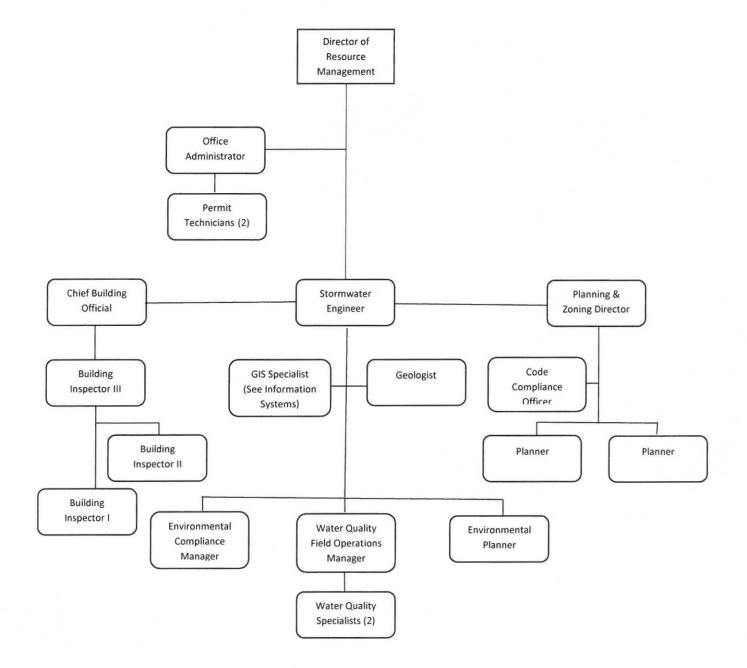
	2014 Actuals	2015 Estimate	2016 Budget
Salary and Benefits	\$ 715,252	\$ 816,849	\$ 1,150,532
Supplies and Services:			
Contractual	4,243	51,350	51,150
Training and Meetings	730	1,300	2,300
Maintenance	-	-	-
Supplies	4,601	9,100	14,250
Total Supplies and Services:	9,574	61,750	67,700
Capital and Equipment	-	5,000	6,400
Other	<del></del>	30,000	60,000
Grants	-	43,800	48,100
TOTAL	\$ 724,826	\$ 957,399	\$ 1,332,732



## Personnel Data

	2014	2015	2016
	Budget	Budget	Budget
Director of Resource Management	1	1	1
Planning and Zoning Director	1	1	1
Senior Planner	0	0	1
GIS Specialist	0	0	1
Stormwater Engineer	1	1	1
Chief Building Official	1	1	1
Water Quality Field Operations	1	1	1
Water Quality Specialist	2	2	2
Building Inspector	3	3	3
Planner	1	1	1
Code Compliance Officer	0	1	1
Environmental Engineer/Planner	0	0	2
Environmental Compliance Manager	0	0	1
Permit Technician	1	2	3
Administrative Assistant (PT)	0	1	1
Total	13	12	18

# **Organization Chart**



Account Number	2014 Actuals	2015 Budget	2015 Year End Est.	2016 Recommended	Detail	2016 Appropriated
101-42-444-51102 Salary - Resource Mgmt	557,153	675,757		843,425		854,436.87
Line Item Detail					00 400 00	
Planning & Zoning Director currently part-time Position Budgets					-69,139.20	
1501-001 PLANNING & ZONING DIRECTOR	8		8-14-57-14	1. 18 M	69,139.20	
1502-001 PLANNER					38,290.72	
1505-001 SENIOR PLANNER					54,595.15	
1507-003 GIS SPECIALIST					12,966.00	
1603-001 CHIEF BUILDING OFFICIAL					63,682.84	
1604-001 BUILDING INSPECTOR I					36,518.81	
1606-001 BUILDING INSPECTOR II					44,316.09	
1610-001 BUILDING INSPECTOR III					47,844.72	
1611-001 DIRECTOR OF RESOURCE MGT					95,645.61	
1612-001 CODE COMPLIANCE OFFICER					35,455.16	
1614-001 PERMIT TECHNICIAN					33,445.28	
1614-002 PERMIT TECHNICIAN					28,964.71	
1614-003 PERMIT TECHNICIAN					28,121.08	
1703-001 WATER QUALITY SPECIALIST					45,565.36	
1703-004 WATER QUALITY SPECIALIST					41,855.00	
1704-001 WATER QUALITY FIELD OPERA	TIONS				51,165.87	
1705-001 STORMWATER ENGINEER (17)*					70,867.68	
1706-001 ENVIRONMENTAL ENGINEER/PL					48,794.23	
1706-002 ENVIRONMENTAL ENGINEER/PL					47,366.86	
1709-001 ENVIRONMENTAL COMPLIANCE	MGR				28,975.69	
101-42-444-51109 Vacancy Adjustment - Resource Mgmt Line Item Detail						-19,250.46
Vacancy Rate of 2%	XX				-19,250.46	
vacancy rate of 270					-19,200.40	
101-42-444-51111 Salary - Part-Time, Resource Mgmt Position Budgets	0	0	17,681	43,879		62,757.13
1599-502 PLANNING & ZONING DIRECTOR 1602-501 ADMINISTRATIVE ASSISTANT, P.					43,878.69 18,878.43	
101-42-444-51201 FICA - Resource Mgmt	39,520	48,647	44,942	68,531		71,946.36
101-42-444-51211 LAGERS - Resource Mgmt	41,542	42,030	34,716	38,783		40,199.83
101-42-444-51221 Group Insurance - Resource Mgmt	64,588	93,760	75,303	121,020		121,019.93
101-42-444-51301 Worker's Compensation - Resource N	12,449	14,403	13,059	19,969		19,422.58
Total Salary and Benefits	715,252	874,598	816,849	1,135,606		1,150,532.24
101-42-444-52201 Contract Labor - Resource Mgmt Line Item Detail	0	31,600	31,600	21,400		21,400.00
2016, James River MS4/TMDL Monitoring Plan Mowing County-owned properties in 2016;	n with OEWRI	(MSU) - \$260	00.00 due quarte	erly;	10,400.00 11,000.00	
101-42-444-52253 Engineering/Consulting - Resource M	0	3,500	3,500	3,500		3,500.00
Line Item Detail Iniitial request for 2016 - WCO/S. Dry Sac Stre	amgage:				3,500.00	
	5				0,000,000	
101-42-444-52257 Legal Counsel - Resource Mgmt	4,152	26,000	16,000	26,000		26,000.00
Line Item Detail						
Initial request for 2016;	0				26,000.00	
101-42-444-52267 Recording Fees - Resource Mgmt	91	250	250	250		250.00
Line Item Detail						
2016 Recording Fees;					250.00	
Total Contractual	4,243	61,350	51,350	51,150		51,150.00

Account Number	2014 Actuals	2015 Budget	2015 Year End Est.	2016 Recommended	Detail	2016 Appropriated
101-42-444-53306 Dues & Subscriptions - Resource Mgr Line Item Detail	730	1,300	1,300	2,300		2,300.00
Initial request for 2016; Increase to cover staff;					1,300.00 1,000.00	
Total Training and Meetings	730	1,300	1,300	2,300		2,300.00
101-42-444-55501 Office Supplies - Resource Mgmt	2,101	7,500	7,500	6,000		6,000.00
101-42-444-55541 Legal Publication - Resource Mgmt	100	250	250	250		250.00
101-42-444-55542 Legal Publications-Applicant - RM	2,400	0	350	2,000		2,000.00
101-42-444-55595 Safety Supplies - Resource Managerr Line Item Detail	0	1,000	1,000	6,000		6,000.00
2016, Initial request; Additional to cover added staff in 2016;					1,000.00 5,000.00	
Total Supplies	4,601	8,750	9,100	14,250		14,250.00
101-42-444-56611 Capital - Resource Mgmt Line Item Detail	0	5,000	5,000	6,400		6,400.00
2016, Copier lease - new or replacement (3	yr. lease);				6,400.00	
Total Capital and Equipment	0	5,000	5,000	6,400		6,400.00
101-42-444-57722 Code Enforcement - Resource Mgmt	0	30,000	30,000	60,000		60,000.00
Code enforcement abatement for 2016;					60,000.00	
Total Other	0	30,000	30,000	60,000		60,000.00
101-42-444-58801 Planning Commission - Resource Mg Line Item Detail	0	1,800	1,800	3,600		3,600.00
Initial request for 2016;					3,600.00	
101-42-444-58811 Riverbluff Cave	0	10,000	10,000	12,000		12,000.00
Line Item Detail Operation costs for Riverbluff Cave utilities, r Anticipate increase in utilities and insurance du			nisc. upkeep;		10,000.00 2,000.00	
101-42-444-58899 Community Awareness <u>Line Item Detail</u>	0	32,000	32,000	32,500		32,500.00
Watershed Committee of the Ozarks, initial req James River Basin Partnership - \$5000 annual Project WET (Water Education for Teachers) Partnership for Sustainability Tri-State Water Coalition (previously paid out o	contribution; S	\$1500 for rain	barrel rebate p	roject;	15,000.00 6,500.00 10,000.00 500.00 500.00	
Total Grants	0	43,800	43,800	48,100		48,100.00
Total Resource Management	724,826	1,024,798	957,399	1,317,806		1,332,732.24

## **Program Description**

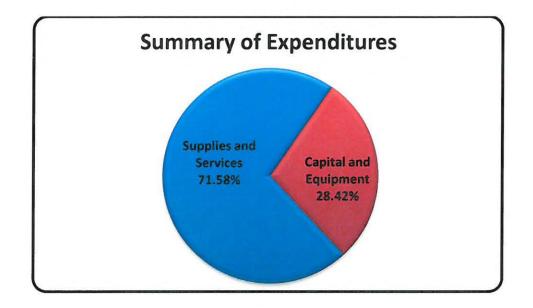
General Fund vehicles are purchased through Vehicle Services. Vehicle maintenance, including labor provided by Road and Bridge, and fuel costs for General Fund vehicles are charged to Vehicle Services.

## **Budget Highlights**

- 1.97% of General Fund Budget
- Estimate of \$2.25 per gallon
- Total of approximately 150,500 gallons of estimated
- Replacement of 11 Chargers Sheriff staff

## Summary of Expenditures

		2014 Actuals		2015 Estimate		2016 Budget
Salary and Benefits	\$	-	\$	-	\$	-
Supplies and Services:						
Contractual		41,507		50,000		50,000
Training and Meetings	(	605,106		453,929		545,520
Maintenance				1		-
Supplies		-		-		-
Total Supplies and Services:	(	646,613		503,929		595,520
Capital and Equipment		-		386,945		236,500
Other		-		-		-
Grants				<del></del> (		-
TOTAL	\$ 6	646,613	\$	890,874	\$	832,020
	-					



Account Number	2014 Actuals	2015 Budget	2015 Year End Est.	2016 Recommended		2016 ropriated
101-13-501-52242 Contract Vehicle Operations	41,507	50,000	50,000	50,000		50,000.00
Total Contractual	41,507	50,000	50,000	50,000		50,000.00
101-13-501-53312 Vehicle Operation - Sheriff	250,660	200,000	190,359	200,000	:	200,000.00
101-13-501-53313 Vehicle Operation - Environmental	6,126	10,500	7,889	10,500		10,500.00
101-13-501-53315 Vehicle Operation - Emergency Mana	6,120	6,200	7,194	6,500		6,500.00
101-13-501-53317 Vehicle Operation - Building Regulatic	10,088	10,000	11,454	12,000		12,000.00
101-13-501-53318 Vehicle Operation - Prosecuting Attor	1,846	1,200	706	1,200		1,200.00
101-13-501-53319 Vehicle Operation - Juvenile	7,673	6,400	3,929	6,400		6,400.00
101-13-501-53321 Vehicle Operation - PA Title IV-D	242	650	270	650		650.00
101-13-501-53322 Vehicle Operation - Pre-Trial	408	800	280	600		600.00
101-13-501-53323 Vehicle Operation - County Administra	223	200	232	250		250.00
101-13-501-53324 Vehicle Fuel - Sheriff	313,865	300,000	226,724	300,000	3	00,000.00
101-13-501-53326 Vehicle Operation - Information Syste	151	300	75	300		300.00
101-13-501-53327 Vehicle Operations - Public Admin	605	620	465	620		620.00
101-13-501-53328 Vehicle Operations - Animal Control	290	800	927	1,000		1,000.00
101-13-501-53331 Vehicle Operation - Building Operation	6,809	5,500	3,425	5,500		5,500.00
Total Training and Meetings	605,107	543,170	453,929	545,520	5	45,520.00
101-13-501-56611 Capital - Vehicle Service Center Line Item Detail	0	387,500	386,945	0	2	36,500.00
Replace and outfit 11 Chargers w/ used 21,50	0 ea				236,500.00	
Total Capital and Equipment	0	387,500	386,945	0	2	36,500.00
Total Vehicle Service Center	646,613	980,670	890,874	595,520	8	32,020.00

# **Health Department**

## Program Description

Greene County reimburses the City of Springfield for selected County program expenses within the Springfield – Greene County Health Department. There are five divisions within the Health Department: Division of Administration, Division of Community Health and Epidemiology, Division of Maternal Child and Family Health, Division of Chronic Disease Prevention, and the Division of Environmental Compliance.

Division of Administration programs include general departmental administration, vital records, business office, emergency preparedness, and contract management.

Division of Community Health and Epidemiology programs include disease prevention and control,

laboratory services, communicable disease testing and clinics, and data analysis.

The Division of Maternal Child and Family Health is responsible for the WIC program, immunizations, prenatal case work, and community health promotion through public health nursing outreach.

The Division of Chronic Disease Prevention includes a community wellness programs to prevent and mitigate the effects of chronic diseases. It also includes the City of Springfield's corporate wellness program, inBalance.

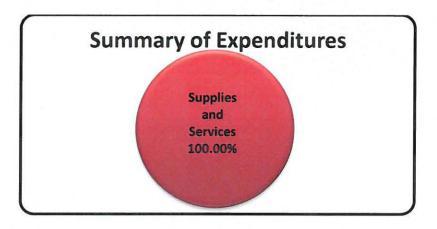
The Environmental Compliance Division includes programs for milk inspection, food service inspections, and animal control.

## **Budget Highlights**

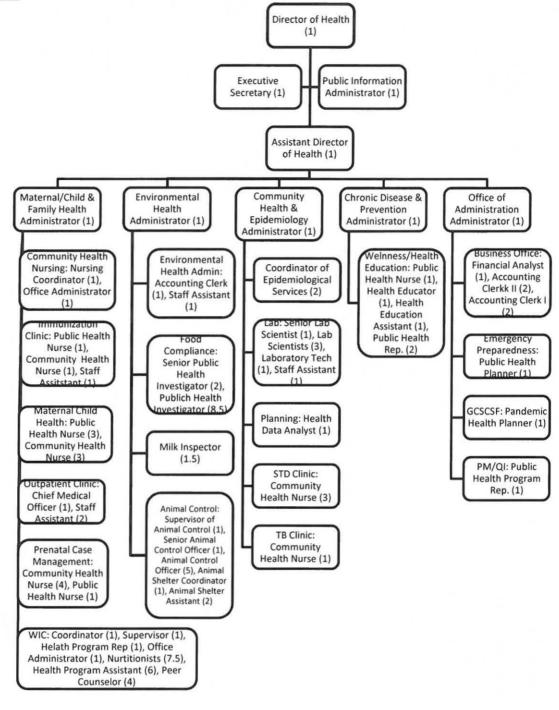
2.82% of General Fund Budget

	2014 Actuals	1	2015 timate	2016 Budget		
Salary and Benefits	\$ -	\$	-	\$	_	
Supplies and Services:						
Contractual	690,222	2	940,787		1,191,352	
Training and Meetings	-		-	6.6.5	-	
Maintenance	-		-		-	
Supplies	-		-		<b>F</b>	
Total Supplies and Services:	690,222		940,787	1,19	91,352	
Capital and Equipment	-		÷		=/	
Other	-		-		-	
Grants	-		-			
TOTAL	\$ 690,222	\$	940,787	\$ 1,19	1,352	





## **Organizational Chart**



Account Number	2014 Actuals	2015 Budget	2015 Year End Est.	2016 Recommended	Detail	2016 Appropriated
101-51-511-52812 Food & Beverage Control - Health De	187,714	220,267	220,267	278,933		278,933.00
Line Item Detail						_
Incremental annual increase as per agreement	. (\$250,564 in	crease in buc	dget overall)		278,933.00	
101-51-511-52813 Water Supplies - Health Dept.	20,105	27,236	27,236	34,490		34,490.00
Line Item Detail					24 400 00	
Incremental annual increase as per agreement					34,490.00	
101-51-511-52817 Communicable Disease Cntrl Health Line Item Detail	137,803	159,540	159,540	202,031		202,031.00
Incremental annual increase as per agreement			and the second sec		202,031.00	
					1000 ASC 1005	
101-51-511-52818 Immunizable Disease Cntrl Health D	17,292	117,597	117,597	148,917		148,917.00
Line Item Detail						
Incremental annual increase as per agreement					148,917.00	
	00.054	04 454	04.454	440.000		110 000 00
101-51-511-52819 Maternal Health - Health Dept.	86,051	94,151	94,151	119,226		119,226.00
Line Item Detail Incremental annual increase as per agreement					119,226.00	
incremental annual increase as per agreement					119,220.00	
101-51-511-52823 Vital Records - Health Dept.	56,301	76,665	76,665	97,083		97,083.00
Line Item Detail						
Incremental annual increase as per agreement					97,083.00	
101-51-511-52831 Community Nursing - Health Dept.	56,735	44,759	44,759	56,680		56,680.00
Line Item Detail						
Incremental annual increase as per agreement					56,680.00	
101-51-511-52832 Emergency Preparedness - Health De	20,608	16,258	16,258	20,588		20,588.00
Line Item Detail					00 500 00	
Incremental annual increase as per agreement					20,588.00	
101-51-511-52833 Laboratory - Health Dept.	107,613	84,898	84,898	107,510		107,510.00
Line Item Detail						
Incremental annual increase as per agreement					107,510.00	
	2	54 740	54 740	05 500		05 500 00
101-51-511-52834 Chronic Disease Prevention	0	51,742	51,742	65,523		65,523.00
Line Item Detail Incremental annual increase as per agreement					65.523.00	
incremental annual increase as per agreement					05,525.00	
101-51-511-52835 Jordan Valley Services	0	47,674	47,674	60,371		60,371.00
Line Item Detail						
Incremental annual increase as per agreement					60,371.00	
- Antopological addition of annual of a fraction that the second of the second						
Total Contractual	690,222	940,787	940,787	1,191,352		1,191,352.00
Total Health Department	690,222	940,787	940,787	1,191,352		1,191,352.00

# County Operations, Contracts, Transfers, and Contingency

## **Program Description**

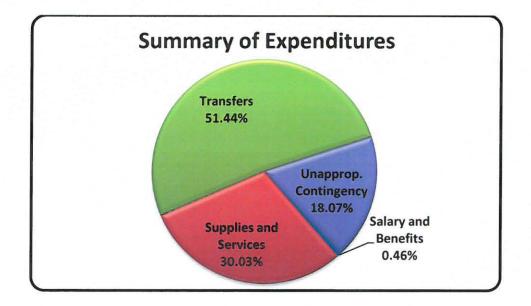
**Budget Highlights** 

No Description

• 15.59% of General Revenue Budget


## Summary of Expenditures

	2014 Actuals	2015 Estimate	2016 Budget	
Salary and Benefits	\$ 20,221	\$ 20,300	\$ 30,000	
Supplies and Services:				
Contractual	1,206,714	1,394,626	1,713,423	
Training and Meetings	472	31,156	50,648	
Maintenance	-		-	
Supplies	168,215	190,000	210,000	
Total Supplies and Services:	1,375,401	1,615,782	1,974,071	
Capital and Equipment		-	-	
Other	-	-	-	
Grants		1 <del></del>	-	
Transfers	5,239,274	1,553,250	3,381,491	
Unappropriated Contingency	-	-	1,187,693	
TOTAL	\$ 6,634,896	\$ 3,189,332	\$ 6,573,255	



Account Number	2014 Actuals	2015 Budget	2015 Year End Est.	2016 Recommended	Detail	2016 Appropriated
101-14-521-51401 Unemployment Insurance - GR	20,221	50,000	20,300	30,000		30,000.00
Total Salary and Benefits	20,221	50,000	20,300	30,000		30,000.00
101-14-521-52211 Liability Insurance	91,207	86,000	102,755	110,000		110,000.00
101-14-521-52212 Building & Liability Insurance	52,834	55,000	48,374	55,000		55,000.00
101-14-521-52221 Utilities	764,729	775,000	797,000	810,000		810,000.00
101-14-521-52225 Telephone - GR	28,933	30,000	29,220	28,908		28,908.00
101-14-521-52226 Mobile Communication	78,336	70,560	77,200	80,892		80,892.14
101-14-521-52227 Management Allowance				0		25,200.00
101-14-521-52231 Agri. Extension Center	10,000	27,000	27,000	27,000		36,000.00
101-14-521-52233 Armored Car Service	13,332	14,400	14,208	14,250		14,250.00
101-14-521-52235 Bonds-County Officials	2,772	4,478	4,903	3,040		3,040.00
101-14-521-52236 Campus Master Plan	37,406	50,000	70,000	75,000		0.00
101-14-521-52253 Independent Auditor	0	40,000	40,000	40,000		44,500.00
Added EDP component review	7476-98				4,500.00	
101-14-521-52262 Petit Jury Script	39,000	60,000	55,000	60,000		60,000.00
101-14-521-52264 Rent-Cox Tower	0	100,000	0	116,667		116,666.67
Rent - Prosecuting Attorney					116,666.67	
101-14-521-52265 Rent-Public Defender	88,165	88,165	88,165	88,166		88,166.00
101-14-521-52267 Alternatives to Incarceration				0		200,000.00
101-14-521-52269 Strafford TIF	0	10,500	10,800	10,800		10,800.00
101-14-521-52915 Legislative Services	0	30,000	30,000	30,000		30,000.00
Total Contractual	1,206,714	1,441,103	1,394,626	1,549,723		1,713,422.81
101-14-521-53301 Training & Meetings - County Officials Line Item Detail	472	4,800	4,800	900		6,360.00
Annual LAGERS Meeting Gathering of the Games					900.00 5,460.00	<u></u>
101-14-521-53337 MAC/NACO	0	18,200	18,668	18,803		18,803.00
101-14-521-53338 SW MO Council of Government	0	2,500	5,000	2,500		2,500.00
101-14-521-53339 Other Dues (Chamber) Line Item Detail	0	2,585	2,688	7,035		22,985.00
Chamber Springfield Visitors - State Basketball Tourney Council of Champions SREP Salute to Legislators Total Training and Meetings	472	28,085	31,156	29,238	7,035.00 5,000.00 4,000.00 5,000.00 1,950.00	50,648.00
		67.	020	(Z		173

Accou	nt Number	2014 Actuals	2015 Budget	2015 Year End Est.	2016 Recommended	Detail	2016 Appropriated
101-14	-521-55521 County Postage Line Item Detail	168,215	190,000	190,000	210,000		210,000.00
	County Clerk opted to go to two-up voter id	cards as oppose	ed to 4-up card	ls.		210,000.00	
Total	Supplies	168,215	190,000	190,000	210,000		210,000.00
Total	County Operations	1,395,622	1,709,188	1,636,082	1,818,961		2,004,070.81
101-14	-531-52256 Judicial Building Lease	100,950	38,000	37,973	0		0.00
Total	Contractual	100,950	38,000	37,973	0		0.00
Total	Contracts	100,950	38,000	37,973	0		0.00
101-19	-911-59902 Transfer to Property Improvement	659,628	0	0	0		0.00
101-19	-911-59904 Transfer to LEST Fund	4,454,651	1,245,685	1,200,685	701,532		700,074.10
101-19	-911-59905 Transfer to Bond Fund	124,995	1,373,150	352,565	2,456,105		2,322,988.04
101-19	911-59906 Transfer to Road & Bridge Fund				0		57,000.00
101-19	-911-59907 Transfer to Restricted Funds				0		301,428.79
	Line Item Detail					204 400 70	
	Set Aside for 27th Payperiod for General Re	venue and LES				301,428.79	
Total	Transfers	5,239,274	2,618,835	1,553,250	3,157,637		3,381,490.93
Total	Transfers	5,239,274	2,618,835	1,553,250	3,157,637		3,381,490.93
101-19	921-59999 Unappropriated Contingency - GR	0	1,062,450	0	1,187,693		1,187,693.00
Total	Transfers	0	1,062,450	0	1,187,693		1,187,693.00
Total	Unapprop. Contingency	0	1,062,450	0	1,187,693		1,187,693.00
Total	General Revenue	34,978,562	38,558,730	34,396,626	40,727,359		42,176,175.43



# **Road and Bridge**

Summary of Expenditures

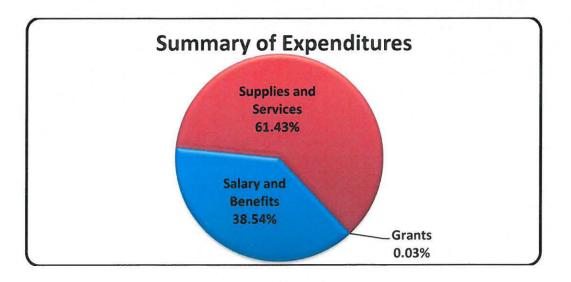
## **Program Description**

The Greene County Highway Department is responsible for maintaining 1,284 miles of roadway, over 8,000 acres of right-of-way and maintains County rolling stock and equipment. The County Maintenance duties of the department include vegetation control, snow removal, bridge maintenance, pavement maintenance, box culvert maintenance and construction, road widening, shoulder stabilization, pipe installation, and the removal of dead animals. The department also contracts road paving and large construction projects.

## **Budget Highlights**

- FR 170/Republic Rd Road Widening
- Farm Road 89/Lynn Street Road Widening
- Farm Road 167 (2) Bridge Replacements
- Farm Road 235 & Farm Road 102 Bridge Replacement
- Kansas Extension Project

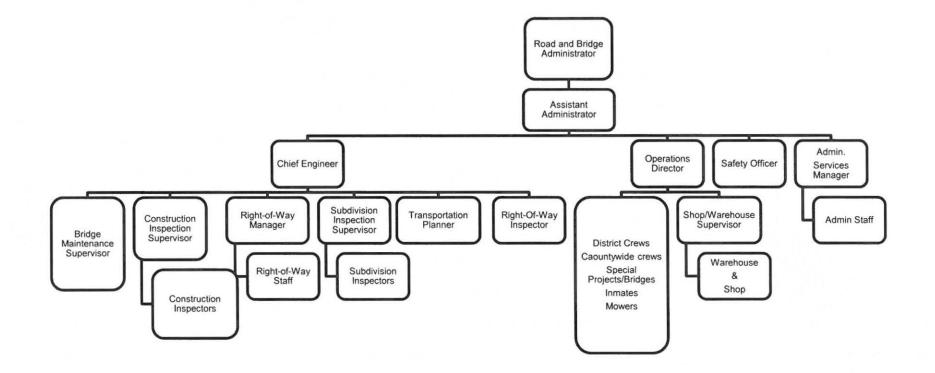
	2014 Actuals	2015 Estimate	2016 Budget
Salary and Benefits	\$ 5,949,495	\$ 6,347,077	\$ 7,341,776
Supplies and Services: Contractual Training and Meetings Maintenance Supplies Total Supplies and Services:	 2,336,118 446,634 333,601 8,779,165 11,895,518	2,552,695 400,500 304,007 8,641,010 11,898,212	2,550,697 413,315 330,695 8,408,377 11,703,084
Capital and Equipment Other Grants TOTAL	\$ 6,131,041 - 13,071 23,989,125	\$ 7,477,278 - 13,071 25,735,638	\$ 9,030,662 - 6,050 28,081,572



# Road and Bridge

## Personnel Data

	2014 Budget	2015 Budget	2016 Budget
Highway Administrator	1	1	1
Assistant Administrator	1	1	1
Chief Engineer	1	1	1
Operations Director	1	1	1
Civil Engineer/Planner	1	1	0
Project Manager	1	1	2
Survey Supervisor	1	1	1
Administrative Services Manager	1	1	1
District Supervisor	3	3	3
Special Projects Supervisor	1	1	1
Construction Inspection Supervisor	1	1	1
Bridge Maintenance Supervisor	1	1	1
Traffic Control Supervisor	1	1	1
Shop Warehouse Supervisor	1	1	1
Safety Officer	1	1	1
Subdivision Inspection Supervisor	1	1	1
Environmental Engineer/Transportation Planner	1	1	1
Inspector II	3	3	3
Right of Way Inspector	1	1	1
Inspector III	2	3	3
Project Bridge Inspector II	1	1	1
Right of Way Agent	1	1	1
Shop Foremen	1	1	1
Survey Technician	1	1	1
Crew Leader	5	5	5
Materials Manager	1	1	1
Mechanics	9	9	8
Night Foreman	1	1	1
Traffic Control Specialist	1	1	1
Maintenance Specialist	8	8	8
Inmate Crew Leader	1	1	1
Traffic Control Technician	3	3	3
Senior Maintenance Crew Worker	21	21	21
Accounts Payable Coordinator	1	1	1
Warehouse Supply Agent	3	3	3
Maintenance Crew Worker	37	37	37
Administrative Clerk II	1	1	1
Clerical Coordinator/Admin. Secretary	1	1	1
Assistant Stormwater Engineer	0.5	0.5	0.5
Purchasing Coordinator	1	1	1
Total	123.5	124.5	124.5



		2014 Actuals	2015 Budget	2015 Year End Est	2016 Recommended	2016 Appropriated
Account # 201-94-41101	Account Title Real Property	4,658,474	4,646,600	4,677,590	4,268,000	4,268,000.00
201-94-41101	Personal Property	967,813	946,000	1,006,152	887,550	887,550.00
201-94-41102	Railroad & Utility	108,370	109,300	109,021	106,676	106,675.70
201-94-41104	Sur Tax	967,935	950,000	967,773	938,960	938,960.00
201-94-41105	Payments in Lieu of Tax	12,736	8,300	13,820	14,490	14,490.00
201-94-41111	County Sales Tax	12,429,769	12,554,066	12,900,000	13,253,800	13,253,800.00
201-94-41112	Motor Vehicle Sales Tax	647,128	625,000	625,000	656,250	656,250.00
201-94-41121	Financial Inst. Tax	9,347	9,000	9,000	9,588	9,588.00
Total	Taxes	19,801,573	19,848,266	20,308,356	20,135,314	20,135,313.70
201-96-42131	Collector Fees	-56,797	-65,000	-67,605	-52,380	-52,380.00
201-96-42132	Collector Assessment Fee	-35,887	-35,000	-33,886	-32,740	-32,740.00
Total	Collector Commission	-92,684	-100,000	-101,491	-85,120	-85,120.00
201-91-43424	Inspection Fees	10,955	14,000	14,000	15,000	15,000.00
201-91-43611	Right of Way Permits	10,055	10,000	10,000	10,000	10,000.00
Total	Licenses & Permits	21,010	24,000	24,000	25,000	25,000.00
201-91-44614	Sidewalks - District 4	0	12,880	12,880	9,000	9,000.00
Total	Fees & Charges	0	12,880	12,880	9,000	9,000.00
201-93-45611	Special Bridge Project	1,031,535	2,030,000	2,715,000	1,550,000	1,550,000.00
Total	Federal Revenue	1,031,535	2,030,000	2,715,000	1,550,000	1,550,000.00
201-94-46611	CART	2,516,217	2,460,000	2,460,000	2,500,000	2,500,000.00
201-94-46612	Mo Vehicle Fee Inc	350,872	360,000	360,000	350,000	350,000.00
Total	State Revenue	2,867,090	2,820,000	2,820,000	2,850,000	2,850,000.00
201-91-47612	Signs	347	5,000	10,000	3,000	3,000.00
201-93-47611	Special Road Project	32,379	1,248,000	1,948,000	2,050,000	2,050,000.00
201-93-47619	Other Grants	176	0	0	0	0.00
Total	Other Jurisdiction Revenue	32,901	1,253,000	1,958,000	2,053,000	2,053,000.00
201-65-48701	Employees Misc Fund Receipts	429	400	400	400	400.00
201-91-48103	Maps	52	100	75	75	75.00 6,000.00
201-91-48111	Material Sales - Road & Bridge	5,734	8,000	8,000 29,000	6,000 29,000	29,000.00
201-91-48121	Rent & Utilities	16,000 160,648	15,000 70,000	193,448	70,000	70,000.00
201-96-48196 201-96-48197	Sales of Surplus Property Insurance Claims & Reimbursement	100,048	403	7,050	5,000	5,000.00
201-96-48197	Other Misc	-7,154	10,000	66,546	57,000	57,000.00
201-96-48635	Vehicle Service Center Reimbursemen	400,022	350,000	350,000	375,000	375,000.00
Total	Other Revenue	575,730	453,903	654,519	542,475	542,475.00
201-95-49111	Bank Interest - R&B	1,392	1,500	1,500	10,000	10,000.00
201-95-49112	Investment Interest	64,675	80,000	83,000	90,000	90,000.00
201-95-49113	Interest on State Tax	3	0	3	0	0.00
201-95-49114	Interest on Delinquent Property Tax	43,166	55,000	49,094	50,000	50,000.00
Total	Interest, Trasfers & Loan Proceeds	109,236	136,500	133,597	150,000	150,000.00
Total	Road & Bridge	24,346,390	26,478,549	28,524,860	27,229,669	27,229,668.70

Account Number	2014 Actuals	2015 Budget	2015 Year End Est.	2016 Recommended	Detail	2016 Appropriated
201-62-561-51102 Salary - Bargaining Unit, Road & Bridgets	2,303,617	2,591,023	2,460,635	2,687,940		2,756,024.12
2027-001 TRAFFIC CONTROL TECHNICIAN	1				37,171.16	
2027-002 TRAFFIC CONTROL TECHNICIAN					31,314.39	
2027-003 TRAFFIC CONTROL TECHNICIAN					33,224.87	
2034-001 TRAFFIC CONTROL SPECIALIST					33,839.74	
2041-001 WAREHOUSE SUPPLY AGENT					29,843.10	
2041-002 WAREHOUSE SUPPLY AGENT					36,202.00	
2041-003 WAREHOUSE SUPPLY AGENT					28,964.71	
2042-001 MAINTENANCE CREW WORKER					28,964.71	
2042-002 MAINTENANCE CREW WORKER					37,142.60	
2042-003 MAINTENANCE CREW WORKER					34,387.71	
2042-004 MAINTENANCE CREW WORKER					36,202.00	
2042-005 MAINTENANCE CREW WORKER					36,202.00	
2042-006 MAINTENANCE CREW WORKER					36,202.00	
2042-007 MAINTENANCE CREW WORKER					28,121.08	
2042-008 MAINTENANCE CREW WORKER					32,546.69	
2042-009 MAINTENANCE CREW WORKER					28,964.71	
2042-010 MAINTENANCE CREW WORKER					35,283.28	
2042-011 MAINTENANCE CREW WORKER					35,283.28	
2042-012 MAINTENANCE CREW WORKER					28,121.08	
2042-013 MAINTENANCE CREW WORKER					28,964.71	
2042-014 MAINTENANCE CREW WORKER					28,964.71	
2042-015 MAINTENANCE CREW WORKER					28,121.08	
2042-016 MAINTENANCE CREW WORKER					34,387.71	
2042-017 MAINTENANCE CREW WORKER					35,283.28	
2042-018 MAINTENANCE CREW WORKER					35,283.28	
2042-019 MAINTENANCE CREW WORKER					35,283.28	
2042-020 MAINTENANCE CREW WORKER					34,387.71	
2042-021 MAINTENANCE CREW WORKER 2042-022 MAINTENANCE CREW WORKER					34,387.71	
2042-022 MAINTENANCE CREW WORKER					32,546.69 28,121.08	
2042-023 MAINTENANCE CREW WORKER					28,964.71	
2042-025 MAINTENANCE CREW WORKER					28,121.08	
2042-026 MAINTENANCE CREW WORKER					33,445.28	
2042-027 MAINTENANCE CREW WORKER					32,546.69	
2042-028 MAINTENANCE CREW WORKER					28,121.08	
2042-029 MAINTENANCE CREW WORKER					32,546.69	
2042-030 MAINTENANCE CREW WORKER					28,964.71	
2042-031 MAINTENANCE CREW WORKER					33,445.28	
2042-032 MAINTENANCE CREW WORKER					28,964.71	
2042-033 MAINTENANCE CREW WORKER					28,964.71	
2042-034 MAINTENANCE CREW WORKER					29,843.10	
2042-035 MAINTENANCE CREW WORKER					32,546.69	
2042-036 MAINTENANCE CREW WORKER					28,121.08	
2042-037 MAINTENANCE CREW WORKER					29,843.10	
2043-001 SENIOR MAINTENANCE CREW W					32,258.65	
2043-002 SENIOR MAINTENANCE CREW W					32,258.65	
2043-003 SENIOR MAINTENANCE CREW W					31,314.39	
2043-004 SENIOR MAINTENANCE CREW W					32,258.65	
2043-005 SENIOR MAINTENANCE CREW W					30,402.32	
2043-006 SENIOR MAINTENANCE CREW W					31,314.39	
2043-007 SENIOR MAINTENANCE CREW W					37,171.16	
2043-008 SENIOR MAINTENANCE CREW W					36,162.98	
2043-009 SENIOR MAINTENANCE CREW W					33,224.87	
2043-010 SENIOR MAINTENANCE CREW W					32,258.65	
2043-011 SENIOR MAINTENANCE CREW W 2043-012 SENIOR MAINTENANCE CREW W					36,162.98 37,171.16	
2043-012 SENIOR MAINTENANCE CREW W 2043-013 SENIOR MAINTENANCE CREW W					36,162.98	
2043-014 SENIOR MAINTENANCE CREW W					36,162.98	
2043-015 SENIOR MAINTENANCE CREW W					36,162.98	
2043-016 SENIOR MAINTENANCE CREW W					31,314.39	
2043-017 SENIOR MAINTENANCE CREW W					35,176.72	
2043-018 SENIOR MAINTENANCE CREW W					32,258.65	
2043-019 SENIOR MAINTENANCE CREW W					30,402.32	
2043-020 SENIOR MAINTENANCE CREW W					36,162.98	
2043-021 SENIOR MAINTENANCE CREW W					31,314.39	
2044-002 MAINTENANCE SPECIALIST					34,849.89	
2044-003 MAINTENANCE SPECIALIST					40,173.79	
2044-004 MAINTENANCE SPECIALIST					39,077.94	
					10	

	2014	2015	2015	2016		2016
Account Number	Actuals	Budget	Year End Est.	Recommended	Detail	Appropriated
2044-005 MAINTENANCE SPECIALIST					42,283.06	
2044-006 MAINTENANCE SPECIALIST					39,077.94	
2044-007 MAINTENANCE SPECIALIST 2044-008 MAINTENANCE SPECIALIST					32,854.12 38,025.93	
2044-009 MAINTENANCE SPECIALIST					39,025.93	
2045-001 MECHANIC I					33,839.74	
2045-002 MECHANIC I					34,849.89	
2045-003 MECHANIC I					41,211.22	
2045-005 MECHANIC I					41,211.22	
2045-006 MECHANIC I 2045-007 MECHANIC I					38,025.93 33,839.74	
2045-009 MECHANIC I					34,849.89	
2046-001 MECHANIC 2					36,518.81	
2048-001 WELDER II					41,028.55	
201-62-561-51103 Salary - Non-Bargain.Unit- Road & Br	1,837,595	2,178,818	1,924,016	2,234,900		2,304,668.67
Position Budgets						
1008-001 HRIS ADMINISTRATOR	FOTOD				21,289.83	
1010-001 ASST. HUMAN RESOURCES DIR 1207-001 PC MAINTENANCE TECHNICIAN					26,351.52 22,814.92	
1213-001 INFORMATION TECHNOLOGY M					39,889.61	
1306-001 PURCHASING COORDINATOR					44,448.62	
1507-004 GIS SPECIALIST					42,153.87	
1601-001 COUNTY ADMINISTRATOR					26,346.03	
1705-001 STORMWATER ENGINEER (17)*	1100				35,433.84	
1709-001 ENVIRONMENTAL COMPLIANCE 2001-001 HIGHWAY ADMINISTRATOR	MGR				28,975.69 97,544.54	
2002-002 ASSISTANT HIGHWAY ADMINIST	RATO				88,588.35	
2003-001 OPERATIONS DIRECTOR					72,282.13	
2004-001 DISTRICT SUPERVISOR					63,682.84	
2004-002 DISTRICT SUPERVISOR					58,956.62	
2004-003 DISTRICT SUPERVISOR					51,165.87	
2006-001 CREW LEADER 2006-002 CREW LEADER					42,146.31 43,351.75	
2006-003 CREW LEADER					42,146.31	
2006-004 CREW LEADER					38,736.73	
2006-005 CREW LEADER					42,146.31	
2007-001 NIGHT FOREMAN	_				43,376.78	
2009-001 SPECIAL PROJECTS SUPERVISO 2010-001 INSPECTOR II	DR				55,800.58	
2010-001 INSPECTOR II 2011-001 RIGHT OF WAY INSPECTOR (11)					41,339.48 45,170.90	
2012-001 SUBDIVISION INSPECTION SUPE					53,126.71	
2013-001 ENVIRON. ENGINEER/TRANS. PL	ANN				58,973.17	
2014-001 CONSTRUCTION INSPECTION SU	JPERV				57,356.68	
2015-001 PROJECT/BRIDGE INSPECTOR II					38,290.72	
2016-001 PROJECT INSPECTOR III 2016-002 PROJECT INSPECTOR III					54,600.52 49,159.74	
2016-002 PROJECT INSPECTOR III					49,159.74	
2017-001 RIGHT OF WAY AGENT					40,625.26	
2018-001 BRIDGE MAINTENANCE SUPERV	ISOR				63,682.84	
2019-002 PROJECT INSPECTOR II					46,814.63	
2020-001 PROJECT MANAGER	TOP				56,263.48	
2021-001 ACCOUNTS PAYABLE COORDINA 2022-001 ADMINISTRATIVE CLERK II	ATOR				28,964.71 26,856.59	
2023-001 CLERICAL COORDINATOR/ADMIN	SEC				26,856.59	
2024-001 MATERIALS MANAGER (10)*					39,900.59	
2026-001 PROJECT MANAGER					62,584.86	
2028-001 TRAFFIC CONTROL SUPERVISOR					52,703.04	
2029-001 SHOP WAREHOUSE SUPERVISO	R				55,800.58	
2032-001 SHOP FOREMAN 2035-001 CHIEF ENGINEER					39,439.44 52,084.76	
2036-001 SAFETY OFFICER					43,853.32	
2037-001 ADMINISTRATIVE SERVICES MAN	NAGE				53,647.30	
2038-001 SURVEY TECHNICIAN					43,106.69	
2039-001 SURVEYOR SUPERVISOR					68,797.34	
2040-001 INMATE CREW LEADER					27,879.91	
201-62-561-51111 Salary - Temporary, Road & Bridge	175,749	268,068	200,000	321,858		321,857.51
2597-001 SEASONAL, CDL					11,134.16	
2597-002 SEASONAL, CDL					10,857.85	

	2014	2015	2015	2016		2016
Account Number 2597-003 SEASONAL, CDL 2597-005 SEASONAL, CDL 2597-006 SEASONAL, CDL 2597-007 SEASONAL, CDL 2597-007 SEASONAL, CDL 2597-009 SEASONAL, CDL 2597-010 SEASONAL, CDL 2597-010 SEASONAL, CDL 2597-011 SEASONAL, CDL 2597-012 SEASONAL, CDL 2597-013 SEASONAL, CDL 2597-013 SEASONAL, CDL 2597-014 SEASONAL, CDL 2597-015 SEASONAL, CDL 2597-016 SEASONAL, CDL 2597-017 SEASONAL, CDL 2597-018 SEASONAL, CDL 2597-019 SEASONAL, CDL 2597-019 SEASONAL, CDL 2597-019 SEASONAL, CDL 2598-001 SEASONAL, CDL 2598-001 SEASONAL, CDL 2598-001 SEASONAL, NON CDL 2598-003 SEASONAL, NON CDL 2598-004 SEASONAL, NON CDL 2598-005 SEASONAL, NON CDL 2598-005 SEASONAL, NON CDL 2598-006 SEASONAL, NON CDL 2598-007 SEASONAL, NON CDL 2598-008 SEASONAL, NON CDL 2598-009 SEASONAL, NON CDL 2598-009 SEASONAL, NON CDL 2598-001 SEASONAL,		Budget	Year End Est.		Detail 10,857.85 10,857.85 10,857.85 10,857.85 10,857.85 10,857.85 10,857.85 10,857.85 10,857.85 10,857.85 10,857.85 10,857.85 10,857.85 11,134.16 11,134.16 11,134.16 11,134.16 11,134.16 11,134.16 11,134.16 10,857.85 7,603.56 7,603.56 7,603.56 7,603.56 7,603.56 7,603.56 7,603.56 7,603.56 7,603.56 7,603.56 7,603.56	Appropriated
201-62-561-51115 Overtime - Road & Bridge	19,260	40,000	40,000	40,000		40,000.00
201-62-561-51201 FICA - Road & Bridge	318,856	376,654	341,935	402,956		418,298.25
201-62-561-51211 LAGERS - Road & Bridge	305,648	302,844	266,586	243,399		253,213.93
201-62-561-51221 Group Insurance - Road & Bridge	697,697	851,658	762,743	895,303		895,303.42
201-62-561-51301 Worker's Compensation Road & Bridg	221,343	256,562	261,163	252,511		262,110.89
201-62-561-51401 Unemployment Expense - Road & Bri	13,709	25,000	25,000	25,000		25,000.00
201-62-561-51506 Employee Reimbursables - Road & B	3,816	6,000	6,000	6,000		6,000.00
Total Salary and Benefits	5,897,289	6,896,627	6,288,077	7,109,867		7,282,476.79
Total Salaries	5,897,289	6,896,627	6,288,077	7,109,867		7,282,476.79
201-63-562-51501 Employee Recognition - Road & Bridg	9,336	10,000	10,000	10,000		10,000.00
201-63-562-51502 Physicals & Drug Testing - Road & Br	9,277	10,000	10,000	10,000		10,000.00
201-63-562-51503 Uniforms- Road & Bridge	17,407	30,000	20,000	20,000		20,000.00
201-63-562-51504 Shoe Allowance - Road & Bridge	12,359	14,500	14,500	14,500		14,500.00
201-63-562-51505 Tool Allowance - Road & Bridge	3,828	4,500	4,500	4,800	1 000 00	4,800.00
Increased to reflect Union Agreement increase	in tool allowar	ice for Mecha	INC II'S		4,800.00	
Total Salary and Benefits	52,207	69,000	59,000	59,300		59,300.00
Total Employee Benefits	52,207	69,000	59,000	59,300		59,300.00

Account Number	2014 Actuals	2015 Budget	2015 Year End Est.	2016 Recommended	Detail	2016 Appropriated
201-62-563-52201 Contract Labor - Road & Bridge Line Item Detail	10,840	11,730	2,266	11,730		11,730.00
Salary for one Penmac employee for Sign Sho	p				11,730.00	
201-62-563-52238 Clean Up Abatements - Road & Bridg Line Item Detail	0	2,000	2,000	2,000		2,000.00
Same as last year.					2,000.00	
201-62-563-52239 Compensation Study - Road & Bridge	0	2,000	2,000	0		1,000.00
201-62-563-52241 Contract Weather Service - Road & B Line Item Detail	3,887	3,887	3,887	4,004		4,004.00
Estimated 3% increase					4,004.00	
201-63-563-52255 Inmate Work Release Program	7,352	10,500	10,500	10,500		10,500.00
201-62-563-52257 Legal Counsel - Road & Bridge	66,643	30,000	30,000	30,000		30,000.00
201-62-563-52258 Financial Administrative Service Fee	0	100,000	200,000	100,000		100,000.00
201-62-563-52266 Security Contract - Road & Bridge	60,055	72,800	59,700	74,984	74.004.00	74,984.00
Estimate 3% increase					74,984.00	
201-63-563-52269 Strafford TIF	10,436	10,500	10,500	10,800		10,800.00
201-62-563-52911 Economic Development	6,000	8,000	6,000	6,000		6,000.00
201-62-563-52913 OTO (Ozarks Transportation Org) Du	28,823	30,000	29,156	30,000		30,000.00
Total Contractual	194,037	281,417	356,009	280,018		281,018.00
201-63-563-54406 Signal Maintenance	10,680	1,000	1,000	1,000		1,000.00
201-62-563-54433 Equipment Rental - Road & Bridge	3,210	15,000	15,000	15,000		15,000.00
Total Maintenance	13,890	16,000	16,000	16,000		16,000.00
Total Contractual	207,927	297,417	372,009	296,018		297,018.00
201-62-564-52211 Liability Insurance - Road & Bridge	71,544	100,000	100,000	100,000		100,000.00
201-62-564-52212 Prop.Ins.& Bond Premium - Road & E Line Item Detail	8,043	10,000	15,000	15,000		15,000.00
Increased by \$5,000 due to the re-analysis of N	Nobile Machine	ery & Equipm	ent by budget c	office	15,000.00	
201-62-564-52221 Utilities - Road & Bridge Line Item Detail	76,512	84,000	84,000	80,000		80,000.00
Based on 3yr average					80,000.00	
201-62-564-52225 Telephone - Road & Bridge	31,740	30,420	30,420	32,000		32,000.00
201-62-564-52228 Fiber Ds3 Line Service - Road & Brid	30,292	32,000	32,000	32,000		32,000.00
201-62-564-52267 Recording Fees - Road & Bridge Line Item Detail	3,564	2,500	2,500	3,000		3,000.00
2yr average					3,000.00	_
Total Contractual	221,695	258,920	263,920	262,000		262,000.00

Account Number	2014 Actuals	2015 Budget	2015 Year End Est.	2016 Recommended	Detail	2016 Appropriated
201-62-564-53301 Training/Dues- Road & Bridge Line Item Detail	25,100	30,000	30,000	32,000		32,000.00
Increased by \$2,000 for additional training & i	ncreased indus	stry costs			32,000.00	
201-63-564-53302 Safety Training - Road & Bridge Line Item Detail	7,444	8,000	10,000	10,000		10,000.00
Increased by \$2,000 to promote safety as a p	riority at the HV	VY			10,000.00	
Total Training and Meetings	32,544	38,000	40,000	42,000		42,000.00
201-62-564-54401 Office Equipment Repair - Road & Bri	9	1,000	1,000	1,000		1,000.00
201-62-564-54402 Computer Repair & Maint Road & B	28,536	30,000	30,000	30,000		30,000.00
201-62-564-54407 Building Repair & Maint Road & Brid Line Item Detail	69,887	25,000	31,500	50,000		50,000.00
Increased due to history of repairs being made Shop door openers Repairs to Warehouse tile floor	e on buildings				41,000.00 1,500.00 7,500.00	
201-62-564-54422 Asbestos/Other Hazardous - Road &	5,259	0	0	0		0.00
Total Maintenance	103,691	56,000	62,500	81,000		81,000.00
201-62-564-55501 Office Supplies - Road & Bridge	17,328	16,050	16,050	19,000		19,000.00
2yr average, plus additional \$2000 for 4 Sign \$	Shop chairs & 4	4 Sign Shop o	lesks		19,000.00	
201-62-564-55521 Postage - Road & Bridge	1,013	1,000	1,000	1,000		1,000.00
201-62-564-55542 Advertising - Road & Bridge	4,101	3,000	3,000	4,000		4,000.00
201-62-564-55551 Janitorial Supplies - Road & Bridge Line Item Detail	11,914	12,000	12,000	12,700		12,700.00
Increased by \$700 to purchase commercial va	cuum cleaner	for compound	1		12,700.00	
201-62-564-55593 Engineering Supplies - Road & Bridge	1,981	1,800	1,800	2,600	0.000.00	2,600.00
Increased to replace necessary engineering su					2,600.00	
201-63-564-55595 Safety Supplies - Road & Bridge	10,529	18,000	18,000	18,000		18,000.00
201-62-564-55597 Employee Misc Fund - Operating Cks	331	500	500	500		500.00
201-62-564-55599 Misc.Supplies - Road & Bridge	739	500	500	0		0.00
Total Supplies	47,935	52,850	52,850	57,800		57,800.00
Total Administration	405,865	405,770	419,270	442,800		442,800.00
201-63-571-55612 Grout and Concrete - Bridge Repair	1,663	5,000	5,000	5,000		0.00
201-63-571-55613 Paint, Sealants & Caulk - Bridge Rep:	7,173	15,000	15,000	15,000		0.00
201-63-571-55615 Bridge Mudjacking - Bridge Repair	218,203	75,000	75,000	75,000		75,000.00
201-63-571-55616 Misc Maintenance - Bridge Repair Line Item Detail	765	1,500	1,500	1,500		21,500.00
Grout and Concrete, Paint, Sealants & Caulk,	Misc				21,500.00	
Total Supplies	227,805	96,500	96,500	96,500		96,500.00


Account Number	2014 Actuals	2015 Budget	2015 Year End Est.	2016 Recommended	Detail	2016 Appropriated
Total Bridge Maintenance	227,805	96,500	96,500	96,500		96,500.00
201-63-573-52611 Statutory Paving-Spfd Road & Bridg	1,719,098	1,727,766	1,727,766	1,794,031		1,794,031.00
201-63-573-52612 Statutory Paving-Other Cities - R & B	201,289	205,000	205,000	213,648		213,648.00
Total Contractual	1,920,386	1,932,766	1,932,766	2,007,679		2,007,679.00
201-63-573-55596 Small Tools & Supplies - Road Materi Line Item Detail	28,315	20,000	20,000	25,000		25,000.00
3% increase					25,000.00	
201-63-573-55617 Other Utilities - Road Materials <u>Line Item Detail</u>	4,134	3,600	5,000	4,500		4,500.00
Increase based on 2yr avg					4,500.00	
201-63-573-55618 Guardrail Repairs - Road Materials	156	10,000	10,000	10,000		10,000.00
201-63-573-55619 Vegetation Spray/Supply - Road Mate Line Item Detail	9,952	15,000	15,000	15,000		15,000.00
Same as budgeted last year, includes \$650 to	prelace any c	hainsaws/wee	d eaters as nee	eded	15,000.00	
201-63-573-55621 Concrete/Sidewalks/Curbs - Road Ma Line Item Detail	107,966	120,000	212,920	120,000		120,000.00
With additional sidewalk work done in 2015, w	e anticipate a	reduction in th	e amount need	led	120,000.00	
201-63-573-55623 Stone and Sand - Road Materials	407,862	500,000	500,000	500,000		500,000.00
201-63-573-55624 Salt & Calcium Chloride - Road Mater	448,476	206,000	206,000	206,000		206,000.00
201-63-573-55625 Bulk Paving Oil - Road Materials Line Item Detail	467,041	600,000	600,000	618,000		618,000.00
3% increase					618,000.00	
201-63-573-55626 Bulk Paving Oil Htg Fuel - Road Mate	625	1,500	1,500	1,500		1,500.00
201-63-573-55627 Drainage Pipes - Road Materials	49,437	90,000	90,000	90,000		90,000.00
201-63-573-55628 Road Signs & Supplies - Road Materi Line Item Detail	102,193	130,800	130,800	134,000		134,000.00
3% increase					134,000.00	
201-63-573-55629 Striping & Misc Supplies - Road Mate Line Item Detail	232,658	255,200	355,200	415,200		415,200.00
Anticipate striping needs to increase in 2016, o	due to the num	ber of lane mi	iles paved		415,200.00	_
201-63-573-55631 Contract Paving - Road Materials	5,657,043	5,000,000	5,300,000	5,000,000		5,000,000.00
201-63-573-55632 Paving-Other Jurisdictions-Road Mat∉ Line Item Detail	107,676	150,000	150,000	200,000		200,000.00
Increased for cost of inflation on supplies	fir -				200,000.00	
201-63-573-55633 In-House Paving/Patching-Road Mate	63,065	61,800	61,800	63,654		63,654.00
3% increase					63,654.00	
201-63-573-55635 Paving Supplies - Road Materials	90,000	65,000	65,000	65,000		65,000.00
Total Supplies	7,776,600	7,228,900	7,723,220	7,467,854		7,467,854.00
Total Road Material Supply	9,696,986	9,161,666	9,655,986	9,475,533		9,475,533.00

a.

Account Number	2014 Actuals	2015 Budget	2015 Year End Est.	2016 Recommended	Detail	2016 Appropriated
201-63-574-54611 Tire Shop Sup/Repair - Equip.Operati	2,572	5,000	5,000	5,000		5,000.00
Total Maintenance	2,572	5,000	5,000	5,000		5,000.00
201-63-574-55635 Compressed Natural Gas (CNG)	3,432	4,000	4,000	4,000		4,000.00
201-63-574-55636 Diesel Fuel - Equipment Operation Line Item Detail	426,680	500,000	450,000	450,000		450,000.00
Reduced base on diesel price trend					450,000.00	
201-63-574-55637 Gasoline - Equipment Operation	80,095	150,000	100,000	100,000	100 000 00	100,000.00
Reduced based on unleaded gasoline price tre	end				100,000.00	
201-63-574-55638 Oil,Grease,Antifreeze,Freon - Equip.C	61,642	50,000	50,000	60,000	60.000.00	60,000.00
Increased based on 2yr avg					60,000.00	
201-63-574-55639 Misc Cleaners - Equipment Operation	8,530	15,000	15,000	15,000		15,000.00
201-63-574-55641 New Tires & Tubes - Equipment Oper Line Item Detail	105,739	100,000	100,000	110,000		110,000.00
2yr avg					110,000.00	
201-63-574-55642 Recap Tires - Equipment Operation	70	5,000	5,000	5,000		5,000.00
201-63-574-55643 Welding Steel - Equipment Operation	652	300	300	0		0.00
Total Supplies	686,840	824,300	724,300	744,000		744,000.00
Total Equipment Operation	689,412	829,300	729,300	749,000		749,000.00
201-63-575-53325 Vehicle Parts/Repairs - Equipment Re Line Item Detail	414,090	360,500	360,500	371,315		371,315.00
3% increase					371,315.00	
Total Training and Meetings	414,090	360,500	360,500	371,315		371,315.00
201-63-575-54404 Radio Maintenance - Equipment Repa	34,725	52,000	52,000	53,560		53,560.00
3% increase					53,560.00	
201-63-575-54433 Equipment Rental - Equipment Repai	508	1,000	1,000	1,000		1,000.00
201-63-575-54612 Equipment Parts/Repairs-Equipment Line Item Detail	152,422	154,500	154,500	159,135		159,135.00
3% increase					159,135.00	
201-63-575-54613 Engine Replace/Overhaul-Equipment	20,473	5,000	5,000	10,000		10,000.00
Increased based on 3yr avg					10,000.00	
201-63-575-54614 Truck & Equip Damage - Equipment F	0	5,150	5,150	0		0.00
201-63-575-54616 Fuel System Repair/Maint Equip.Re Line Item Detail	5,320	2,060	2,857	5,000		5,000.00
Increased based on 3yr avg					5,000.00	
Total Maintenance	213,448	219,710	220,507	228,695		228,695.00
201-63-575-55596 Small Tools/Supplies - Equipment Re	1,093	0	0	0		0.00

Account Number	2014 Actuals	2015 Budget	2015 Year End Est.	2016 Recommended	Detail	2016 Appropriated
201-63-575-55644 Welding Supplies - Equipment Repair Line Item Detail	11,797	10,300	15,300	12,500		12,500.00
Increased based on 2yr avg and adding \$300	to move welding	ng steel to this	s account.		12,500.00	
201-63-575-55645 Shop Supplies - Equipment Repair Line Item Detail	22,744	25,750	25,750	26,523		26,523.00
3% increase					26,523.00	_
201-63-575-55646 Warehouse Supplies - Equipment Re	162	1,545	0	0		0.00
201-63-575-55647 Wash Bay Supplies - Equipment Rep Line Item Detail	4,189	3,090	3,090	3,200		3,200.00
3% increase					3,200.00	
Total Supplies	39,985	40,685	44,140	42,223		42,223.00
Total Operation Equipment Repairs/Maintenance	667,523	620,895	625,147	642,233		642,233.00
201-64-576-56791 General Box Culverts - Road & Bridge	245,979	350,000	250,000	350,000		350,000.00
Same as budgeted last year; amount includes	\$350 for a sub	mersible pun	np		350,000.00	
Total Capital and Equipment	245,979	350,000	250,000	350,000		350,000.00
Total Box Culverts	245,979	350,000	250,000	350,000		350,000.00
201-62-581-56611 Office Equipment - Road & Bridge	0	6,237	6,237	0		4,862.07
3 AED - Defibulators					4,862.07	
201-62-581-56612 Computer Equipment - Road & Bridge	39,848	3,000	3,000	2,000		52,000.00
Line Item Detail \$2,000 for one laptop for Chief Engineer positi EDEN Permit Software	on				2,000.00 50,000.00	_
201-63-581-56615 Shop Equipment - Road & Bridge Line Item Detail	0	6,150	8,791	6,800		6,800.00
\$6,800 to purchase new tire balancing machine	Ð				6,800.00	
201-63-581-56616 Trucks Over 1 Ton - Road & Bridge Line Item Detail	657,240	778,000	735,350	589,000		589,000.00
2 Twin Screw Dump Trucks Utility Truck Fuel Truck Boom Truck 2 Salt Spreader Stands					290,000.00 70,000.00 71,000.00 150,000.00 8,000.00	_
201-63-581-56617 Trucks Under 1 Ton - Road & Bridge Line Item Detail	0	102,000	86,332	70,000		70,000.00
\$35,000 for pickup truck for District Supervisor	\$35,000 for pi	ckup truck for	Project Inspect	tor	70,000.00	
201-63-581-56618 Vegetation Control Equip Road & Br	75,062	650	422	0		0.00
201-63-581-56619 Traffic Control Equipment- Road & Br	0	6,200	16,468	0		0.00
201-62-581-56621 Campus Improvements - Road & Brid Line Item Detail	61,269	21,500	21,500	29,000		29,000.00
\$9,000 for awnings; \$20,000 to update restroom	ns in Bldg A				29,000.00	
201-63-581-56689 Other Equipment - Road & Bridge	384,494	438,284	430,178	540,000		540,000.00
\$220,000 for 2 graders; \$210,000 for 2 tractors	; \$110,000 for	1 skidsteer w	/milling head		540,000.00	

Account Number	2014 Actuals	2015 Budget	2015 Year End Est.	2016 Recommended	Detail	2016 Appropriated
201-64-581-56791 New Road Construction - Control	3,439,306	4,564,000	3,529,000	5,800,000		5,800,000.00
Line Item Detail						
Mainly for Republic Road project					5,800,000.00	
201-64-581-56811 General Road Work	17,788	130,000	130,000	130,000		130,000.00
201-64-581-56822 District 2 - Sidewalk Expense	27,780	0	0	3,000		3,000.00
Line Item Detail						
Increased for anticipated expenses					3,000.00	
201-64-581-56823 District 3 - Sidewalk Expense	0	0	0	3,000		3,000.00
Line Item Detail Increased for anticipated expenses					3,000.00	
moreased for antispated expenses					0,000.00	
201-64-581-56824 District 4 - Sidewalk Expense	17,866	0	0	3,000		3,000.00
Line Item Detail						
Increased for anticipated expenses					3,000.00	
Total Capital and Equipment	4,720,653	6,056,021	4,967,278	7,175,800		7,230,662.07
Total Capital & Infrastructure	4,720,653	6,056,021	4,967,278	7,175,800		7,230,662.07
201-64-582-56791 Bridge Replacement - Control Line Item Detail	1,164,409	1,850,000	2,260,000	1,450,000		1,450,000.00
Anticipated Bridge Replacement Costs					1,450,000.00	
Total Capital and Equipment	1,164,409	1,850,000	2,260,000	1,450,000		1,450,000.00
Total Bridges	1,164,409	1,850,000	2,260,000	1,450,000		1,450,000.00
201-69-911-59901 Transfer to Other Funds Line Item Detail	13,071	13,071	13,071	6,050		6,050.00
Reduced to equate to 15% of EMO-PIO salary	У				6,050.00	17
Total Transfers	13,071	13,071	13,071	6,050		6,050.00
Total Road & Bridge	23,989,125	26,646,267	25,735,638	27,853,101		28,081,572.86



## Program Description

The Assessor is responsible for maintaining an accurate inventory of all real estate parcels, both taxable and exempt, plus a cadastral (tax) map as of January 1<sup>st</sup> of each year, as well as inventory of taxable tangible personal property. The Assessor is tasked with establishing the market value of real and personal property in accordance with the Missouri Constitution and Statutes. Assessed values are calculated and assessment rolls are prepared and delivered to the County Clerk. Taxable personal property is revalued annually and real estate is reassessed every odd numbered year, both as of January 1<sup>st</sup>.

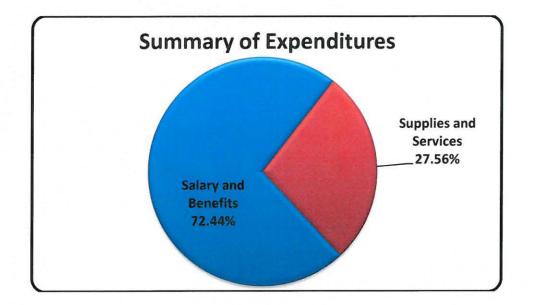
Assessors determine whether a property is exempt or taxable and defend established values when appealed to the County Board of Equilication, the Missouri State Tax Commission and the courts.

## **Budget Highlights**

- Promoted from within a Chief Deputy and froze the Real Estate Appraiser Coordinator position.
- Decrease in contract labor expense.
- Increase of printing and mailing cost of personal property lists and real estate forms.
- Efiling and Public Access License fee was implemented

	2014 Actuals	2015 Estimate	2016 Budget
Salary and Benefits	\$ 1,198,425	\$ 1,291,300	\$ 1,390,597
Supplies and Services:			
Contractual	162,305	151,586	177,800
Training and Meetings	39,294	48,958	63,480
Maintenance	182,543	187,200	194,700
Supplies	88,643	86,500	93,000
Total Supplies and Services:	472,785	474,244	528,980
Capital and Equipment	52,536	129,800	246,960
Other		particular (particular)	1) <del></del>
Grants			
TOTAL	\$ 1,723,746	\$ 1,895,344	\$ 2,166,537

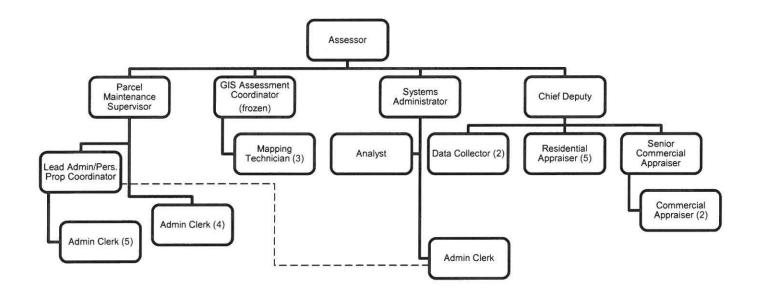
## **Summary of Expenditures**



## Personnel Data

	2014 Budget	2015 Budget	2016 Budget
Assessor	1	1	1
Chief Deputy	0	0	1
System Administrator	1	1	1
Real Estate Appraisal Coordinator	1	1	0
Personal Property Appraiser	0	0	1
Analyst	1	1	1
Parcel Maintenance Supervisor	1	1	1
Senior Commercial Appraiser	1	1	1
Commercial Appraser	2	2	2
GIS Assessment Coordinator	1	1	0
General Residential Appraiser	6	5	5
Data Collector	2	2	2
Mapping Technician	2	2	3
Lead Adminstrative Clerk	1	1	1
Administrative Clerk	10	11	10
Total	30	30	30

## **Organization Chart**




Account # 202-91-44119 202-91-44121	Account Title Occupancy Fee Technology Fee	2014 Actuals 252,044 125,000	2015 Budget 240,000 125,000	2015 Year End Est. 240,000 125,000	2016 Recommended 250,000 125,000	2016 Appropriated 250,000.00 125,000.00	
202-91-44131 Total	Subscription Fees Fees & Charges	35,335 <b>412,379</b>	34,000 <b>399,000</b>	36,000 <b>401,000</b>	35,000 <b>410,000</b>	35,000.00 <b>410,000.00</b>	
202-91-46111 Total	State Of Missouri State Revenue	361,341 <b>361,341</b>	360,036 <b>360,036</b>	369,036 <b>369,036</b>	379,500 <b>379,500</b>	379,500.00 <b>379,500.00</b>	
202-96-47112 Total	Collector Other Jurisdiction Revenue	1,330,466 <b>1,330,466</b>	1,225,000 <b>1,225,000</b>	1,330,465 <b>1,330,465</b>	1,330,460 <b>1,330,460</b>	1,368,338.00 <b>1,368,338.00</b>	
202-91-48103 Total	Sale of Maps Other Revenue	940 <b>940</b>	900 <b>900</b>	600 <b>600</b>	900 <b>900</b>	900.00 900.00	
202-95-49111 202-95-49112	Bank Interest - Asr Interest on Investments - Asr	363 6,205	300 7,500	600 10,000	300 7,500	300.00 7,500.00	
Total Total	Interest, Trasfers & Loan Proceeds Assessment	6,568 2,111,693	7,800	10,600 2,111,701	7,800 2,128,660	7,800.00	
iotai	Assessment	2,111,095	1,352,130	2,111,701	2,120,000	2,100,550.00	

Account Number	2014 Actuals	2015 Budget	2015 Year End Est.	2016 Recommended	Detail	2016 Appropriated
202-12-611-51101 Salary - Assessor	73,866	78,101	78,100	80,312		80,323.00
Position Budgets 4000-001 ASSESSOR					80,323.00	
202-12-611-51102 Salary - Data Information, Assessmer	43,141	25,000	30,000	15,000		15,000.00
Line Item Detail Estimated IS salaries charged to Assessment					15,000.00	
202-12-611-51104 Salary - Appraisers, Assessment Position Budgets	414,439	460,492	441,000	462,644		510,910.56
4001-001 PARCEL MAINTENANCE SUPER 4003-001 COMMERCIAL APPRAISER 4003-002 COMMERCIAL APPRAISER 4004-001 SENIOR COMMERCIAL APPRAIS 4005-001 ANALYST 4007-001 SYSTEMS ADMINISTRATOR 4008-001 CHIEF DEPUTY 4010-001 GENERAL RESIDENTIAL APPRA 4010-003 GENERAL RESIDENTIAL APPRA	SER				45,170.90 37,616.79 36,518.81 46,811.04 42,146.31 38,290.72 56,020.13 35,903.95 35,903.95	
4010-005 GENERAL RESIDENTIAL APPRA 4010-006 GENERAL RESIDENTIAL APPRA 4010-008 GENERAL RESIDENTIAL APPRA 4011-001 PERSONAL PROPERTY APPRA	SER ISER				33,839.74 32,854.12 36,979.97 32,854.12	
202-12-611-51105 Salary - Clerks, Assessment Position Budgets	350,459	430,221	400,000	432,519		418,893.61
4013-001 REAL ESTATE DATA COLLECTOF 4013-002 REAL ESTATE DATA COLLECTO 4103-001 ADMINISTRATIVE CLERK II 4103-002 ADMINISTRATIVE CLERK II 4103-003 ADMINISTRATIVE CLERK II 4103-004 ADMINISTRATIVE CLERK II 4103-005 ADMINISTRATIVE CLERK II 4103-007 ADMINISTRATIVE CLERK II 4105-001 LEAD ADMIN / PERS PROP COO 4109-001 ADMINISTRATIVE CLERK I 4109-002 ADMINISTRATIVE CLERK I 4109-003 ADMINISTRATIVE CLERK I 4109-004 ADMINISTRATIVE CLERK I 4115-001 MAPPING TECHNICIAN 4115-003 MAPPING TECHNICIAN	R		e		26,074.36 26,856.59 27,922.21 28,711.22 27,164.03 26,373.48 24,858.27 23,035.62 32,702.11 23,035.62 23,035.62 23,035.62 26,563.36 22,364.68 24,858.27 27,669.10 27,669.10	
202-12-611-51201 FICA - Assessment	61,277	71,015	67,500	74,624		77,274.73
202-12-611-51202 FICA - Data Info., Assessment Line Item Detail	3,300	0	3,000	1,150		1,150.00
Estimated FICA for IS salaries charged to Asso	essment.				1,150.00	
202-12-611-51211 LAGERS - Assessment	60,486	62,005	57,000	46,845		48,388.27
202-12-611-51212 LAGERS - Data Info., Assessment Line Item Detail	3,322	0	2,900	1,600	17 - 1821 2014 - 1921 1921	1,600.00
Estimated LAGERS expense for salaries charge	jed to Assessr	ment.			1,600.00	
202-12-611-51221 Group Insurance - Assessment	164,121	201,421	186,000	211,562		211,561.56
202-12-611-51222 Group Insurance - Data Info., Assess Line Item Detail Estimated IS group insurance charged to Asse	4,573	0	5,300	3,450	3 450 00	3,450.00
Estimated IS group insurance charged to Asse Total Salary and Benefits	ssment. 1,178,984	1,328,255	1,270,800	1,329,706	3,450.00	1,368,551.73
	1,170,304	1,520,299	1,270,000	1,329,700		1,000,001.70
Total Personnel	1,178,984	1,328,255	1,270,800	1,329,706		1,368,551.73

Account Number	2014 Actuals	2015 Budget	2015 Year End Est.	2016 Recommended	Detail	2016 Appropriated
202-12-612-51301 Worker's Compensation - Assessmer	15,581	18,195	18,200	17,263		18,796.06
202-12-612-51401 Unemployment Expense - Assessmer	3,623	3,000	2,000	3,000		3,000.00
Estimated unemployment expense for the year	r.				3,000.00	
202-13-612-51502 Physicals & Drug Testing - Assessme Line Item Detail	237	300	300	250	250.00	250.00
Estimated cost of employee drug testing.					250.00	
Total Salary and Benefits	19,441	21,495	20,500	20,513		22,046.06
202-14-612-52201 Contract Labor - Assessment Line Item Detail	10,914	20,000	15,000	18,000		18,000.00
Estimated total temporary labor for the year, P Allocation of cost from Human Resources Dep				ent.	13,000.00 5,000.00	
202-14-612-52202 Consultants - GIS/IS - Assessment Line Item Detail	85,274	65,386	65,386	98,000		98,000.00
Pictometry Change finder					63,000.00 35,000.00	
202-13-612-52211 General Liability - Assessment Line Item Detail	1,745	2,000	2,200	2,300		2,300.00
2015 Budget for General Liability insurance. Estimated increase in General Liability insuran	ce based on 2	015 expense			2,000.00 300.00	
202-13-612-52225 Telephone - Assessment	692	3,000	650	2,000		2,000.00
Line Item Detail Estimated telephone expense for the year.					2,000.00	
202-14-612-52234 Board of Equalization - Assessment	950	3,000	3,000	1,500		1,500.00
Line Item Detail Estimated cost of BOE per diems.					1,500.00	
202-12-612-52235 Employee Bonds - Assessment	0	100	100	0		0.00
Line Item Detail Estimated cost for bond for Assessor.		1			300.00	
202-14-612-52239 Compensation Study - Assessment Line Item Detail	0	250	250	1,000		1,000.00
Estimated cost per HR Department.					1,000.00	
202-13-612-52246 Defense of Values - Assessment Line Item Detail	0	5,000	5,000	10,000		10,000.00
Estimated cost of outside experts to defend val	lues in court of	r for STC hea	rings.		10,000.00	
202-13-612-52257 Legal Counsel - Assessment Line Item Detail	62,731	40,000	60,000	45,000		45,000.00
Estimated cost of legal counsel for appeals and	d other legal m	atters.			45,000.00	
Total Contractual	162,305	138,736	151,586	177,800		177,800.00
202-13-612-53301 Training & Meetings - Assessment	18,069	33,325	30,000	31,425		31,425.00
Line Item Detail Estimated total cost for Tyler Technologies ann Estimated cost for five IAAO classes for Reside Estimated cost for one IAAO class for each Co Estimated cost for three IAAO mapping classes Estimated cost for one IAAO class for the Asse Estimated cost for one IAAO class for the Asse Estimated cost for MMA annual conference for Estimated cost for two IAAO Personal Property Estimated cost for seminars for supervisors. 4 Miscellaneous Meetings & Conferences - MAC, IAAO Classes for Supervisors. 3 @ \$1,050	ential Appraise mmercial Appr s. 3 @ \$1,050 essor. two Mapping classes. 2 @ @ \$150	ers and Data ( raiser. 4 @ \$ ) Technicians. 2 \$1,050		\$1,050	9,000.00 7,350.00 4,200.00 1,050.00 600.00 2,100.00 600.00 225.00 3,150.00	

Account Number	2014 Actuals	2015 Budget	2015 Year End Est.	2016 Recommended	Detail	2016 Appropriated
202-13-612-53302 Car Allowance-Appraisers - Assessm	10,382	20,000	7,500	13,000		13,000.00
Line Item Detail	<i>u</i>	UAS	8			
Estimated appraiser mileage reimbuirsement	for the year.				13,000.00	
202-13-612-53303 Vehicle Operations - Assessment	1,266	6,000	33	6,000		6,000.00
Line Item Detail Estimated cost of vehicle maintenance for the	year.				6,000.00	
202-13-612-53306 Dues & Subscriptions - Assessment Line Item Detail	9,578	11,425	11,425	13,055		13,055.00
IAAO DUES for 15 individuals.					2,625.00	
AIDUES					250.00	
GSBOR DUES					510.00	
SWAA DUES - Assessor					50.00	
MSAA DUES - Assessor PP VALUE GUIDE					60.00 1,500.00	
MMA DUES					1,500.00	
NADA USED					90.00	
AIRCRAFT					170.00	
M&S COST DATA					620.00	
OLDER USED CARS GUIDE					80.00	
SBJ SUBSCRIPTION					90.00	
HEARTLAND CONST EQUIP GUIDE					150.00	
NADA RV, MARINE MOTORCYLE & ATV					360.00	
RV OLDER					60.00	
CLASSIC CARS					70.00	
MISC BOOKS AND PUBLICATIONS					400.00	
MISC GUIDES					100.00	
SWIAAO GUIDES COSTAR					240.00	
APPR LIC RENEW					3,500.00 1,500.00	
AI A Mode					550.00	
Total Training and Meetings	39,294	70,750	48,958	63,480		63,480.00
202-13-612-54401 Equipment Maintenance - Assessmer	0	1,300	1,300	1,000		1,000.00
Estimated cost of office equipment maintenant	ce for 2016.				1,000.00	
Total Maintenance	0	1,300	1,300	1,000		1,000.00
202-13-612-55501 Office Supplies - Assessment	7,017	10,000	10,000	9,000		9,000.00
Line Item Detail Estimated cost of all office supplies for 2016.					9,000.00	
202-13-612-55511 Appraisal Supplies - Assessment	734	1,200	1,200	1,200		1,200.00
Line Item Detail						
6 Measuring Tapes @ \$40.00 each					240.00	
6 Magnetic Car Signs (set of two) @ \$30.00 ea	ach				180.00	
10 Pepper Spray Canisters @ \$15.00 each					150.00	
2 Laser Distance Meters @ \$215.00 each					430.00	
Misc Appraiser Supplies					200.00	
202-13-612-55512 Personal Property Lists - Assessment	20,270	16,000	15,000	19,500		19,500.00
Line Item Detail			127 191			
Estimated cost of printing and mailing of perso	nal property lis	ts, exclusive	of postage.		19,500.00	
202-13-612-55513 Real Estate Forms - Assessment Line Item Detail	1,006	9,000	0	3,000		3,000.00
Estimated cost of printing and preparing for ma	ailing of Value (	Change Notic	es, excluding po	ostage.	3,000.00	
202-13-612-55514 Map Copies & Supplies - Assessmen	0	300	300	300		300.00
Line Item Detail	for 2016	_			200.00	
Estimated cost of mapping paper and supplies	101 2016.				300.00	

	ant Number 3-612-55521 Postage - Assessment Line Item Detail	<b>2014</b> Actuals 59,616	<b>2015</b> <i>Budget</i> 80,000		2016 Recommended 60,000	Detail	2016 Appropriated 60,000.00
	Estimated cost for all postage for the year.					60,000.00	
Total	Supplies	88,643	116,500	86,500	93,000		93,000.00
Total	Assessment Operations	309,683	348,781	308,844	355,793		357,326.06
202-18	8-613-54402 Computer Maint. Soft/Hardware-Asse <u>Line Item Detail</u> Tyler iasWorld annual maintenance.	182,543	185,900	185,900	193,700	113,700.00	193,700.00
	<ul> <li>Fyler historion annual maintenance.</li> <li>Fyler historion annual maintenance.</li> <li>Maintenance for Arc GIS Publisher.</li> <li>Maintenance for Arc View.</li> <li>Arc GIS Server maintenance.</li> <li>IS miscellaneous computer parts.</li> <li>Oracle DB Sw.</li> <li>IS Miscellaneous Supplies.</li> <li>Tyler miscellaneous projects.</li> <li>HP Sw Maintenance</li> <li>Beacon maintenance.</li> <li>HP Storage Works</li> <li>Tyler Field Manager maintenance.</li> </ul>					11,100.00 500.00 2,500.00 8,000.00 200.00 13,400.00 2,000.00 12,500.00 900.00 24,000.00 4,300.00	
Total	Maintenance	182,543	185,900	185,900	193,700		193,700.00
202-18	-613-56611 Office Equipment - Assessment <u>Line Item Detail</u> Estimated cost of Office Equipment, new and	7,731	10,000	10,000	10,000	10,000.00	10,000.00
202-18	-613-56612 Computer Equipment - Assessment	44,805	119,800	119,800	236,960	10,000.00	236,960.00
	personal Property, efiling & Public AccessLice Computer upgrades Printers (ASR, Deputy ASR, GIS(mapping)	nse fee \$159,1	90 (Jun/Jul)lr	nplementation \$	\$140,535 (70,26	229,460.00 5,000.00 2,500.00	
Total	Capital and Equipment	52,536	129,800	129,800	246,960		246,960.00
Total	Assessment Eqipment & Maintenance	235,079	315,700	315,700	440,660		440,660.00
Total	Assessment	1,723,746	1,992,736	1,895,344	2,126,159		2,166,537.79



# Real Property Improvement Fund -203





## **Real Property**

## **Program Description**

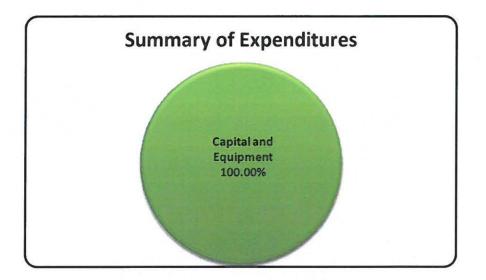
NO DESCRIPTION

## **Budget Highlights**

- Judicial Building Two new courtooms and sprinkle system
- Cox Tower Infill Cost to renovate 7<sup>th</sup> & 8<sup>th</sup> floors of Cox Tower


## **Summary of Expenditures**

Actuals Estimate Budg	<u> </u>
Salary and Benefits \$ - \$ - \$	-
Supplies and Services:	
Contractual	-
Training and Meetings	-
Maintenance	-
Supplies	-
Total Supplies and Services:	-
Capital and Equipment 2,025,506 - 2,653	460
Other	-
Grants	-
Transfers 506,341 -	-
TOTAL \$ 2,531,847 \$ - \$ 2,653	460



		2014	2015	2015	2016	2016	
Account #	Account Title	Actuals	Budget	Year End Est.	Recommended	Appropriated	
203-93-49711	Build America Bonds	0		0	0	0.00	
203-95-49111	Bank Interest - RPI	6		0	0	0.00	
203-96-49100	Transfers	2,266,856	681,000	0	1,072,460	1,072,460.00	
Total	Interest, Trasfers & Loan Proceeds	2,266,862	681,000	0	1,072,460	1,072,460.00	
Total	Real Property Improvement	2,266,862	681,000	0	1,072,460	1,072,460.00	

Account Number	2014 Actuals	2015 Budget	2015 Year End Est	2016 Recommended	Detail	2016 Appropriated
203-18-551-56621 Judicial Building Line Item Detail	0	1,196,000	0	2,093,460	Detan	2,093,460.00
Cost for two new courtrooms and sprinkle from Fixtures, Furniture and Equipment, Renovate offices - carpeting and painting. Replace carpeting	n courts 1,080,	000 plus new	estimate 718,4	160	1,798,460.00 160,000.00 75,000.00 60,000.00	
203-18-551-56625 Morgue	1,405,725	0	0	0		0.00
203-18-551-56626 Justice Center Improvements	602,628	0	0	0		0.00
203-18-551-56648 General Campus Improvements	17,153	0	0	0		0.00
203-18-551-56673 Cox Tower Infill Line Item Detail		0	0	560,000		560,000.00
Cost to renovate 7th and 8th floors of Cox Tov	ver at \$35 per s	quare foot (1	6K sq feet)		560,000.00	
Total Capital and Equipment	2,025,506	1,196,000	0	2,653,460		2,653,460.00
Total Capital Outlay	2,025,506	1,196,000	0	2,653,460		2,653,460.00
203-85-911-59901 Transfer to Bond Fund	506,341	0	0	0		0.00
Total Transfers	506,341	0	0	0		0.00
Total Transfers	506,341	0	0	0		0.00
Total Real Property Improvement	2,531,847	1,196,000	0	2,653,460		2,653,460.00



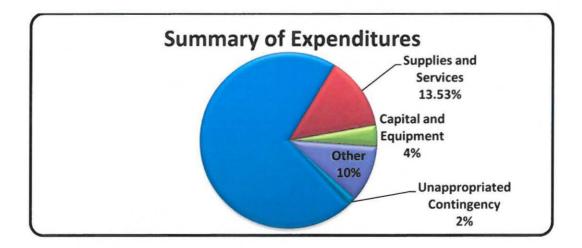
## Program Description

The Springfield-Greene County 9-1-1 Emergency Communications Department serves as the access point for 9-1-1 callers needing public safety services. Departmental personnel have the direct responsibility for quick relay and dispatch for fire, police, and emergency medical services. We receive calls from our citizens of Greene County that are processed through the 9-1-1 Operations Room at the communications facility. We are proud to serve and dispatch thirteen (13) fire agencies and nine (9) law enforcement agencies throughout our County. In addition, medical calls are transferred to one of the local hospital based Emergency Medical Services (EMS) providers for pre-arrival instructions and ambulance dispatch.

## **Budget Highlights**

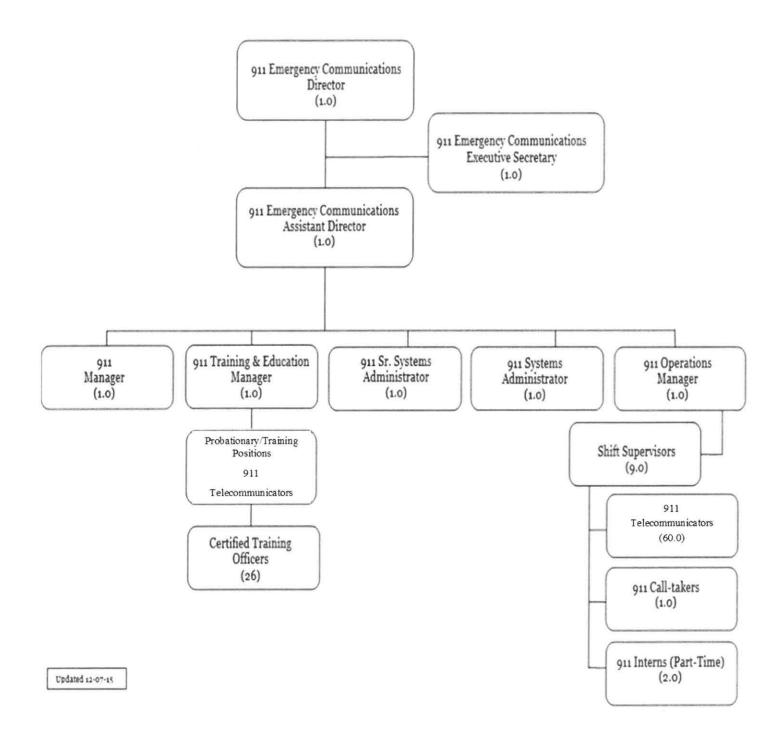
- Six additional full-time telecommunicator positions were funded and added in CY16 budget
- One additional full-time manager position was funded and added in the CY16 budget
- The emergency backup location for 9-1-1 Emergency Communications Department has been moved and is now fully functional
- Coordinating plans to upgrade the current existing 9-1-1 phone system

	2014 Actuals	2015 Estimate	2016 Budget
Salary and Benefits	\$ 3,878,923	\$ 3,974,109	\$ 4,624,094
Supplies and Services:			
Contractual	138,832	228,208	242,507
Training and Meetings	33,133	26,168	30,500
Maintenance	400,098	535,486	588,435
Supplies	20,847	20,250	24,500
Total Supplies and Services:	592,910	810,112	885,942
Capital and Equipment	850,839	9,300	259,500
Other	680,926	680,050	676,920
Unappropriated Contingency	-	-	103,544
TOTAL	\$ 6,003,598	\$ 5,473,571	\$ 6,550,000



## **Summary of Expenditures**

## **Organizational Chart**





<b>Account #</b> 204-94-41111	Account Title Sales Tax - 911	2014 Actuals 5,888,864	2015 Budget 5,940,000	2015 Year End Est. 6,123,756	2016 Recommended 6,303,900	2016 Appropriated 6,303,900.00
Total	Taxes	5,888,864	5,940,000	6,123,756	6,303,900	6,303,900.00
204-96-48199	Other Misc	3,489	3,300	4,827	2,500	2,500.00
Total	Other Revenue	3,489	3,300	4,827	2,500	2,500.00
204-95-49111 204-95-49112	Bank Interest - 911 Investment Interest	395 11,313	300 7,000	471 11,641	3,000 12,000	3,000.00 12,000.00
Total	Interest, Trasfers & Loan Proceeds	11,708	7,300	12,112	15,000	15,000.00
Total	E-911	5,904,061	5,950,600	6,140,694	6,321,400	6,321,400.00

Account Number	2014 Actuals	2015 Budget	2015 Year End Est.	2016 Recommended	Detail	2016 Appropriated
204-35-621-51102 Salary - Springfield 911 Line Item Detail	2,593,254	2,791,987	2,661,972	3,098,837		3,098,837.00
2016 Salaries 7 FTE's: 6 telecommunicators & 1 manager					2,873,034.00 225,803.00	
204-35-621-51115 Salary - Springfield Overtime 911 Line Item Detail	200,576	195,229	201,282	244,446		244,446.00
2016 Budget 6 telecommunicators & 1 manager added and	8% estimate	increase			229,843.00 14,603.00	
204-35-621-51201 FICA - Springfield/Greene County Line Item Detail	212,311	213,358	208,807	255,761		255,761.00
2016 6 telecommunicators and 1 manager added (i	ncludes increa	se in OT amo	ount)		218,573.00 37,188.00	
204-35-621-51211 LAGERS - Springfield/Greene County Line Item Detail	455,979	490,862	447,793	534,925		534,925.00
2016 Budget 6 telecommunicators & 1 manager (includes ir	ncrease in OT a	amount)			457,147.00 77,778.00	
204-35-621-51221 Group Insurance - Springfield/GC Line Item Detail	338,210	407,376	371,174	448,140		448,140.00
2016 Budget 6 telecommunicators & 1 manager					407,400.00 40,740.00	
04-35-621-51301 Worker's Compensation - Springfield Line Item Detail	71,096	100,071	74,731	33,485		33,485.00
Decrease in estimate of workers comp. Rate v	vas figured too	high in the pa	ast.		33,485.00	
otal Salary and Benefits	3,871,426	4,198,883	3,965,759	4,615,594		4,615,594.00
otal 911 Personnel	3,871,426	4,198,883	3,965,759	4,615,594		4,615,594.00
04-35-622-51503 Uniform Allowance - 911 Line Item Detail	7,497	8,350	8,350	8,500		8,500.00
2015 Budget Amount Vendor increased prices					8,350.00 150.00	
otal Salary and Benefits	7,497	8,350	8,350	8,500		8,500.00
04-35-622-52211 General Liability - 911 Line Item Detail	39,912	49,000	41,409	5,325		42,825.00
City - General Liability & vehicle Insurance County - Building/contents & public officials lia	bility		19 - WH PEA - WU HANNE	1000 - 1000 - 1000 - 1000 - 1000 - 1000 - 1000 - 1000 - 1000 - 1000 - 1000 - 1000 - 1000 - 1000 - 1000 - 1000 -	37,500.00 5,325.00	
04-35-622-52221 Utilities - 911 Line Item Detail	55,887	55,000	60,000	63,000		63,000.00
2015 Budget Amount Increase in cost					60,000.00 3,000.00	
04-35-622-52225 Telephone - 911 Line Item Detail	1,557	1,500	2,537	2,670		2,670.00
2015 Budget Amount phones & (\$670) maintenance					1,500.00 1,170.00	_
04-35-622-52257 Legal Counsel - 911 Line Item Detail	150	5,000	3,500	5,000		5,000.00
2015 Budget; agreements review					5,000.00	-1
04-35-622-52263 Professional Services - 911 Line Item Detail	1,577	3,000	1,500	9,750		9,750.00
2015 Budget Amount Background checks, CALEA , language line ad	ded \$1,200		- <u></u>		3,000.00 6,750.00	_

Account Number	2014 Actuals	2015 Budget	2015 Year End Est.	2016 Recommended	Detail	2016 Appropriated
204-35-622-52272 Spfd Allocated Overhead - 911 Line Item Detail	39,750	119,262	119,262	119,262		119,262.00
2015 Budget Amount					119,262.00	
Total Contractual	138,832	232,762	228,208	205,007		242,507.00
204-35-622-53301 Training & Meetings - 911 Line Item Detail	32,070	25,000	25,000	29,000		29,000.00
2015 Budget Amount CALEA training					25,000.00 4,000.00	
204-35-622-53306 Dues & Subscriptions - 911 Line Item Detail	1,063	1,500	1,168	1,500		1,500.00
2015 Budget Amount					1,500.00	
Total Training and Meetings	33,133	26,500	26,168	30,500		30,500.00
204-35-622-54401 Misc Equipment Maintenance - 911 Line Item Detail	6,971	60,600	29,208	66,000		66,000.00
2015 Budget Amount Contracts: Viper phones, Stancil recorder, sch	heduling softwa	re, CritiCall.			60,600.00 5,400.00	
204-35-622-54402 Network Line - 911 	198,719	206,750	214,992	215,200		215,200.00
2015 Budget Amount Phone increase for 911 backup location at the	e police/fire buil	ding			206,750.00 8,450.00	
204-35-622-54403 Equipment Lease - 911 Line Item Detail	12,310	16,280	16,080	25,000		25,000.00
2015 Budget Amount IS computer leases + copier					16,280.00 8,720.00	
204-35-622-54404 CAD System Maintenance - 911 Line Item Detail	105,664	104,400	254,329	256,735		256,735.00
2015 Budget Amount PI CAD/mobile maint-user agency agreement	. Motorola rece	ives \$303,390	).		104,400.00 152,335.00	
204-35-622-54405 CAD Dedicated Phone Line (MULES)	0	1,000	840	1,000		1,000.00
204-35-622-54406 Building Maintenance - 911 Line Item Detail	16,314	20,000	20,037	24,500		24,500.00
2015 Budget Amount Supplies higer - ex: Janitorial Not enough bud	geted for 2015				20,000.00 4,500.00	
204-35-622-54407 Mobile Data Software Maintenance - 9	60,120	0	0	0		0.00
Total Maintenance	400,098	409,030	535,486	588,435		588,435.00
204-35-622-55501 Office Supplies - 911 <u>Line Item Detail</u>	20,589	20,000	20,000	24,000		24,000.00
Same as 2015 Budget PIO - Public Education Materials					20,000.00 4,000.00	
204-35-622-55521 Postage - 911	258	500	250	500		500.00
Total Supplies	20,847	20,500	20,250	24,500		24,500.00
204-35-622-57705 Language Line Interpreter - 911 Line Item Detail	786	1,200	750	0		0.00
Merged into Prof Services					0.01	

Accou	int Number	2014 Actuals	2015 Budget	2015 Year End Est.	2016 Recommended	Detail	2016 Appropriated
204-35	5-622-57799 Other Expense - 911 	100	0	100	0		0.00
	Merged into Office Supplies					0.01	
Total	Other	886	1,200	850	0		0.00
Total	911 Operations	601,294	698,342	819,312	856,942		894,442.00
204-35	-623-56611 Office Equipment - 911 Line Item Detail	0	500	300	500		500.00
	2015 Budget Amount					500.00	_
204-35	-623-56612 Computer Equipment - 911 Line Item Detail	0	9,000	9,000	9,000		9,000.00
	Same as budget; \$7,000 for 2 portables + co	ntrol station (yea	ar 1 of 4)			9,000.00	
204-35	-623-56613 Equipment - 911 Line Item Detail	850,839	0	0	250,000		250,000.00
	Phone upgrade \$250,000 from fund balance	in 2016				250,000.00	
Total	Capital and Equipment	850,839	9,500	9,300	259,500		259,500.00
204-35	-623-57794 Building Reserve - 911 Line Item Detail	680,040	679,200	679,200	676,920		676,920.00
	Budget Officer confirmed					676,920.00	
Total	Other	680,040	679,200	679,200	676,920		676,920.00
Total	911 Equipment	1,530,879	688,700	688,500	936,420		936,420.00
204-35	-921-59999 Unappropriated Contingency - 911 Line Item Detail	0	228,075	0	103,544		103,544.00
	2016 staff study expenses					103,544.00	
Total	Transfers	0	228,075	0	103,544		103,544.00
Total	Unapprop. Contingency	0	228,075	0	103,544		103,544.00
Total	E-911	6,003,598	5,814,000	5,473,571	6,512,500		6,550,000.00





## Program Description

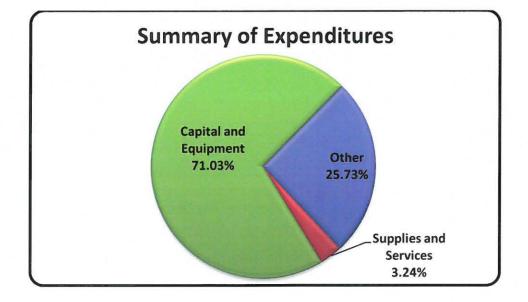
Greene County, Missouri provides assistance to the citizens of Greene County by extending sanitary sewer services to unincorporated areas of the County. The process to extend sanitary services begins with the formation of a sewer district. Once the district is formed, several steps remain before it is possible for a property owner in the sewer district to connect to the sanitary sewer system.

A sewer district is a corporate body and a political subdivision of the State. The County Commission

serves as the governing body. The area in a sewer district includes the lots, tracts or parcels of ground contained in a natural drainage area which may be conveniently served by a sewer. Once the sewer district is formed, the County provides for the construction of the sewer main(s) and finances the cost of the sewer district by issuing a tax lien on each property within the district in the form of a special tax bill.

## **Summary of Expenditures**

-	\$	-	\$ 1000 1100
10,655		8,764	12,000
-		-	-
-		-	-
-			=
10,655		8,764	12,000
851,640		48,854	262,868
67,658		73,353	95,231
-		-	-
(=)			
3. <del>11</del> .1		-	-
929,953	\$ 1	30,971	\$ 370,099
	851,640 67,658 - - -	- - 10,655 851,640 67,658 - -	 10,655 8,764 851,640 48,854 67,658 73,353




		2014	2015	2015	2016	2016
Account #	Account Title	Actuals	Budget	Year End Est.	Recommended	Appropriated
205-94-41411	Plainview East Receipts	26,308	12,579	0	0	0.00
205-94-41412	Oak Knolls West Receipts	50,869	12,982	4,392	14,031	14,031.03
205-94-41413	Suburban Heights Receipts	15,613	7,368	0	7,823	7,823.40
205-94-41414	Southwest Village Receipts	52,662	20,723	32,450	18,420	18,420.24
205-94-41415	Glendale Terrace East Receipts	0	0	87,726	16,425	16,425.08
205-94-41416	Newport Ridgecrest Receipts	93,354	23,859	19,315	14,770	14,769.56
205-94-41417	Springday Hills Receipts	0	0	153,280	59,442	59,441.88
Total	Taxes	238,807	77,511	297,163	130,911	130,911.19
205-96-48199	Other Misc	343,306		0	0	0.00
Total	Other Revenue	343,306		0	0	0.00
205-93-49711	Sewer Loan Proceeds	196,044	1,251,886	510,887	0	0.00
Total	Interest, Trasfers & Loan Proceeds	196,044	1,251,886	510,887	0	0.00
Total	Sewer District	778,157	1,329,397	808,050	130,911	130,911.19

Account Number	2014 Actuals	2015 Budget	2015 Year End Est.	2016 Recommended	Detail	2016 Appropriated
205-98-631-52257 Legal Counsel - Sewer	10,655	10,000	8,764	12,000		12,000.00
Total Contractual	10,655	10,000	8,764	12,000		12,000.00
205-98-631-56641 Construction - Sewer	847,028	210,500	48,389	209,883		209,883.00
205-98-631-56642 Design Expense - Sewer	4,612	5,000	465	52,985		52,985.00
Total Capital and Equipment	851,640	215,500	48,854	262,868		262,868.00
205-82-631-57791 Suburban Heights Sewer Payment	2,610	0	0	0		0.00
205-82-631-57792 Southwest Village Sewer Payment	65,048	20,723	32,450	18,420		18,420.24
205-98-631-57793 Collection Cost - Sewer	0	2,500	0	2,500		2,500.00
205-82-631-57794 Newport Ridgecrest Sewer Payment	0	23,859	23,859	14,770		14,769.56
205-82-631-57796 Springday Hills Sewer Payment	0	0	17,044	59,442		59,441.88
205-98-631-57799 Miscellaneous - Sewer	0	0	0	100		100.00
Total Other	67,658	47,082	73,353	95,232		95,231.68
Total Sewer - Operations	929,953	272,582	130,972	370,100		370,099.68
Total Sewer District	929,953	272,582	130,972	370,100		370,099.68

# Law Enforcement Sales Tax I

# Fund - 206





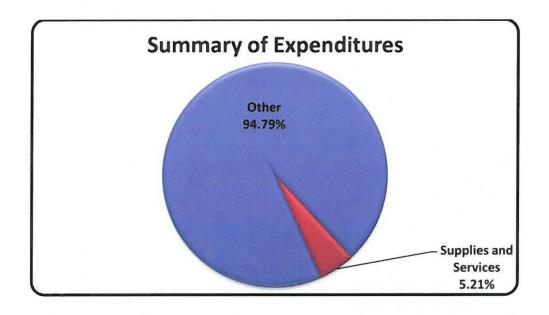
Account # 206-94-41111	Account Title LEST Sales Tax	<b>2014</b> Actuals 12,379,914	2015 Budget 12,500,000	2015 Year End Est. 12,773,552	2016 Recommended 13,155,600	2016 Appropriated 13,155,600.00
Total	Taxes	12,379,914	12,500,000	12,773,552	13,155,600	13,155,600.00
206-92-46221	Grant Receipts - LEST I	33,977	94,265	29,530	65,272	65,272.00
Total	State Revenue	33,977	94,265	29,530	65,272	65,272.00
206-96-48199	Other Misc	4,531	0	9,649	0	0.00
Total	Other Revenue	4,531	0	9,649	0	0.00
206-95-49112 206-96-49100	Interest on Investments Transfers from General Revenue	9 4,454,651	0 1,245,685	0 1,200,685	0 701,532	0.00 700,074.10
Total	Interest, Trasfers & Loan Proceeds	4,454,660	1,245,685	1,200,685	701,532	700,074.10
Total	LESTI	16,873,082	13,839,950	14,013,416	13,922,404	13,920,946.10

# **LEST I Municipality Distributions and Other**

## **Program Description**

NO DESCRIPTION.

	2014 Actuals	2015 Estimate	2016 Budget
Salary and Benefits	\$ -	\$ 1,581	\$-
Supplies and Services:			
Contractual	12,883	13,654	14,469
Training and Meetings	=		-
Maintenance	298,184	431,905	440,000
Supplies	-	м —	×
Total Supplies and Services:	311,067	445,559	454,469
Capital and Equipment	1772 1772	<del>.</del>	<u></u>
Other	8,245,099	9,274,822	8,275,685
Grants	-		-
TOTAL	\$ 8,556,166	\$ 9,721,962	\$ 8,730,154

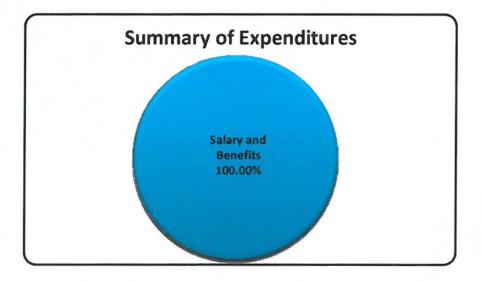


Account Number	2014 Actuals	2015 Budget	2015 Year End Est.	2016 Recommended	Detail	2016 Appropriated
206-33-532-57781 Ash Grove - LEST	21,334	21,702	23,094	25,827		25,826.56
206-33-532-57782 Battlefield - LEST	16,644	16,644	16,644	16,644		16,644.00
206-33-532-57783 Fair Grove - LEST	21,392	23,148	27,258	30,484		30,483.56
206-33-532-57784 Republic - LEST	306,392	327,957	355,900	398,017		398,017.49
206-33-532-57786 Springfield - LEST	7,055,629	7,245,000	7,447,104	7,625,011		7,625,011.21
206-33-532-57787 Strafford - LEST	59,276	67,343	73,713	82,437		82,436.79
206-33-532-57788 Walnut Grove - LEST	12,504	12,505	12,504	12,504		12,504.00
206-33-532-57789 Willard - LEST	42,103	46,467	75,792	84,761		84,761.41
Total Other	7,535,274	7,760,766	8,032,009	8,275,685		8,275,685.02
Total Municipal Distributions	7,535,274	7,760,766	8,032,009	8,275,685		8,275,685.02
206-33-535-51401 Unemployment Expense - LEST	0	0	1,581	0		0.00
Total Salary and Benefits	0	0	1,581	0		0.00
206-33-535-52211 Liability Insurance - LEST	12,883	13,300	13,654	14,469		14,469.38
Total Contractual	12,883	13,300	13,654	14,469		14,469.38
206-33-535-54404 Communication System Maint - LEST	298,184	440,100	431,905	440,000		440,000.00
Total Maintenance	298,184	440,100	431,905	440,000		440,000.00
206-83-535-57791 Principal Comm.System - LEST	670,000	843,500	1,225,000	0		0.00
206-33-535-57792 Interest Comm.System - LEST	37,325	15,313	15,313	0		0.00
206-33-535-57793 Trustee Expense - LEST	2,500	2,500	2,500	0		0.00
Total Other	709,825	861,313	1,242,813	0		0.00
Total Other	1,020,892	1,314,713	1,689,952	454,469		454,469.38
Total LEST I	12,786,567	13,839,950	14,521,376	13,922,404		13,920,946.10

The demand for juvenile services has increased significantly over past years. Greene County is struggling to keep pace with the needs of county residents. In 1998, one deputy juvenile officer and one domestic relations officer were added to the staff. In 1999, staff additions included one probation officer and

another domestic relations officer. In 2000, another deputy juvenile officer was added along with a probation unit supervisor. For 2001, another probation officer and a staff attorney position were added. In 2002, the staff commitment in juvenile service for LEST I was completed.

	2014 Actuals	2015 Estimate	2016 Budget	
Salary and Benefits	\$ 393,327	\$ 423,166	\$ 449,855	
Supplies and Services:				
Contractual		-	-	
Training and Meetings		-	-	
Maintenance		-	-	
Supplies	-	-	-	
Total Supplies and Services:	-	-	-	
Capital and Equipment			-	
Other		-	-	
Grants	-	-	-	
TOTAL	\$ 393,327	\$ 423,166	\$ 449,855	



#### Personnel Data

	2014 Budget	2015 Budget	2016 Budget
Staff Attorney II	1	1	1
Supervisor, Probation Unit	1	1	1
Domestic Relations Officer	2	2	2
Deputy Juvenile Officer	2	2	2
Probation Officer	2	2	2
Total	11	9	9

## **Organization Chart**

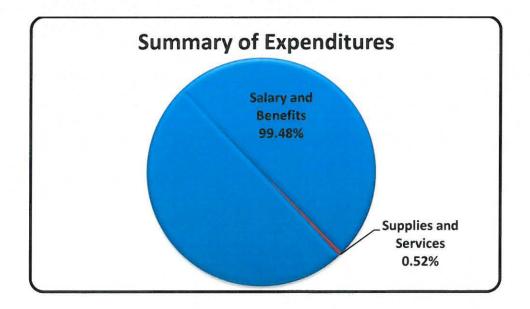
#### (See General Fund Juvenile Courts)

Account Number	2014 Actuals	2015 Budget	2015 Year End Est.	2016 Recommended	Detail	2016 Appropriated
206-22-164-51102 Salary - Juvenile, LEST Position Budgets	301,190	324,348	329,713	341,184		349,248.59
5005-002 SUPERVISOR, JUVENILE PROBA 5006-001 STAFF ATTORNEY II				- A B - 4 - 4 - 4 - 4 - 4 - 4	51,864.01 65,622.96	
5012-002 JUVENILE PROBATION OFFICER 5012-003 JUVENILE PROBATION OFFICER 5024-008 DJO - ABUSE/NEGLECT					36,518.81 36,518.81 38,736.73	
5024-009 DJO - ABUSE/NEGLECT 5028-002 DOMESTIC RELATIONS OFFICER 5028-003 DOMESTIC RELATIONS OFFICER					38,736.73 40,625.26 40,625.26	
206-22-164-51201 FICA - Juvenile, LEST	21,419	23,838	23,021	26,101		26,717.52
206-22-164-51211 LAGERS - Juvenile, LEST	22,551	21,113	19,570	16,328		16,738.88
206-22-164-51221 Group Insurance - Juvenile, LEST	48,166	54,336	50,861	57,151		57,150.69
Total Salary and Benefits	393,327	423,635	423,166	440,763		449,855.68
Total Juvenile	393,327	423,635	423,166	440,763		449,855.68

The Prosecuting Attorney (PA) added two assistant prosecuting attorneys (APA) and one secretary in 1998. In 1999, one additional APA was added. The passage of the 1997 Law Enforcement Sales Tax resulted in at

least 70 additional law enforcement officers in Greene County. This significantly increased the workload in the Prosecuting Attorney's Office. The additional staff assists in timely dispositions of cases.

	2014 Actuals	2015 Estimate	2016 Budget	
Salary and Benefits	\$ 324,282	\$ 371,999	\$ 388,716	
Supplies and Services:				
Contractual	-	-	-	
Training and Meetings		-	2,050	
Maintenance	-			
Supplies	-	_	-	
Total Supplies and Services:	i <del>n,</del>		2,050	
Capital and Equipment	-	-	-	
Other			-	
Grants		-		
TOTAL	\$ 324,282	\$ 371,999	\$ 390,766	



## Personnel Data

	2014	2015	2016
	Budget	Budget	Budget
Assistant Prosecuting Attorney	5	5	5
Secretary	2	2	2
Total	7	7	7

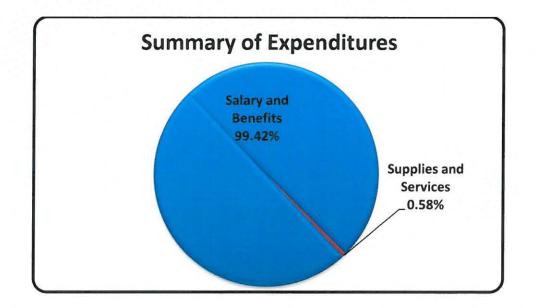
#### **Organization Chart**

(See General Fund Prosecuting Attorney)

Account Number	2014 Actuals	2015 Budget	2015 Year End Est.	2016 Recommended	Detail	2016 Appropriated
206-23-184-51102 Salary - Prosecuting Atty, LEST <b>Position Budgets</b>	255,016	271,182	287,411	307,051		313,100.10
7010-002 SECRETARY I					28,021.00	
7023-005 APA (LEVEL II) 7023-010 APA (LEVEL II)					52,084.76 51,165.87	
7023-010 APA (LEVEL II) 7023-011 APA (LEVEL II)					53,647.30	
7023-013 APA (LEVEL II)					53,647.30	
7024-001 APA					49,675.60	
7034-011 SECRETARY II					24,858.27	
206-23-184-51109 Vacancy Adjustment - Prosecutor LEST Line Item Detail						-12,344.75
Vacancy Rate of 3.5%					-12,344.75	<u> </u>
206-23-184-51201 FICA - Prosecuting Atty, LEST	19,384	22,940	22,378	23,489		23,952.16
206-23-184-51211 LAGERS - Prosecuting Atty, LEST	14,378	19,284	16,670	14,091		14,399.98
206-23-184-51221 Group Insurance - Prosecuting Atty, L	35,016	55,247	45,083	49,072		49,071.66
206-23-184-51301 Worker's Compensation - PA, LEST	489	463	458	527		537.62
Total Salary and Benefits	324,282	369,116	371,999	394,230		388,716.77
206-23-184-53306 Prof Organiztion Dues-PA LEST I Line Item Detail	0	0	0	2,050		2,050.00
Mandatory Missouri Bar Dues. 5 APAs times \$	6410.				2,050.00	
Total Training and Meetings	0	0	0	2,050		2,050.00
Total Prosecuting Attorney	324,282	369,116	371,999	396,280		390,766.77

The Sheriff office added three traffic safety officers and fully equipped patrol vehicles in 1998. The additional officers provide traffic enforcement in highly traveled areas of the county. The officers devote their efforts to speed enforcement, safety belt use, and DWI enforcement. In 1999, the Sheriff added one detective, one drug enforcement officer and a training clerk. These additional staff provide resources in areas that have experienced rapid growth in the last few years.

	2014 Actuals	2015 Estimate	2016 Budget
Salary and Benefits	\$ 581,335	\$ 604,214	\$ 644,544
Supplies and Services:			
Contractual	4,675	4,299	3,768
Training and Meetings		·	
Maintenance	-	-	-
Supplies	-	-	
Total Supplies and Services:	4,675	4,299	3,768
Capital and Equipment	-		-
Other	-	-	-
Grants	-		-
TOTAL	\$ 586,010	\$ 608,513	\$ 648,312



## Personnel Data

	2014 Budget	2015 Budget	2016 Budget
Sergeant	3	3	3
Corporal	1	1	1
Executive Assistant to Sheriff	1	1	1
Deputy	6	6	6
Clerk	1	1	1
Total	12	12	12

## **Organization Chart**

(See General Fund Sheriff)

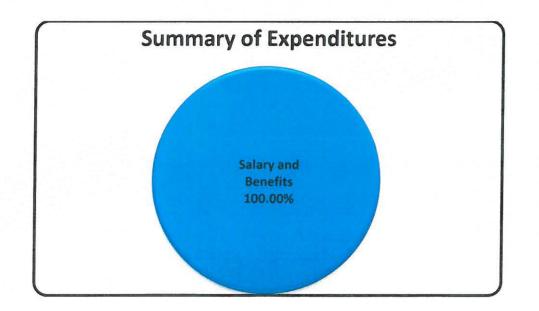
Account Number	2014 Actuals	2015 Budget	2015 Year End Est.	2016 Recommended	Detail	2016 Appropriated
206-31-204-51102 Salary - Sheriff, LEST Position Budgets	386,033	416,560	415,370	427,146		439,960.59
6512-001       SERGEANT         6512-014       SERGEANT         6512-020       SERGEANT         6525-007       CORPORAL         6527-001       DEPUTY         6527-002       DEPUTY         6527-004       DEPUTY         6527-005       DEPUTY         6527-006       DEPUTY         6527-003       DEPUTY         6527-004       DEPUTY         6527-005       DEPUTY         6527-006       DEPUTY         6527-001       EXECUTIVE ASST TO SHERIFF         6557-016       CLERK I					45,170.90 43,853.32 42,579.66 37,616.79 33,839.74 34,849.89 34,849.89 33,839.74 33,839.74 33,839.74 35,903.95 39,900.59 23,716.37	
206-31-204-51115 Salary - Sheriff Grant OT, LEST	20,507	19,440	8,633	19,440		19,440.00
206-31-204-51117 Salary - Sheriff Holiday Pay, LEST	10,581	10,300	11,965	11,315		11,315.00
206-31-204-51119 Salary - DSSSF	10,582	11,362	10,515	8,372		8,372.00
206-31-204-51201 FICA - Sheriff, LEST	32,025	33,509	34,156	33,591		37,837.81
206-31-204-51211 LAGERS - Sheriff, LEST	36,211	33,212	31,946	27,161		30,153.61
206-31-204-51221 Group Insurance - Sheriff, LEST	75,342	84,096	79,545	85,748		85,748.47
206-31-204-51301 Worker's Compensation - Sheriff, LES	10,054	11,594	12,084	10,369		11,716.56
Total Salary and Benefits	581,335	620,073	604,214	623,142		644,544.04
206-31-204-52226 Mobile Communication - LEST	4,675	5,041	4,299	3,768		3,768.00
Total Contractual	4,675	5,041	4,299	3,768		3,768.00
Total Sheriff	586,010	625,114	608,513	626,910		648,312.04

In 1999, Greene County began construction on a county municipal jail, which was completed in 2001. The project involved the demolition of the oldest portion of the jail constructed in 1936, construction

of the three story tower and renovation of the existing five story tower. The Justice Center was designed for an inmate capacity of 601 and office space for the patrol division, detectives, warrant and fugitive divisions and evidence storage.

	2014 Actuals	2015 Estimate	2016 Budget
Salary and Benefits	\$ 2,926,782	\$ 3,395,738	\$ 3,701,857
Supplies and Services:			
Contractual	-	-	-0.
Training and Meetings		-	
Maintenance		-	-
Supplies	-	-	-
Total Supplies and Services:	-	-	14

Capital and Equipment	-	<b>.</b>	-
Other	-	-	-
Grants	-	-	-
TOTAL	\$ 2,926,782	\$ 3,395,738	\$ 3,701,857



## Personnel Data


	2014 Budget	2015 Budget	2016 Budget
Correctional Officer	82	82	82
Corporal	0	0	1
Total	90	92	92


## **Organization Chart**

(See General Fund Sheriff)

	2014	2015	2015	2016		2016
Account Number	Actuals	Budget		Recommended	Detail	Appropriated
206-32-205-51102 Salary - Jail, LEST	2,052,525	2,206,416	2,417,586	2,624,130		2,683,730.69
Position Budgets					27 616 70	
6010-036 CORPORAL					37,616.79	
6024-001 CORRECTIONAL OFFICER					33,839.74 33,839.74	
6024-002 CORRECTIONAL OFFICER						
6024-003 CORRECTIONAL OFFICER					35,903.95 33,839.74	
6024-004 CORRECTIONAL OFFICER					34,849.89	
6024-005 CORRECTIONAL OFFICER					34,849.89	
6024-006 CORRECTIONAL OFFICER						
6024-007 CORRECTIONAL OFFICER					33,839.74	
6024-009 CORRECTIONAL OFFICER					35,903.95	
6024-010 CORRECTIONAL OFFICER					33,839.74	
6024-011 CORRECTIONAL OFFICER					33,839.74	
6024-012 CORRECTIONAL OFFICER					35,903.95	
6024-013 CORRECTIONAL OFFICER					33,839.74	
6024-015 CORRECTIONAL OFFICER					33,839.74	
6024-016 CORRECTIONAL OFFICER					33,839.74	
6024-017 CORRECTIONAL OFFICER					33,839.74	
6024-019 CORRECTIONAL OFFICER					33,839.74	
6024-020 CORRECTIONAL OFFICER					33,839.74	
6024-021 CORRECTIONAL OFFICER					33,839.74	
6024-022 CORRECTIONAL OFFICER					34,849.89	
6024-026 CORRECTIONAL OFFICER					33,839.74	
6024-029 CORRECTIONAL OFFICER					34,849.89	
6024-030 CORRECTIONAL OFFICER					35,903.95	
6024-036 CORRECTIONAL OFFICER					33,839.74	
6024-037 CORRECTIONAL OFFICER					34,849.89	
6024-042 CORRECTIONAL OFFICER					35,903.95	
6024-045 CORRECTIONAL OFFICER					33,839.74	
6024-046 CORRECTIONAL OFFICER					34,849.89	
6024-047 CORRECTIONAL OFFICER					34,849.89	
6024-054 CORRECTIONAL OFFICER					34,849.89	
6024-060 CORRECTIONAL OFFICER					34,849.89	
6024-061 CORRECTIONAL OFFICER					33,839.74	
6024-062 CORRECTIONAL OFFICER					33,839.74	
6035-001 CORRECTIONAL OFFICER					31,314.39	
6035-003 CORRECTIONAL OFFICER					31,314.39	
6035-005 CORRECTIONAL OFFICER					31,314.39	
6035-006 CORRECTIONAL OFFICER					31,314.39	
6035-007 CORRECTIONAL OFFICER					31,314.39	
6035-007 CORRECTIONAL OFFICER					31,314.39	
6035-008 CORRECTIONAL OFFICER					31,314.39	
6035-009 CORRECTIONAL OFFICER					31,314.39	
6035-010 CORRECTIONAL OFFICER					31,314.39	
6035-011 CORRECTIONAL OFFICER					31,314.39	
6035-012 CORRECTIONAL OFFICER					31,314.39	
6035-013 CORRECTIONAL OFFICER					31,314.39	
6035-014 CORRECTIONAL OFFICER					31,314.39	
6035-015 CORRECTIONAL OFFICER					31,314.39	
6035-016 CORRECTIONAL OFFICER					31,314.39	
6035-017 CORRECTIONAL OFFICER					31,314.39	
6035-018 CORRECTIONAL OFFICER					31,314.39	
6035-020 CORRECTIONAL OFFICER					31,314.39	
6035-021 CORRECTIONAL OFFICER					31,314.39	
6035-022 CORRECTIONAL OFFICER					31,314.39	
6063-001 CORRECTIONAL OFFICER					30,402.32	
6063-003 CORRECTIONAL OFFICER					31,314.39	
6063-004 CORRECTIONAL OFFICER					30,402.32	
6063-005 CORRECTIONAL OFFICER					30,402.32	
6063-006 CORRECTIONAL OFFICER					30,402.32	
6063-007 CORRECTIONAL OFFICER					30,402.32	
6063-011 CORRECTIONAL OFFICER					30,402.32	
6063-012 CORRECTIONAL OFFICER					31,314.39	
6063-013 CORRECTIONAL OFFICER					30,402.32	
6063-014 CORRECTIONAL OFFICER					30,402.32	
6063-015 CORRECTIONAL OFFICER					30,402.32	
6063-016 CORRECTIONAL OFFICER					30,402.32	
6063-017 CORRECTIONAL OFFICER					30,402.32	
6063-018 CORRECTIONAL OFFICER					30,402.32	
6063-020 CORRECTIONAL OFFICER					30,402.32	

	2014	2015	2015	2016		2016
Account Number 6063-022 CORRECTIONAL OFFICER 6063-023 CORRECTIONAL OFFICER 6063-024 CORRECTIONAL OFFICER 6063-025 CORRECTIONAL OFFICER 6063-026 CORRECTIONAL OFFICER 6063-027 CORRECTIONAL OFFICER 6063-029 CORRECTIONAL OFFICER 6063-056 CORRECTIONAL OFFICER 6063-058 CORRECTIONAL OFFICER 6063-058 CORRECTIONAL OFFICER 6063-064 CORRECTIONAL OFFICER 6063-064 CORRECTIONAL OFFICER 6063-066 CORRECTIONAL OFFICER 6063-066 CORRECTIONAL OFFICER 6063-069 CORRECTIONAL OFFICER	Actuals	Budget	Year End Est.	Recommended	Detail 31,314.39 30,402.32 30,402.32 30,402.32 30,402.32 30,402.32 31,314.39 30,402.32 31,314.39 30,402.32 30,402.32 30,402.32 30,402.32 30,402.32 30,402.32 30,402.32 30,402.32 30,402.32 31,314.39	Appropriated
206-32-205-51109 Vacancy Adjustment - Jail LEST Line Item Detail					0,000,000	-120,928.91
Vacancy Rate of 4%					-120,928.91	
206-32-205-51111 Salary - Jail Part-Time, LEST <u>Position Budgets</u> 6024-501 CORRECTIONAL OFFICER - PRN	0	14,520	0	7,556	7,556.44	7,556.44
206-32-205-51115 Salary - Jail Grant Overtime, LEST	37,210	50,000	56,765	56,900		56,900.00
206-32-205-51117 Salary - Jail Holiday Pay, LEST	94,110	112,986	109,691	106,086		106,086.00
206-32-205-51119 Salary - DSSSF	1,437	1,794	115	0		0.00
206-32-205-51201 FICA - Jail, LEST	163,903	196,104	200,595	201,324		218,351.90
206-32-205-51211 LAGERS - Jail, LEST	140,109	168,523	125,964	141,413		153,016.84
206-32-205-51221 Group Insurance - Jail, LEST	379,616	528,986	413,165	516,912		516,912.26
206-32-205-51301 Worker's Compensation - Jail, LEST	57,873	67,277	71,857	73,975		80,231.99
Total Salary and Benefits	2,926,782	3,346,606	3,395,738	3,728,296		3,701,857.21
Total Jail	2,926,782	3,346,606	3,395,738	3,728,296		3,701,857.21



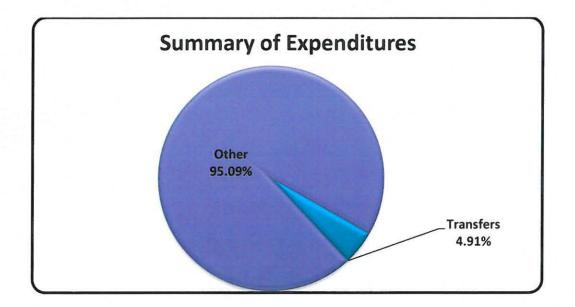


# Parks Municipality Distributions and Transfers

## **Program Description**

NO DESCRIPTION.

	2014 Actuals		2015 Estimate		2016 Budget	
Salary and Benefits	\$	\$	-	\$	8	
Supplies and Services:						
Contractual			-		-	
Training and Meetings						
Maintenance	-	5	-		-	
Supplies			-		-	
Total Supplies and Services:		•			-	
Capital and Equipment			-		-	
Other	10,972,454	11,738	,872	12,090,	119	
Transfers	624,047	624,15	1	624,426	6	
	\$	\$		\$		
TOTAL	11,596,501	12,363	,023	12,714,	545	



Account # 207-94-41111	Account Title Park Fund Sales Tax I	2014 Actuals 5,898,558	2015 Budget 5,950,000	2015 Year End Est. 6,131,174	2016 Recommended 6.307.042	2016 Appropriated 6,307,041.65
207-94-41112	Park Fund Sales Tax II	5,907,098	5,960,000	and have been a second and a second s	6,408,004	6,408,003.58
Total	Taxes	11,805,656	11,910,000	12,342,793	12,715,045	12,715,045.23
207-96-48199	Park Tax II-Other	27,923	27,865	29,335	0	0.00
Total	Other Revenue	27,923	27,865	29,335	0	0.00
207-95-49111	Bank Interest - Parks	140	50	191	1,600	1,600.00
207-95-49112	Interest on Investments	1,309	1,000	996	0	0.00
Total	Interest, Trasfers & Loan Proceeds	1,449	1,050	1,187	1,600	1,600.00
Total	Environmental	11,835,027	11,938,915	12,373,315	12,716,645	12,716,645.23

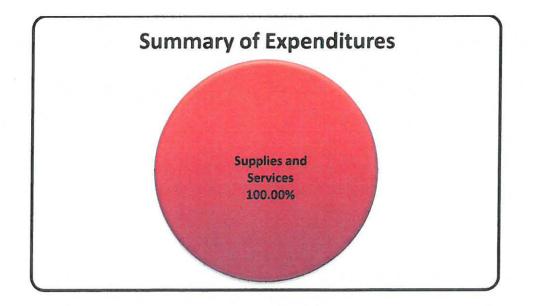
Account Number	2014 Actuals	2015 Budget	2015 Year End Est.	2016 Recommended	Detail A	2016 opropriated
207-74-533-57781 Ash Grove - Park Tax	31,294	32,130	32,884	34,055		34,055.33
207-74-533-57782 Battlefield - Park Tax	117,644	120,785	123,620	128,023		128,022.80
207-74-533-57783 Fair Grove - Park Tax	29,556	30,345	31,057	32,163		32,163.36
207-74-533-57784 Republic - Park Tax	310,626	318,920	326,405	338,031		338,030.65
207-74-533-57785 Rogersville - Park Tax	5,795	5,950	6,090	6,307		6,306.54
207-74-533-57786 Springfield - Park Tax	2,734,889	2,822,327	2,969,001	3,030,845		3,030,845.42
207-74-533-57787 Strafford - Park Tax	49,839	51,170	52,371	54,236		54,236.26
207-74-533-57788 Walnut Grove - Park Tax	13,909	14,280	14,615	15,136		15,135.70
207-74-533-57789 Willard - Park Tax	111,269	114,240	116,921	121,086		121,085.61
207-74-533-57791 Springfield/Greene Co Park Tax	1,766,397	1,813,560	1,856,124	1,922,234		1,922,233.98
Total Other	5,171,219	5,323,707	5,529,087	5,682,116		5,682,115.65
Total Parks I	5,171,219	5,323,707	5,529,087	5,682,116	7.0000	5,682,115.65
207-74-534-57781 Ash Grove - Park Tax II	31,327	32,184	33,533	34,603		34,603.22
207-74-534-57782 Battlefield - Park Tax II	117,765	120,988	126,059	130,082		130,082.46
207-74-534-57783 Fair Grove - Park Tax II	29,586	30,396	31,670	32,681		32,680.81
207-74-534-57784 Republic - Park Tax II	310,946	319,456	332,844	343,469		343,468.95
207-74-534-57785 Rogersville - Park Tax II	5,801	5,960	6,210	6,408		6,408.00
207-74-534-57786 Springfield - Park Tax II	3,362,396	3,454,416	3,599,191	3,714,078	3	3,714,078.46
207-74-534-57787 Strafford - Park Tax II	49,891	51,256	53,404	55,109		55,108.82
207-74-534-57788 Walnut Grove - Park Tax II	13,923	14,304	14,903	15,379		15,379.21
207-74-534-57789 Willard - Park Tax II	111,384	114,432	119,228	123,034		123,033.65
207-74-534-57791 Springfield/Greene Co Park Tax II	1,768,216	1,816,608	1,892,742	1,953,160	;	1,953,160.00
Total Other	5,801,235	5,960,000	6,209,785	6,408,004		6,408,003.58
Total Parks II	5,801,235	5,960,000	6,209,785	6,408,004	(	6,408,003.58

The Environmental division of Resource Management administers the County's stormwater, sinkhole, erosion and sediment control, floodplain and on-site wastewater system regulations. This division reviews proposed development plans and plats for compliance with environmental regulations, performs field inspections and provides information to developers, consultants and the public regarding environmental issues.

#### **Budget Highlights**

 Salary expenses moved to General Fund (Fund 101)

	2014 Actuals	2015 Estimate	2016 Budget
Salary and Benefits	\$ 282,264	\$ 130,248	\$-
Supplies and Services:			
Contractual	62,096	1,440	75,000
Training and Meetings	8,191	4,500	5,500
Maintenance		-	-
Supplies	2,948	5,122	7,000
Total Supplies and Services:	73,235	11,062	87,500
Capital and Equipment		1,500	-
Other	-	-	-
Grants	38,197	-	
TOTAL	\$ 393,696	\$ 142,810	\$ 87,500



# **Environmental Parks**

## Personnel Data

	2014 Budget	2015 Budget	2016 Budget
Assistant Stormwater Engineer	0.5	0.5	0
Environmental Engineer/Planner	2	2	0
Water Quality Specialist	1	1	0
Total	3.5	3.5	0


## **Organization Chart**

#### (See General Fund Resource Management)

Account Number	2014 Actuals	2015 Budget	2015 Year End Est.	2016 Recommended	Detail	2016 Appropriated
207-72-651-51102 Salary - Env.Parks	170,907	157,915	89,634	0		0.00
207-72-651-51103 Salary - GIS	45,583	12,120	5,835	0		0.00
207-72-651-51201 FICA - Env. Parks	16,384	12,880	7,022	0		0.00
207-72-651-51211 LAGERS - Env. Parks	15,465	10,882	6,038	0		0.00
207-72-651-51221 Group Insurance - Env. Parks	27,840	26,173	16,623	0		0.00
207-72-651-51301 Worker's Compensation - Env. Parks	5,005	5,784	5,096	0		0.00
Total Salary and Benefits	281,184	225,754	130,248	0		0.00
207-72-651-52226 Mobile Communication - Parks	1,080	1,440	1,440	0		0.00
Total Contractual	1,080	1,440	1,440	0		0.00
Total Parks - Personnel	282,264	227,194	131,688	0		0.00
207-73-652-52201 Contractual Services - Env. Parks Line Item Detail	56,765	0	0	0		75,000.00
Remediation of Springfield Laundry Site					75,000.00	
207-73-652-52211 Liability Insurance - Env. Parks	718	0	0	0		0.00
207-73-652-52253 Engineering/Consulting - Env. Parks	3,533	0	0	0		0.00
Total Contractual	61,016	0	0	0		75,000.00
207-73-652-53301 Training & Meetings - Env. Parks Line Item Detail	707	2,500	2,500	3,000		3,000.00
2016					3,000.00	
207-73-652-53306 Dues & Subscriptions - Env. Parks Line Item Detail	3,095	2,000	2,000	2,500		2,500.00
2016					2,500.00	
207-73-652-53311 Vehicle Expense - Env. Parks	4,389	0	0	0		0.00
Total Training and Meetings	8,191	4,500	4,500	5,500		5,500.00
207-73-652-55501 Office Supplies - Env. Parks	856	0	122	2,000		2,000.00
207-73-652-55599 Construction Supplies - Env. Parks	2,092	5,000	5,000	5,000		5,000.00
Total Supplies	2,948	5,000	5,122	7,000		7,000.00
207-73-652-58811 Riverbluff Cave Operations	7,447	0	0	0		0.00
207-73-652-58899 Community Awareness Project - Env.	30,750	0	0	0		0.00
Total Grants	38,197	0	0	0		0.00
Total Parks - Operations	110,351	9,500	9,622	12,500		87,500.00
207-73-653-56611 Office Furniture & Equip Env. Parks	0	1,000	1,000	0		0.00
207-73-653-56612 Computer Equipment - Env. Parks	0	500	500	0		0.00

Account Number	2014 Actuals	2015 Budget	2015 Year End Est.	2016 Recommended	Detail	2016 Appropriated
Total Capital and Equipment	0	1,500	1,500	0		0.00
Total Parks - Capital	0	1,500	1,500	0		0.00
207-73-911-59901 Transfer to Bond Fund	624,047	626,293	624,151	624,426		624,426.00
Total Transfers	624,047	626,293	624,151	624,426		624,426.00
Total Transfers	624,047	626,293	624,151	624,426		624,426.00
Total Environmental	11,989,116	12,148,194	12,505,834	12,727,045		12,802,045.23

# Law Enforcement Sales Tax II Fund - 216



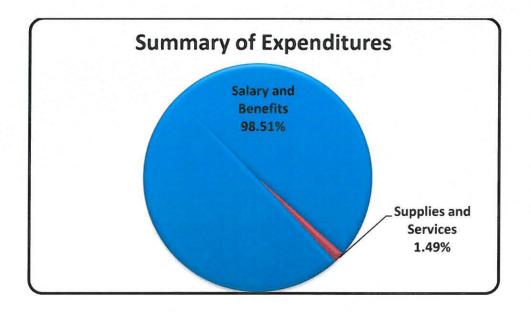


<b>Account #</b> 216-94-41111	Account Title LEST II Sales Tax	<b>2014</b> Actuals 6,189,957	2015 Budget 6,250,000	2015 Year End Est. 6,386,776	2016 Recommended 6,577,800	2016 Appropriated 6,577,800.00
Total	Taxes	6,189,957	6,250,000	6,386,776	6,577,800	6,577,800.00
216-92-46221	Grant Receipts - LEST II	95,457	131,237	106,257	100,000	100,000.00
Total	State Revenue	95,457	131,237	106,257	100,000	100,000.00
216-96-48196	Sale of Surplus Property - LEST II	55		0	0	0.00
Total	Other Revenue	55		0	0	0.00
216-95-49111 216-95-49112	Bank Interest - LEST II Interest on Investments - LEST II	487 5,099	300 4,000	603 12,005	3,800 6,000	3,800.00 6,000.00
Total	Interest, Trasfers & Loan Proceeds	5,587	4,300	12,608	9,800	9,800.00
Total	LESTI	6,291,055	6,385,537	6,505,641	6,687,600	6,687,600.00

The demand for juvenile services has increased significantly over past years. Greene County is struggling to keep pace with the needs of county residents. The 2012 Law Enforcement Sales Tax

provided funding for 13 additional staff members. These originally were staffed as seven deputy juvenile officers, three secretaries, two probation officers, and one attorney.

	2014 Actuals	2015 Estimate	2016 Budget	
Salary and Benefits	\$ 393,149	\$ 516,581	\$ 608,929	
Supplies and Services:				
Contractual	-	_	1,854	
Training and Meetings		2 <del></del>	1,339	
Maintenance	-	-		
Supplies	NT-	637	6,026	
Total Supplies and Services:		637	9,219	
Capital and Equipment	-	-	14,225	
Other	100 100	(#	-	
Grants		-	-	
TOTAL	\$ 393,149	\$ 517,218	\$ 632,373	



## Personnel Data

	2014 Budget	2015 Budget	2016 Budget
Attorney II	1	1	1
Supervisor, Juvenile Officer	0	1	1
Director of Community Based Services	0	1	1
Deputy Juvenile Officer	6	3	3
Clinical Coordinator	0	1	1
Probation Officer	3	3	3
Secretary	3	2	2
Total	13	12	12

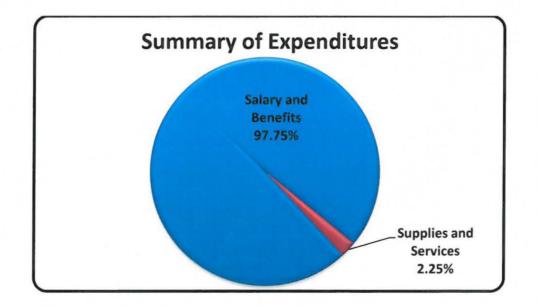
## **Organization Chart**

See Juvenile Courts

Account Number	2014 Actuals	2015 Budget	2015 Year End Est.	2016 Recommended	Detail	2016 Appropriated
216-22-164-51102 Salary - Juvenile, LEST II	299,338	445,961	401,381	459,830		469,533.13
<u>Position Budgets</u> 5006-003 STAFF ATTORNEY II					67,591.65	
5008-005 SUPERVISOR, JUVENILE OFFICE	R				41,339.48	
5012-004 JUVENILE PROBATION OFFICER					35,455.16	
5012-005 JUVENILE PROBATION OFFICER					35,455.16	
5012-006 JUVENILE PROBATION OFFICER	ł				37,616.79	
5014-007 DJO - LAW/STATUS VIOLATION					36,518.81	
5024-002 DJO - ABUSE/NEGLECT 5024-010 DJO - ABUSE/NEGLECT					36,518.81 36,518.81	
5032-001 DIRECTOR OF COMMUNITY BAS	ED SE				43,853.32	
5034-001 CLINICAL COORDINATOR					49,672.62	
5204-002 STAFF SECRETARY II					24,134.24	
5204-007 STAFF SECRETARY II					24,858.27	
216-22-164-51201 FICA - Juvenile, LEST II	22,184	33,344	29,731	35,177		35,919.28
216-22-164-51211 LAGERS - Juvenile, LEST II	20,416	26,989	20,795	20,515		21,009.71
216-22-164-51221 Group Insurance - Juvenile, LEST II	51,011	77,027	64,500	82,467		82,467.46
216-22-164-51502 Preemployment/Drug Test-Juv LEST	199	0	176	0		0.00
Total Salary and Benefits	393,149	583,321	516,582	597,989		608,929.58
216-22-164-52226 Mobile Communication Juv - LEST II	0	0	0	1,854		1,854.00
Line Item Detail						
LEST II Mobile Communications					1,854.00	
Total Contractual	0	0	0	1,854		1,854.00
216-22-164-53301 Training & Meetings, Juv - LEST II Line Item Detail	0	0	0	1,339		1,339.00
LEST II Training and Meetings					1,339.00	
Total Training and Meetings	0	0	0	1,339		1,339.00
216-22-164-55501 Office Supplies-Juvenile LEST II	0	0	637	0		0.00
216-22-164-55599 Other Supplies, Juv - LEST II	0	6,026	0	6,026		6,026.00
Total Supplies	0	6,026	637	6,026		6,026.00
216-22-164-56611 Capital - Juvenile - LEST II Line Item Detail	0	0	0	14,225		14,225.00
Konica Minolta Bizhub 364 E Photo copier, prin Approx 100 ft Cat 6, 1 wall box, 1 one port face					14,150.00 75.00	
Total Capital and Equipment	0	0	0	14,225		14,225.00
Total Juvenile	393,149	589,347	517,218	621,433		632,373.58

The 2012 Law Enforcement Sales Tax provided funding for 13 additional staff for the Prosecuting Attorney's Office. These positions consisted of seven assistant prosecuting attorneys, one paralegal/investigator, two victim/witness advocates, and three secretaries. The passage of the Law Enforcement Sales Tax II resulted in at least 24 additional law enforcement officers in Greene County. This will significantly increase the workload in the PA's office. The additional staff allows for timely disposition of cases.

2014 Actuals	2015 Estimate	2016 Budget	
\$ 847,167	\$ 706,909	\$ 733,632	
7,608		-	
13,808	7,422	7,160	
-	-	-	
4,541	7,600	9,747	
25,957	15,022	16,907	
-	-	-	
-	-	-	
-	-	-	
\$ 873,124	\$ 721,931	\$ 750,539	
	Actuals \$ 847,167 7,608 13,808 - 4,541 25,957 - - -	Actuals         Estimate           \$ 847,167         \$ 706,909           7,608         -           13,808         7,422           -         -           4,541         7,600           25,957         15,022           -         -           -         -           -         -           -         -           -         -	



# Prosecuting Attorney LEST II

### Personnel Data

	2014 Budget	2015 Budget	2016 Budget
Senior Assistant Prosecuting Attorney	5	3	3
Assistant Prosecuting Attorney	4	4	4
Paralegal	1	1	1
Victim/Witness Advocate	3	2	2
Secretary	5	3	3
Total	18	13	13

## **Organization Chart**

(See General Fund Prosecuting Attorney)

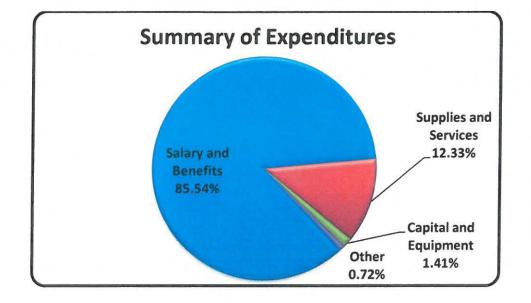
Account Number	2014 Actuals	2015 Budget	2015 Year End Est.	2016 Recommended	Detail	2016 Appropriated
216-23-184-51102 Salary - Prosecuting Atty, LEST II	657,251	548,627	559,255	560,098		573,371.34
Position Budgets           7009-003         VICTIM WITNESS ADVOCATE           7009-004         VICTIM WITNESS ADVOCATE           7010-006         SECRETARY I           7011-010         SENIOR APA           7011-011         SENIOR APA           7011-012         SENIOR APA           7023-003         APA (LEVEL II)           7024-002         APA           7024-003         APA           7033-001         FILE SECRETARY           7034-001         SECRETARY II           7036-002         PARALEGAL					28,964.71 28,964.71 23,035.62 69,611.93 65,622.96 67,591.65 55,250.35 51,165.87 49,675.60 21,300.81 24,858.27 36,162.98	
216-23-184-51201 FICA - Prosecuting Atty, LEST II	49,557	40,974	41,965	42,847		43,862.91
216-23-184-51211 LAGERS - Prosecuting Atty, LEST II	45,121	33,786	30,443	27,955		28,632.23
216-23-184-51221 Group Insurance - Pros Atty, LEST II	93,893	89,052	74,320	86,781		86,781.13
216-23-184-51301 Worker's Compensation - PA, LEST I	1,346	1,301	927	962		984.53
Total Salary and Benefits	847,167	713,740	706,909	718,643		733,632.14
216-23-184-52201 Contract Services - Prosecutor LEST	7,608	0	0	0		0.00
Total Contractual	7,608	0	0	0		0.00
216-23-184-53301 Training & Meetings, PA - LEST II	11,078	4,200	4,542	4,200		4,200.00
216-23-184-53306 Prof Organiztion Dues-PA LEST II Line Item Detail	2,730	2,700	2,880	2,610		2,960.00
Mandatory Mo Bar dues (5 times Cat 1 -\$410 Mandatory MAPA dues for 7 APAs @ \$50/ ea		at 2 - \$280)			2,610.00 350.00	
Total Training and Meetings	13,808	6,900	7,422	6,810		7,160.00
216-23-184-55501 Office Supplies - PA LEST II	2,045	3,034	2,910	3,034		3,034.00
216-23-184-55531 Books & Publications - PA LEST II	473	4,690	4,690	4,200		4,690.00
Line Item Detail Electronic research subscription 2016 Missouri Criminal Code Handbook 2016 Missouri Supreme Court Rules 2016 Missouri Jury Instructions					490.00 1,400.00 840.00 1,960.00	_
216-23-184-55599 Other Supplies, PA - LEST II	2,023	2,023	0	2,023		2,023.00
Total Supplies	4,541	9,747	7,600	9,257		9,747.00
Total Prosecuting Attorney	873,124	730,387	721,932	734,710		750,539.14

## Sheriff LEST II

#### **Program Description**

The 2012 Law Enforcement Sales Tax provided funding for 20 deputies, 6 sergeants, 1 court security, and seven support staff. The addition of those officers will provide traffic enforcement in highly traveled areas of the County. The officers will devote their efforts to speed enforcement, safety belt use, and DWI enforcement. These additional staff will provide resources in areas that have experienced rapid growth in the last few years.

	2014 Actuals	2015 Estimate	2016 Budget
Salary and Benefits	\$ 1,605,797	\$ 1,639,574	\$ 1,771,313
Supplies and Services:			
Contractual	16,978	15,374	40,963
Training and Meetings	186,565	113,404	201,280
Maintenance	18,050	5,283	5,000
Supplies	6,181	7,750	8,000
Total Supplies and Services:	227,774	141,811	255,243
Capital and Equipment	12,494	7,947	29,211
Other	7,150	15,000	15,000
Grants	-	-	-
TOTAL	\$ 1,853,215	\$ 1,804,332	\$ 2,070,767



# Sheriff LEST II

## Personnel Data

		2014 Budget	2015 Budget	2016 Budget
Deputy		20	20	20
Sergeant		6	6	6
Court Security		0	1	1
Public Relations Coordinator		1	1	1
Payroll/Grants Coordinator		1	1	1
Administrative Assistant/Finance		1	1	1
Clerk		4	4	4
	Total	33	34	34

## **Organization Chart**

#### (See General Fund Sheriff)

Account Number	2014 Actuals	2015 Budget	2015 Year End Est.	2016 Recommended	Detail	2016 Appropriated
216-31-204-51102 Salary - Sheriff, LEST II	1,060,072	1,107,364	1,107,364	1,146,654		1,183,067.40
Position Budgets		.,,				
6512-021 SERGEANT					43,853.32	
6512-022 SERGEANT 6512-023 SERGEANT					43,853.32 43,853.32	
6512-024 SERGEANT					43,853.32	
6512-027 SERGEANT					43,853.32	
6512-028 SERGEANT					45,170.90	
6527-043 DEPUTY					35,903.95	
6527-044 DEPUTY					33,839.74	
6527-045 DEPUTY 6527-046 DEPUTY					33,839.74 33,839.74	
6527-047 DEPUTY					33,839.74	
6527-048 DEPUTY					33,839.74	
6527-049 DEPUTY					33,839.74	
6527-050 DEPUTY					33,839.74	
6527-051 DEPUTY					33,839.74	
6527-052 DEPUTY					33,839.74	
6527-053 DEPUTY					34,849.89	
6527-054 DEPUTY					33,839.74	
6527-055 DEPUTY					33,839.74	
6527-056 DEPUTY 6527-057 DEPUTY					38,025.93 33,839.74	
6527-058 DEPUTY					33,839.74	
6527-059 DEPUTY					33,839.74	
6527-060 DEPUTY					33,839.74	
6527-061 DEPUTY					34,849.89	
6527-062 DEPUTY					34,849.89	
6527-064 DEPUTY					35,903.95	
6533-001 PUBLIC RELATIONS COORDINA					36,518.81	
6553-002 PERSONNEL SERVICES COORD					31,314.39	
6554-001 ADMINISTRATIVE ASST/FINANC	E				31,314.39	
6557-019 CLERK I					23,716.37	
6557-020 CLERK I					22,364.68	
6557-021 CLERK I 6559-002 CLERK II					26,563.36 24,858.27	
216-31-204-51115 Salary - Sheriff Grant OT, LEST II	37,728	34,491	34,491	34,491	24,000.27	34,491.00
216-31-204-51117 Salary - Sheriff Holiday Pay, LEST II	27,587	15,486	27,684	30,185		30,184.53
216-31-204-51119 Salary - Sheriff DSSSF - LEST II	28,607	32,890	29,035	23,920		23,920.00
216-31-204-51201 FICA - Sheriff, LEST II	85,397	89,817	87,281	90,004		100,022.86
216-31-204-51211 LAGERS - Sheriff, LEST II	97,478	83,699	82,122	67,708		76,413.36
216-31-204-51221 Group Insurance - Sheriff, LEST II	210,472	222,596	206,243	237,933		237,933.48
216-31-204-51301 Worker's Compensation - Sheriff, LES	32,515	37,114	30,656	27,222		30,281.20
216-31-204-51502 Preemployment/Drug Test-Shf LEST	579	1,000	690	1,000		1,000.00
216-31-204-51503 Uniforms, Sheriff - LEST II	25,364	64,941	34,008	54,000		54,000.00
Total Salary and Benefits	1,605,798	1,689,398	1,639,574	1,713,117		1,771,313.83
216-31-204-52226 Mobile Communication Sheriff - LEST	16,978	16,263	15,374	15,963		15,963.00
216-31-204-52257 Legal Expense - Sheriff LEST II	0	0	0	0		25,000.00
Total Contractual	16,978	16,263	15,374	15,963		40,963.00
216-31-204-53301 Training & Meetings, Sheriff - LEST II Line Item Detail	7,192	6,150	10,183	10,000		10,000.00
As budget in 2015. Due to increase in turnover and new employee	s.				6,150.00 3,850.00	

Due to increase in turnover and new employees.

Account Number	2014 Actuals	2015 Budget	2015 Year End Est.	2016 Recommended	Detail	2016 Appropriated
216-31-204-53311 Vehicle Expense, Sheriff - LEST II	179,374	223,280	103,221	191,280		191,280.00
Total Training and Meetings	186,565	229,430	113,404	201,280		201,280.00
216-31-204-54401 Equip Repair/Maint-Sheriff LEST II	18,050	5,000	5,283	5,000		5,000.00
Total Maintenance	18,050	5,000	5,283	5,000		5,000.00
216-31-204-55501 Office Supplies - Sheriff LEST II	5,117	7,000	6,750	7,000		7,000.00
216-31-204-55599 Other Supplies, Sheriff - LEST II	1,064	1,000	1,000	1,000		1,000.00
Total Supplies	6,181	8,000	7,750	8,000		8,000.00
216-31-204-56611 Capital, Sheriff - LEST II Line Item Detail	12,494	0	7,947	0		29,211.00
Laptop Computers					29,211.00	
Total Capital and Equipment	12,494	0	7,947	0		29,211.00
216-31-204-57711 Investigative Costs - Sheriff LEST II	7,150	15,000	15,000	15,000		15,000.00
Total Other	7,150	15,000	15,000	15,000		15,000.00
Total Sheriff	1,853,215	1,963,091	1,804,332	1,958,360		2,070,767.83

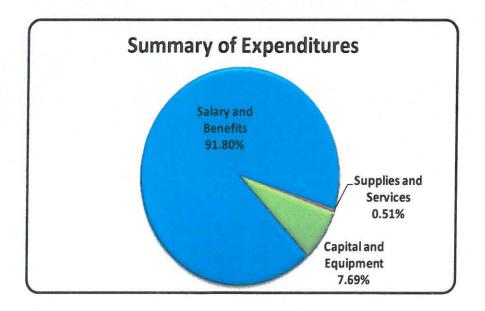
## **Jail LEST II**

## **Program Description**

The 2012 Law Enforcement Sales Tax provided funding for the addition of 40 correctional officers, 1 cook and three support staff.

## Summary of Expenditures

	2014 Actuals	2015 Estimate	2016 Budget
Salary and Benefits	\$ 1,811,756	\$ 1,824,779	\$ 2,086,921
Supplies and Services:			
Contractual	1,465	4,624	29,862
Training and Meetings	1,751	4,862	6,420
Maintenance	9,628	1,374	1,000
Supplies	5,001	2,250	5,000
Total Supplies and Services:	17,845	13,110	42,282
Capital and Equipment		427,357	37,541
Other	-	-	-
Grants	-		-
TOTAL	\$ 1,829,601	\$ 2,265,246	\$ 2,166,744



## Personnel Data

	2014 Budget	2015 Budget	2016 Budget
Lieutenant	1	1	1
Sergeant	1	1	1
Registered Nurse	1	1	1
Corporal	5	5	5
Correctional Officer	32	32	33
Cook	1	1	1
Clerk	3	3	2
Total	44	44	44

## **Organization Chart**

## (See General Fund Sheriff)

Account Number	2014 Actuals	2015 Budget	2015 Year End Est.	2016 Recommended	Detail	2016 Appropriated
216-32-205-51102 Salary - Jail, LEST II	1,251,759	1,292,373	1,252,544	1,372,027		1,404,796.29
Position Budgets 6003-007 LIEUTENANT					53,126.71	
6007-015 SERGEANT					43,853.32	
6010-031 CORPORAL					37,616.79	
6010-032 CORPORAL					41,028.55	
6010-033 CORPORAL 6010-034 CORPORAL					37,616.79 36,518.81	
6010-035 CORPORAL					37,616.79	
6012-002 CLERK I					24,419.08	
6012-004 CLERK I					23,716.37	
6024-074 CORRECTIONAL OFFICER					33,839.74	
6024-075 CORRECTIONAL OFFICER 6024-076 CORRECTIONAL OFFICER					33,839.74 33,839.74	
6024-077 CORRECTIONAL OFFICER					33,839.74	
6024-078 CORRECTIONAL OFFICER					33,839.74	
6024-079 CORRECTIONAL OFFICER					33,839.74	
6035-030 CORRECTIONAL OFFICER 6035-031 CORRECTIONAL OFFICER					31,314.39 31,314.39	
6035-033 CORRECTIONAL OFFICER					31,314.39	
6035-034 CORRECTIONAL OFFICER					31,314.39	
6035-035 CORRECTIONAL OFFICER					31,314.39	
6035-036 CORRECTIONAL OFFICER					31,314.39	
6035-038 CORRECTIONAL OFFICER 6035-039 CORRECTIONAL OFFICER					31,314.39 31,314.39	
6035-040 CORRECTIONAL OFFICER					31,314.39	
6035-041 CORRECTIONAL OFFICER					31,314.39	
6035-043 CORRECTIONAL OFFICER					31,314.39	
6035-044 CORRECTIONAL OFFICER 6035-044 CORRECTIONAL OFFICER					31,314.39 31,314.39	
6035-045 CORRECTIONAL OFFICER					31,314.39	
6035-046 CORRECTIONAL OFFICER					31,314.39	
6035-047 CORRECTIONAL OFFICER					31,314.39	
6035-048 CORRECTIONAL OFFICER 6035-049 CORRECTIONAL OFFICER					31,314.39 31,314.39	
6063-031 CORRECTIONAL OFFICER					30,402.32	
6063-032 CORRECTIONAL OFFICER					30,402.32	
6063-033 CORRECTIONAL OFFICER					30,402.32	
6063-034 CORRECTIONAL OFFICER 6063-042 CORRECTIONAL OFFICER					30,402.32 30,402.32	
6063-044 CORRECTIONAL OFFICER					30,402.32	
6063-046 CORRECTIONAL OFFICER					30,402.32	
6063-047 CORRECTIONAL OFFICER					30,402.32	
6063-055 CORRECTIONAL OFFICER 6065-001 COOK					30,402.32 28,964.71	
8083-001 COOK					20,904.71	
216-32-205-51111 Salary - Part-Time - Jail LEST II	31,272	40,338	36,334	33,898		33,898.37
Position Budgets					47 000 50	
6056-501 REGISTERED NURSE P.T. 6056-502 REGISTERED NURSE P.T.					17,362.58 16,535.79	
					10,000.10	
216-32-205-51115 Salary - Jail Grant Overtime, LEST II	28,886	44,000	26,088	30,075		30,075.00
216-32-205-51117 Salary - Jail Holiday Pay, LEST II	46,222 2,273	47,592	48,007 5,299	48,782 3,588		48,781.80 3,588.00
216-32-205-51119 Salary - Jail DSSSF - LEST II 216-32-205-51201 FICA - Jail, LEST II	101,819	107,260	103,044	108,173		117,332.08
216-32-205-51211 LAGERS - Jail, LEST II	80,073	89,594	72,456	82,135		90,102.34
216-32-205-51221 Group Insurance - Jail, LEST II	217,761	277,105	208,043	283,818		283,817.83
216-32-205-51301 Worker's Compensation - Jail, LEST	34,318	37,967	40,966	38,280		41,529.66
216-32-205-51502 Preemployment/Drug Test-Jail LEST	2,248	3,000	1,996	3,000		3,000.00
216-32-205-51503 Uniforms, Jail - LEST II	15,124	30,000	30,000	30,000		30,000.00
Total Salary and Benefits	1,811,756	1,970,425	1,824,779	2,033,776		2,086,921.37

Account Number	2014 Actuals	2015 Budget	2015 Year End Est.	2016 Recommended	Detail	2016 Appropriated
216-32-205-52226 Mobile Communication Jail LEST II	1,465	672	4,624	4,862		4,862.00
216-32-205-52257 Legal Expense - Jail LEST II	0	0	0	0		25,000.00
Total Contractual	1,465	672	4,624	4,862		29,862.00
216-32-205-53301 Training & Meetings, Jail - LEST II Line Item Detail	1,751	4,280	4,862	6,420		6,420.00
As budgeted in 2014. 50% increase in the Training line					4,280.00 2,140.00	
Total Training and Meetings	1,751	4,280	4,862	6,420		6,420.00
216-32-205-54401 Equip Repair/Maint Jail LEST II	9,628	1,000	1,374	1,000		1,000.00
Total Maintenance	9,628	1,000	1,374	1,000		1,000.00
216-32-205-55501 Office Supplies - Jail LEST II	5,001	5,000	2,250	5,000		5,000.00
Total Supplies	5,001	5,000	2,250	5,000		5,000.00
216-32-205-56611 Capital, Jail - LEST II Line Item Detail	0	165,000	427,357	0		37,540.70
Replacement - Maytag Washer for Property Replacement - Maytag Dryer for Property Ro Replacement - Magnscanner PD6500 1 - Vis New - H/P Laser P3015 Printers for the Pode New - Scanmate 11150 Desktop Scanners. 1 Replacement - Cissell Washer CP1100PHQ Replacement/New - Modular Computer Desk Replacement - Indigo Series 1400 Ice Machi	539.00 449.00 12,224.70 1,396.00 1,065.00 16,031.00 836.00 5,000.00					
Total Capital and Equipment	0	165,000	427,357	0		37,540.70
Total Jail	1,829,601	2,146,377	2,265,246	2,051,058		2,166,744.07

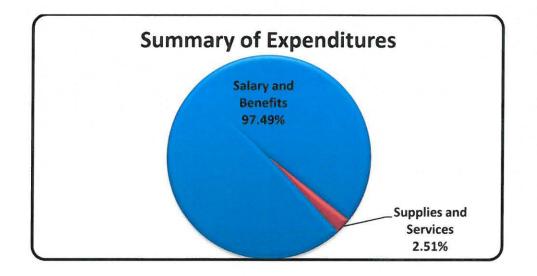
## Pretrial LEST II

## **Program Description**

The 2012 Law Enforcement Sales Tax provided funding for two additional Pretrial Officers.

## **Summary of Expenditures**

2014 Actuals		E	2015 Estimate		2016 Budget	
\$	79,635	\$	83,840	\$	87,763	
	1,130		1,097		1,080	
	379		313		500	
	-		-		-	
	461		100		682	
	1,970		1,510		2,262	
	-		_		5,200	
	-		<u> </u>		-	
	-		-		-	
\$	81,605	\$	85,350	\$	95,225	
	\$	\$ 79,635 1,130 379 - 461 1,970 - - -	\$ 79,635 \$ 1,130 379 - 461 1,970 - - - -	\$ 79,635 \$ 83,840 1,130 1,097 379 313 - 461 100 1,970 1,510 - - - - - - - - - - - - -	\$ 79,635 \$ 83,840 \$ 1,130 1,097 379 313 - 461 100 1,970 1,510 - - - - - - - - - - - - -	



## Personnel Data

	2014 Budget	2015 Budget	2016 Budget
Pretrial Services Officer	2	2	2
Total	2	2	2

### **Organization Chart**

(See General Fund Pretrial Services)

Account Number	2014 Actuals	2015 Budget	2015 Year End Est.	2016 Recommended	Detail	2016 Appropriated
216-25-415-51102 Salary, Pretrial - LEST II Position Budgets	56,358	59,103	60,323	61,721		63,573.04
5602-003 PRETRIAL SERVICES OFFICER 5602-004 PRETRIAL SERVICES OFFICER					32,258.65 31,314.39	
216-25-415-51201 FICA, Pretrial - LEST II	4,291	4,507	4,601	4,722		4,863.34
216-25-415-51211 LAGERS, Pretrial - LEST II	4,340	3,783	3,861	3,148		3,242.23
216-25-415-51221 Group Insurance, Pretrial - LEST II	12,746	13,605	13,236	14,248		14,248.04
216-25-415-51301 Worker's Compensation, Pretrial, LES	1,881	2,156	1,780	1,735		1,787.00
216-25-415-51502 Preemployment/Drug Test-Pretrial LE	20	100	39	50		50.00
Total Salary and Benefits	79,635	83,254	83,840	85,624		87,763.65
216-25-415-52226 Mobile Communication Pretrial LEST	1,130	1,080	1,097	1,080		1,080.00
Total Contractual	1,130	1,080	1,097	1,080		1,080.00
216-25-415-53301 Training & Meetings, Pretrial - LEST I	379	500	313	500		500.00
Various training opportunities for LEST II staff					500.00	
Total Training and Meetings	379	500	313	500		500.00
216-25-415-55501 Office Supplies - Pretrial LEST II Line Item Detail	461	682	100	682		682.00
Various office supplies, such as staples, pape	r, pens, etc.				682.00	
Total Supplies	461	682	100	682		682.00
216-25-415-56611 Capital, Pretrial - LEST II Line Item Detail	0	0	0	0		5,200.00
Laptop computer Pretrial Software 40% of cost					1,400.00 3,800.00	
Total Capital and Equipment	0	0	0	0		5,200.00
Total Pretrial	81,605	85,516	85,350	87,886		95,225.65

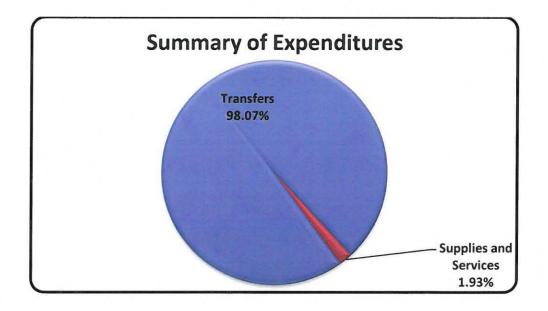
## **LEST II Other**

## Program Description


NO DESCRIPTION.

## **Summary of Expenditures**

	2014 Actuals		2015 Estimate		2016 Budget
Salary and Benefits	\$ -	\$		\$	-
Supplies and Services:					
Contractual	13,692		17,368		18,410
Training and Meetings	-		-		-
Maintenance	-		-		-
Supplies	-		_		
Total Supplies and Services:	13,692		17,368		18,410
Capital and Equipment	-		-		
Other			-		937,460
Grants	-		-		-
TOTAL	\$ 13,692	\$	17,368	\$	955,870



Account Number	2014 Actuals	2015 Budget	2015 Year End Est.	2016 Recommended	Detail	2016 Appropriated
216-33-535-52211 Liability Insurance - LEST II	13,692	14,103	17,368	18,410		18,410.00
216-33-535-52239 Compensation Study LEST II	0	800	0	0		0.00
Total Contractual	13,692	14,903	17,368	18,410		18,410.00
Total Other	13,692	14,903	17,368	18,410		18,410.00
216-39-911-59901 Transfer for RPI Courts Remodel	0	681,000	0	937,460		937,460.00
Total Transfers	0	681,000	0	937,460		937,460.00
Total Transfers	0	681,000	0	937,460		937,460.00
Total LEST II	5,044,388	6,210,621	5,411,445	6,409,318		6,671,520.27

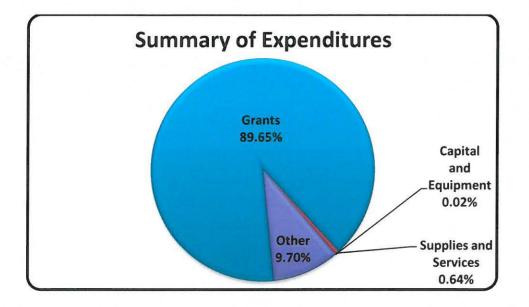


### **Program Description**

The revenue from the Senior Citizens' Services tax is to provide programs, which will improve the health, nutrition, and quality of life of persons aged sixty and older. Many Greene County Seniors especially wanted help so they could stay in their own homes as long as they could safely do so. Using this revenue, the Senior Services Fund Board has addressed a number of issues by making grants to agencies in Greene County that provide services to seniors. By augmenting the services of agencies that had years of experience in assisting seniors, it was possible to avoid duplicating administrative expenses. This means that nearly all of the tax dollars are spent on increased services, or on altogether new services. The members of the Senior Services Fund Board are pleased to be able to facilitate the delivery of these services to our county's senior citizens.

### Summary of Expenditures


	014 tuals		2015 stimate	2016 Budget	
\$	-	\$		\$	
	6,338		6,681		12,800
	2,442		1,500		2,500
	-				-
	441		1,046		1,200
	9,221		9,227		16,500
	- 75 -		8 <b>9</b> - 16		500
	-		7 - Te -		250,000
2,3	16,154	2,	378,441	2,	311,500
\$ 2,32	25,375	\$ 2,	387,668	\$ 2,	578,500
	<u>Act</u> \$ 2,3*	Actuals \$- 6,338 2,442 - 441	Actuals         Es           \$         -         \$           6,338         2,442         -           441         -         -           9,221         -         -           2,316,154         2,         -	Actuals         Estimate           \$ -         \$ -           6,338         6,681           2,442         1,500           -         -           441         1,046           9,221         9,227           -         -           2,316,154         2,378,441	Actuals         Estimate         E           \$         -         \$         -         \$           6,338         6,681         2,442         1,500         -           441         1,046         -         -         -         -           9,221         9,227         -         -         -         -         -           2,316,154         2,378,441         2,         -         -         -         -



		2014	2015	2015	2016	2016
Account #	Account Title	Actuals	Budget	Year End Est.	Recommended	Appropriated
208-94-41101	Real Property	1,811,244	1,770,000	1,915,180	1,770,250	1,770,250.00
208-94-41102	Personal Property	372,236	380,000	431,201	380,870	380,870.00
208-94-41103	Railroad & Utility	42,069	39,000	42,709	43,460	43,460.00
208-94-41105	Payments in Lieu of Tax	3,029	600	3,533	3,700	3,700.00
208-94-41121	Financial Inst. Tax	3,629	5,300	6,986	3,730	3,730.00
Total	Taxes	2,232,207	2,194,900	2,399,609	2,202,010	2,202,010.00
208-96-42131	Collector Fees	-21.948	-21.000	-23.620	-21,950	-21.950.00
208-96-42131	Collector Assessment Fee	-13.888	-13,000	-23,620	-21,950	-13,720.00
200-90-42132	Collector Assessment Fee	-13,000	-13,000	-10,423	-13,720	-13,720.00
Total	Collector Commission	-35,836	-34,000	-39,044	-35,670	-35,670.00
208-96-48199	Other Misc	40,000	40,000	40,000	40,000	40,000.00
Total	Other Revenue	40,000	40,000	40,000	40,000	40,000.00
208-95-49111	Bank Interest - Senior Fund	263	300	264	2,000	2,000.00
208-95-49112	Interest on Investments	8,380	7,500	7,523	8,500	8,500.00
208-95-49113	Interest on State Tax	1	0	1	0	0.00
208-95-49114	Interest on Delinquent Tax	16,620	17,000	15,663	15,000	15,000.00
Total	Interest, Trasfers & Loan Proceeds	25,263	24,800	23,451	25,500	25,500.00
Total	Senior Board	2,261,634	2,225,700	2,424,016	2,231,840	2,231,840.00

Account Number	2014 Actuals	2015 Budget	2015 Year End Est.	2016 Recommended	Detail	2016 Appropriated
208-55-661-52201 Contract Services - Senior Board	4,200	5,000	4,500	5,000		5,000.00
208-55-661-52211 Insurance - Senior Board	2,138	3,000	2,181	3,000		3,000.00
208-55-661-52225 Telephone - Senior Board	0	600	0	600		600.00
208-55-661-52228 Website - Senior Board	0	1,000	0	1,000		1,000.00
208-55-661-52257 Legal Counsel - Senior Board	0	2,000	0	2,000		2,000.00
208-55-661-52265 Rent - Senior Board	0	1,200	0	1,200		1,200.00
Total Contractual	6,338	12,800	6,681	12,800		12,800.00
208-55-661-53301 Training & Meetings - Senior Board	2,442	2,500	1,500	2,500		2,500.00
Total Training and Meetings	2,442	2,500	1,500	2,500		2,500.00
208-55-661-55501 Office Supplies - Senior Board	212	500	500	500		500.00
208-55-661-55521 Postage - Senior Board	229	200	200	200		200.00
208-55-661-55524 Printing - Senior Board	0	500	346	500		500.00
Total Supplies	441	1,200	1,046	1,200		1,200.00
208-55-661-56611 Office Equipment - Senior Board	0	500	0	500		500.00
Total Capital and Equipment	0	500	0	500		500.00
208-55-661-58801 Grants Awarded - Senior Board Line Item Detail	2,316,154	2,208,700	2,378,441	2,311,500		2,311,500.00
2016 Request					2,311,500.00	-
Total Grants	2,316,154	2,208,700	2,378,441	2,311,500		2,311,500.00
208-55-661-59999 Unappropriated Contingency - Senior Total Transfers Line Item Detail	0 0	250,000 <b>250,000</b>	0 <b>0</b>	250,000 <b>250,000</b>		250,000.00 <b>250,000.00</b>
2016 Request					250,000.00	
Total Senior Board Operations	2,325,375	2,475,700	2,387,668	2,578,500		2,578,500.00
Total Senior Board	2,325,375	2,475,700	2,387,668	2,578,500		2,578,500.00

## Miscellaneous Custodial Various Funds



Account # 223-91-44211	Account Title Courts Facility Surcharge	<b>2014</b> Actuals 11,802	2015 Budget 92,000	2015 Year End Est. 68,591	2016 Recommended 67,200	2016 Appropriated 67,200.00
Total	Fees & Charges	11,802	92,000	68,591	67,200	67,200.00
223-95-49111	Bank Interest - Judicial Surcharge	0		0	250	250.00
Total	Interest, Trasfers & Loan Proceeds	0		0	250	250.00
Total	31st Judicial Circuit Surcharge	11,802	92,000	68,591	67,450	67,450.00
227-91-48334	Commissary Sales Inmate Security	217,782	262,500	266,796	265,000	265,000.00
227-91-48355	Inmate Security Fee	64,591	70,000	47,905	48,000	48,000.00
Total	Other Revenue	282,372	332,500	314,701	313,000	313,000.00
227-95-49111	Bank Interest - Inmate Sec	52	50	87	550	550.00
Total	Interest, Trasfers & Loan Proceeds	52	50	87	550	550.00
Total	Inmate Security	282,424	332,550	314,788	313,550	313,550.00
232-91-44311	Institute CERT Fees	680	0	340	500	500.00
Total	Fees & Charges	680	0	340	500	500.00
232-92-48412	LEPC-Grants	96,784	62,000	4,533	35,500	35,500.00
Total	Other Revenue	96,784	62,000	4,533	35,500	35,500.00
232-95-49111	Bank Interest - LEPC	14	10	12	100	100.00
Total	Interest, Trasfers & Loan Proceeds	14	10	12	100	100.00
Total	LEPC	97,477	62,010	4,885	36,100	36,100.00
236-91-44221	Circuit Clerk Fees	4,214	3,770	3,922	4,000	4,000.00
Total	Fees & Charges	4,214	3,770	3,922	4,000	4,000.00
Total	Prosecuting Attorney Training	4,214	3,770	3,922	4,000	4,000.00
238-96-48152	Courthouse Beautification Receipts	434	1,000	424	0	0.00
Total	Other Revenue	434	1,000	424	0	0.00
Total	Courthouse Administration	434	1,000	424	0	0.00
239-91-44114 239-91-44211	Recorder of Deeds - Shelter for Victims Circuit Clerk Fees - Shelter for Victims	22,680 24,430	20,000 22,000	22,810 22,634	23,000 23,000	23,000.00 23,000.00
Total	Fees & Charges	47,110	42,000	45,444	46,000	46,000.00
239-96-48411	Donations - Shelter for Victims	0	0	917	800	800.00
Total	Other Revenue	0	0	917	800	800.00
239-95-49111	Bank Interest - Shelter for Victims Func	10	0	10	70	70.00
Total	Interest, Trasfers & Loan Proceeds	10	0	10	70	70.00


Account Number	2014 Actuals	2015 Budget	2015 Year End Est.	2016 Recommended	Detail	2016 Appropriated
223-39-911-59901 Transfer for RPI	0	0	0	135,000		135,000.00
Total Transfers	0	0	0	135,000		135,000.00
Total Transfers	0	0	0	135,000		135,000.00
Total 31st Judicial Circuit Surcharge	0	0	0	135,000		135,000.00
227-31-201-51102 Salary - Inmate Security Fund	51,709	7,745	5,163	0		0.00
227-31-201-51201 FICA - Inmate Security Fund	3,956	592	395	0		0.00
227-31-201-51211 LAGERS - Inmate Security Fund	3,130	496	330	0		0.00
227-31-201-51221 Group Insurance - Inmate Security Ft	6,471	834	556	0		0.00
227-31-201-51301 Worker's Compensation - Inmate Sec	1,288	200	233	256		0.00
Total Salary and Benefits	66,554	9,867	6,678	256		0.00
227-31-201-52202 Trustee Labor - Inmate Security Func	0	18,435	0	18,435		18,435.00
227-31-201-52213 Laundry Service - Inmate Security Fu	641	10,295	0	10,295		10,295.00
Total Contractual	641	28,730	0	28,730		28,730.00
227-31-201-53301 Training & Meetings-Inmate Security	8,547	20,000	6,486	20,000		20,000.00
227-31-201-53302 Prisoner Transfer - Inmate Security F	1,549	4,745	4,745	4,745		4,745.00
Total Training and Meetings	10,096	24,745	11,231	24,745		24,745.00
227-31-201-54401 Repair & Maintenance - Inmate Secu	18,361	20,000	20,000	20,000		20,000.00
Total Maintenance	18,361	20,000	20,000	20,000		20,000.00
227-31-201-55501 Supplies - Inmate Security Fund	9,109	15,000	15,000	15,000		15,000.00
227-31-201-55551 Janitorial & Cleaning Supplies	25,471	0	0	0		0.00
227-31-201-55563 Commissary Purchases Inmate Secu	1,781	0	0	0		0.00
227-31-201-55571 Bedding & Clothing - Inmate Security	17,337	0	0	0		34,580.00
227-31-201-55575 Indigent Supplies - Inmate Security F	8,177	21,000	7,550	21,000		21,000.00
227-31-201-55584 Admission/ID Supplies-Inmate Securi	13,994	12,000	6,221	12,000		12,000.00
227-31-201-55599 Other Supplies - Inmate Security Fun	15,867	5,000	6,978	5,000		5,000.00
Total Supplies	91,737	53,000	35,749	53,000		87,580.00
227-31-201-56611 Capital - Inmate Security Fund	7,239	0	157,962	0		0.00
Total Capital and Equipment	7,239	0	157,962	0		0.00
Total Sheriff	194,627	136,342	231,620	126,731		161,055.00
Total Inmate Security	194,627	136,342	231,620	126,731		161,055.00
232-41-431-52201 Contract Labor - LEPC	11,200	11,200	11,200	11,200		11,200.00
232-41-431-52414 Regional HAZMAT Planner - LEPC	20,627	18,000	11,667	8,000		8,000.00
232-41-431-52415 Exercises - LEPC	0	700	0	0		0.00


Account #	Account Title	2014 Actuals	2015 Budget	2015 Year End Est.	2016 Recommended	2016 Appropriated
Total	Shelter for Victims Fund	47,120	42,000	46,371	46,870	46,870.00
242-93-48316 242-96-48196	Sheriff Grant Receipts Sale of Surplus Property	212,609 2,382	159,315 0	119,277 19	161,500 0	172,629.05 0.00
Total	Other Revenue	214,991	159,315	119,297	161,500	172,629.05
Total	Sheriff's Federal Grants	214,991	159,315	119,297	161,500	172,629.05
243-96-48315	Sheriff DARE Receipts	15,379	16,000	7,183	16,000	16,000.00
Total	Other Revenue	15,379	16,000	7,183	16,000	16,000.00
Total	Sheriff DARE Project	15,379	16,000	7,183	16,000	16,000.00
245-96-48316	Sheriff K-9 Receipts	22,744	20,000	3,600	7,500	20,000.00
Total	Other Revenue	22,744	20,000	3,600	7,500	20,000.00
Total	K-9 Program	22,744	20,000	3,600	7,500	20,000.00
246-91-44221	Circuit Clerk Fees - Shf Training Fund	16,581	20,000	15,325	14,000	14,000.00
Total	Fees & Charges	16,581	20,000	15,325	14,000	14,000.00
Total	Sheriff Training	16,581	20,000	15,325	14,000	14,000.00
254-94-41103	Railroad & Utility - School Fund	2,712,627	2,677,000	2,737,592	2,710,000	2,710,000.00
254-94-41123 254-94-41126	Financial Inst. Tax - School Fund Interest on Financial Inst. Tax	296,027 95	305,000 0	574,261 95	300,000 0	300,000.00 0.00
Total	Taxes	3,008,748	2,982,000	3,311,947	3,010,000	3,010,000.00
254-91-44211	Circuit Clerk Fees	538,034	512,000	535,063	540,000	540,000.00
254-91-44218 254-91-44219	Civil Forfeitures - School Fund Penal Forfeitures-CAFA	20,862 500	66,000 2,000	10,540 0	20,000 2,000	20,000.00 2,000.00
254-91-44221	Civil Penalty - School Fund	50,855	39,000	12,370	35,000	35,000.00
Total	Fees & Charges	610,252	619,000	557,973	597,000	597,000.00
254-96-48146	Tax Sales Surplus Rev - School Fund	4,311		30,782	30,000	30,000.00
Total	Other Revenue	4,311		30,782	30,000	30,000.00
254-95-49111	Bank Interest - School Fund	211	200	245	2,000	2,000.00
Total	Interest, Trasfers & Loan Proceeds	211	200	245	2,000	2,000.00
Total	School Fund	3,623,521	3,601,200	3,900,947	3,639,000	3,639,000.00
255-92-45117	CDBG Land Use Planning Grant 14.22	81,251	0	0	0	0.00
Total	Federal Revenue	81,251	0	0	0	0.00
Total	Pass Thru	81,251	0	0	0	0.00

Account Number 232-41-431-52923 Special Projects - LEPC	<b>2014</b> Actuals 624	<b>2015</b> <i>Budget</i> 1,900	<b>2015</b> Year End Est. 519	<b>2016</b> <i>Recommended</i> 1,700	Detail	<b>2016</b> Appropriated 1,700.00
Total Contractual	32,450	31,800	23,386	20,900		20,900.00
232-41-431-53301 Training - LEPC	28,880	33,550	16,834	9,070		9,070.00
232-41-431-53302 Training & Registrations - LEPC	96	1,500	600	1,300		1,300.00
Total Training and Meetings	28,975	35,050	17,434	10,370		10,370.00
232-41-431-55501 Office Supplies - LEPC	279	1,250	225	3,230		3,230.00
232-41-431-55502 Education & Media - LEPC	630	900	4,142	1,000		1,000.00
232-41-431-55515 Externally Printed Material - LEPC	0	0	207	0		0.00
232-41-431-55541 Legal Bid Ads - LEPC	97	100	96	100		100.00
Total Supplies	1,006	2,250	4,670	4,330		4,330.00
232-41-431-56611 Equipment - LEPC	0	0	3,444	0		0.00
232-41-431-56613 Computer Software - LEPC	0	100	0	500		500.00
Total Capital and Equipment	0	100	3,444	500		500.00
Total Emergency Mgmt	62,431	69,200	48,934	36,100		36,100.00
Total LEPC	62,431	69,200	48,934	36,100		36,100.00
236-23-182-52204 MOPS Training Fund Distribution	0	2,000	0	0		0.00
Total Contractual	0	2,000	0	0		0.00
236-23-182-53301 Training & Meetings - PA Training	0	4,000	4,000	4,000		4,000.00
Total Training and Meetings	0	4,000	4,000	4,000		4,000.00
Total Pros. Atty Special Proj	0	6,000	4,000	4,000		4,000.00
Total Prosecuting Attorney Training	0	6,000	4,000	4,000		4,000.00
238-11-321-58899 Courthouse Administration	910	1,000	455	0		0.00
Total Grants	910	1,000	455	0		0.00
Total Recorder	910	1,000	455	0		0.00
Total Courthouse Administration	910	1,000	455	0		0.00
239-14-531-58899 Family Violence Center	43,010	42,000	42,000	48,000		48,000.00
Total Grants	43,010	42,000	42,000	48,000		48,000.00
Total Contracts	43,010	42,000	42,000	48,000		48,000.00
Total Shelter for Victims Fund	43,010	42,000	42,000	48,000		48,000.00
242-31-202-51102 Salary - Sheriff Federal Grants	59,898	56,261	58,960	58,721		60,482.23
242-31-202-51115 Salary - Grant Overtime	7,219	3,253	14,805	6,670		6,670.00
242-31-202-51117 Salary - Holiday Pay	2,929	3,136	3,042	3,136		3,136.00
242-31-202-51119 Salary - DSSSF	2,093	1,047	2,125	2,093		2,093.00
242-31-202-51201 FICA - Sheriff Federal Grants	5,394	4,365	5,979	4,652		5,697.27

Account Number	2014 Actuals	2015 Budget	2015 Year End Est.	2016 Recommended	Detail	2016 Appropriated
242-31-202-51211 LAGERS - Sheriff Federal Grants	6,339	4,413	5,906	3,747		4,680.65
242-31-202-51221 Group Insurance - Sheriff Federal Gr	12,317	12,266	11,724	12,835		12,835.31
242-31-202-51301 Worker's Compensation-Sheriff Fed	2,567	1,954	1,919	1,651		2,034.59
Total Salary and Benefits	98,756	86,695	104,461	93,505		97,629.05
242-31-202-53301 Training & Meetings - Sheriff Fed Gra	5,315	0	1,139	0		0.00
Total Training and Meetings	5,315	0	1,139	0		0.00
242-31-202-55599 Other Supplies - Sheriff Grants	1,419	25,000	1,583	17,995		25,000.00
Total Supplies	1,419	25,000	1,583	17,995		25,000.00
242-31-202-56611 Equipment - Sheriff Grants	82,364	50,000	58,252	50,000		50,000.00
Total Capital and Equipment	82,364	50,000	58,252	50,000		50,000.00
Total Sheriff Special Proj	187,854	161,695	165,435	161,500		172,629.05
Total Sheriff's Federal Grants	187,854	161,695	165,435	161,500		172,629.05
243-31-201-55588 K-9 Program Expense	0	10,000	0	10,000		0.00
Total Supplies	0	10,000	0	10,000		0.00
Total Sheriff	0	10,000	0	10,000		0.00
243-31-202-53301 Training & Meetings - DARE	175	500	848	500		500.00
243-31-202-53325 Vehicle Maintenance - DARE	81	500	19	150		150.00
Total Training and Meetings	256	1,000	868	650		650.00
243-31-202-55599 Other Supplies - DARE	2,127	5,000	2,708	5,000		5,000.00
Total Supplies	2,127	5,000	2,708	5,000		5,000.00
243-31-202-58999 Community Awareness - DARE Total Grants	866 <b>866</b>	0 <b>0</b>	639 <b>639</b>	350 <b>350</b>		350.00 <b>350.00</b>
Total Sheriff Special Proj	3,250	6,000	4,215	6,000		6,000.00
Total Sheriff DARE Project	3,250	16,000	4,215	16,000		6,000.00
245-31-202-53301 K-9 Training	0	10,000	10,000	10,000		10,000.00
Total Training and Meetings	0	10,000	10,000	10,000		10,000.00
245-31-202-55588 K-9 Program Expense	2,202	10,000	10,000	10,000		10,000.00
Total Supplies	2,202	10,000	10,000	10,000		10,000.00
Total Sheriff Special Proj	2,202	20,000	20,000	20,000		20,000.00
Total K-9 Program	2,202	20,000	20,000	20,000		20,000.00
246-31-202-53301 Training & Meetings - Shf Training Ft	25,865	20,000	21,060	14,000		14,000.00
Total Training and Meetings	25,865	20,000	21,060	14,000		14,000.00
Total Sheriff Training	25,865	20,000	21,060	14,000		14,000.00
Total Sheriff Special Proj	25,865	20,000	21,060	14,000		14,000.00

Account Number	2014 Actuals	2015 Budget	2015 Year End Est.	2016 Recommended	Detail	2016 Appropriated
254-85-302-57781 Distributions - School Fund	3,451,867	3,601,200	3,657,776	3,639,000		3,639,000.00
Total Other	3,451,867	3,601,200	3,657,776	3,639,000		3,639,000.00
Total School Fund	3,451,867	3,601,200	3,657,776	3,639,000		3,639,000.00
Total School Fund	3,451,867	3,601,200	3,657,776	3,639,000		3,639,000.00
255-12-541-58117 CDBG Land Use Planning Grant 14.2	81,251	0	873	0		0.00
Total Grants	81,251	0	873	0		0.00
Total Community Services	81,251	0	873	0		0.00
Total Pass Thru	81,251	0	873	0		0.00





Account # 301-94-41611 301-94-41612	Account Title NID Assessment - Jamestown NID Assessment - Wilson Creek	2014 Actuals 50,085 83,672	2015 Budget 50,591 254,192	2015 Year End Est. 1,201,292 159,667	2016 Recommended 51,447 254,100	2016 Appropriated 51,447.00 254,100.00
Total	Taxes	133,757	304,783	1,360,959	305,547	305,547.00
301-91-48121 301-96-48412	Lease Payments - CBBF Energy Savings from GR	100,950 124,995	38,000 128,995	37,973 120,245	0 132,946	0.00 132,946.00
Total	Other Revenue	225,945	166,995	158,218	132,946	132,946.00
301-95-49112 301-96-49100	Interest on Investments - Bond Fund Transfers from Other Funds	46,672 1,810,428	0 2,549,649	357,932 2,549,649	0 3,757,951	0.00 3,757,951.30
Total	Interest, Trasfers & Loan Proceeds	1,857,100	2,549,649	2,907,581	3,757,951	3,757,951.30
Total	Bond	2,216,802	3,021,427	4,426,758	4,196,444	4,196,444.30

Account Number	2014 Actuals	2015 Budget	2015 Year End Est.	2016 Recommended	Detail	2016 Appropriated
301-81-641-57791 Principal - Courts Building	570,000	34,500	280,000	0		0.00
301-81-641-57792 Interest - Courts Building	12,700	3,500	3,500	0		0.00
301-81-641-57793 Trustee Fees - Courts Building	2,500	0	0	0		0.00
Total Other	585,200	38,000	283,500	0		0.00
Total Courts Building	585,200	38,000	283,500	0		0.00
301-81-642-57791 Principal - PSC	470,000	480,000	480,000	1,225,000		1,225,000.00
301-81-642-57792 Interest - PSC	789,648	553,582	602,730	718,675		718,674.88
301-81-642-57793 Trustee Fees - PSC	2,000	2,000	6,000	4,000		4,000.00
Total Other	1,261,648	1,035,582	1,088,730	1,947,675		1,947,674.88
301-81-642-59901 Transfer from PSC to Other Funds	1,607,228	0	0	0		0.00
Total Transfers	1,607,228	0	0	0		0.00
Total Public Service Center Bond	2,868,875	1,035,582	1,088,730	1,947,675		1,947,674.88
301-81-643-56631 Improvements - Jamestown NID	0	0	12,600	41,927		41,927.30
Total Capital and Equipment	0	0	12,600	41,927		41,927.30
301-81-643-57791 Principal - Jamestown NID	535,000	540,000	540,000	550,000		550,000.00
301-81-643-57792 Interest - Jamestown NID	538,348	528,175	528,175	517,325		517,325.00
301-81-643-57793 Trustee Fees - Jamestown NID	3,000	3,000	6,000	3,000		3,000.00
Total Other	1,076,348	1,071,175	1,074,175	1,070,325		1,070,325.00
Total Jamestown NID	1,076,348	1,071,175	1,086,775	1,112,252		1,112,252.30
301-81-644-57791 Principal - Wilson Creek NID	125,000	125,000	125,000	130,000		130,000.00
301-81-644-57792 Interest - Wilson Creek NID	129,150	126,650	126,650	124,100		124,100.00
Total Other	254,150	251,650	251,650	254,100		254,100.00
Total Wilson Creek NID	254,150	251,650	251,650	254,100		254,100.00
301-81-648-57791 Principal - Energy Performance	105,000	110,000	110,000	115,000		115,000.00
301-81-648-57792 Interest - Energy Performance	18,012	16,995	16,995	15,846		15,846.34
301-81-648-57793 Trustee Fees - Energy Performance	2,000	2,000	2,000	2,000		2,000.00
Total Other	125,012	128,995	128,995	132,846		132,846.34
Total Energy Performance Bond	125,012	128,995	128,995	132,846		132,846.34

Account Number	2014 Actuals	2015 Budget	2015 Year End Est. F	2016 Recommended	Detail	2016 Appropriated
301-81-649-57791 Principal - Dan Kinney	395,000	405,000	405,000	415,000		415,000.00
301-81-649-57792 Interest - Dan Kinney	229,026	219,151	219,151	207,001		207,001.26
301-81-649-57793 Trustee Fees - Dan Kinney	0	2,500	4,500	2,500		2,500.00
Total Other	624,026	626,651	628,651	624,501		624,501.26
Total Dan Kinney Park	624,026	626,651	628,651	624,501		624,501.26
Total Bond	5,533,611	3,152,053	3,468,301	4,071,375		4,071,374.78

# Developmentally Disabled Board Fund





## GREENE COUNTY, MISSOURI 2016 BUDGET Developmentally Disabled Fund

### Revenues

DESCRIPTION	2015 Estimate	2015 Estimate	2016 Request	2016 Recommend	2016 Projected
Property Tax	2,069,397	2,069,397	2,169,109	2,169,109	2,169,109.03
Other Revenue	18,000	18,000	18,000	18,000	18,000.00
TOTAL REVENUE:	2,087,397	2,087,397	2,187,109	2,187,109	2,187,109.03

### **EXPENDITURES AND APPROPRIATIONS**

Description	2015 Budget	2015 Estimate	2016 Request	2016 Recomm	2016 Approp
Grants Awarded	2,289,851	2,289,851	2,187,109	2,187,109	2,187,109.03
TOTAL	2,289,851	2,289,851	2,187,109	2,187,109	2,187,109.03

# Springfield-Greene County Library Fund





## GREENE COUNTY, MISSOURI 2016 BUDGET

### Springfield-Greene County Library District

### REVENUES

DESCRIPTION	2015	2015	2016	2016	2016
Taxes	12,002,763	12,002,763	12,197,673	12,197,673	12,197,673.05
Other Revenue	1,245,075	1,247,619	1,112,358	1,112,358	1,112,358.39
TOTAL REVENUE:	13,247,838	13,250,382	13,310,031	13,310,031	13,310,031.44

#### **OPERATIONS**

### **EXPENDITURES AND APPROPRIATIONS**

	2015	2015	2016	2016	2016
Description	Budget	Estimate	Request	Recomm	Approp
Personnel	8,421,312	8,426,276	8,577,773	8,577,773	8,577,773.00
Library Collections	2,351,586	2,354,086	2,116,327	2,116,327	2,116,327.00
<b>Operations/Maintenance</b>	691,136	742,853	381,043	381,043	381,043.46
Charges/Services	2,636,732	2,616,247	2,434,887	2,434,887	2,434,887.08
Less E-rate Reimbursemt	0	0	-200,000	-200,000	-200,000.00
TOTAL	14,100,766	14,139,462	13,310,031	13,310,031	13,310,030.54

### CAPITAL OUTLAY

### **EXPENDITURES AND APPROPRIATIONS**


	2015	2015	2016	2016	2016
Description	Budget	Estimate	Request	Recomm	Approp
Furniture/Equipment	87,350	112,073	0	0	0.00
Library Center Intersection					
Computer Equipment	187,500	200,100	42,854	42,854	42,854.00
One-Time Expenditures	0	0	845,371	845,371	845,371.00
Property Acquisition					
Notes Payable (TAN)					
Debt Service Payment	379,360	379,360	378,255	378,255	378,255.00
Motor Vehicles					
TOTAL	654,210	691,533	1,266,480	1,266,480	1,266,480.00

#### SUMMARY

### **EXPENDITURES AND APPROPRIATIONS**

	2015	2015	2016	2016	2016
Description	Budget	Estimate	Request	Recomm	Approp
Operations	14,100,766	14,139,462	13,310,031	13,310,031	13,310,030.54
Capital Outlay	654210	691533	1266480	1266480	1,266,480.00
TOTAL	14,754,976	14,830,995	14,576,511	14,576,511	14,576,510.54

# Discretionary Funds Various Funds





<b>Account #</b> 222-91-44511	Account Title Drug Court Fees	<b>2014</b> Actuals 562,357	<b>2015</b> Budget 425,000		2016 Recommended 525,000	2016 Appropriated 525,000.00
Total	Fees & Charges	562,357	425,000	565,027	525,000	525,000.00
222-92-45221	SAMHSA-TIGeRS Grant Receipts	112,734	0	111,059	110,000	110,000.00
Total	Federal Revenue	112,734	0	111,059	110,000	110,000.00
222-95-49111	Bank Interest - Drug Court	128	50	142	980	980.00
Total	Interest, Trasfers & Loan Proceeds	128	50	142	980	980.00
Total	Drug Court Fund	675,219	425,050	676,228	635,980	635,980.00
224-91-44221	Garnishment Surcharge - Circuit Clerk	0	0	48,961	60,000	60,000.00
Total	Fees & Charges	0	0	48,961	60,000	60,000.00
224-95-48101	Copy Revenue - Cir Crt Office Fund	15,402	12,000	-3,254	13,000	13,000.00
Total	Other Revenue	15,402	12,000	-3,254	13,000	13,000.00
224-95-49111 224-95-49112	Bank Interest - Circuit Crt Office Fund Bank Interest-Circuit Clk Garnishment	8,430 0	23,000 0	4,677 36	10,000 100	10,000.00 100.00
Total	Interest, Trasfers & Loan Proceeds	8,430	23,000	4,713	10,100	10,100.00
Total	Circuit Court Office	23,832	35,000	50,420	83,100	83,100.00
228-96-48211	Juvenile Incentive Receipts	610	0	7,500	2,000	2,000.00
Total	Other Revenue	610	0	7,500	2,000	2,000.00
Total	Juvenile Incentive	610	0	7,500	2,000	2,000.00
229-91-48219	FDTC-Client Fees	56,217	0	55,531	56,000	56,000.00
Total	Other Revenue	56,217	0	55,531	56,000	56,000.00
229-95-49111	Bank Interest - FDTC	15	10	28	180	180.00
Total	Interest, Trasfers & Loan Proceeds	15	10	28	180	180.00
Total	Family Dependency Treatment	56,232	10	55,560	56,180	56,180.00
233-96-48152	Collector Penalty Receipts	355,623	380,000	351,975	355,000	355,000.00
Total	Other Revenue	355,623	380,000	351,975	355,000	355,000.00
233-95-49111	Bank Interest - Collect Tax Maint Fund	165	100	127	850	850.00
Total	Interest, Trasfers & Loan Proceeds	165	100	127	850	850.00
Total	Collector Tax Maintenance	355,788	380,100	352,102	355,850	355,850.00
234-91-44231	Prosecuting Attorney Restitution Fees	6,757	0	10,286	12,000	12,000.00
Total	Fees & Charges	6,757	0	10,286	12,000	12,000.00
234-91-48236	Prosecuting Attorney Bad Check Fees	0	68,590	60,386	65,000	65,000.00

Account #	Account Title	2014 Actuals	2015 Budget	2015 Year End Est.	2016 Recommended	2016 Appropriated
Total	Other Revenue	0	68,590	60,386	65,000	65,000.00
234-95-49111	Bank Interest-PA Adm Handling Cost F	0	15	43	300	300.00
Total	Interest, Trasfers & Loan Proceeds	0	15	43	300	300.00
Total	PA Administrative Handling Cost	6,757	68,605	70,714	77,300	77,300.00
235-91-48231	PA Delinquent Tax Fees-State of MO	40,709	50,962	34,489	37,500	37,500.00
Total	Other Revenue	40,709	50,962	34,489	37,500	37,500.00
235-95-49111	Bank Interest - PA Delinquent Tax Fun	19	10	25	170	170.00
Total	Interest, Trasfers & Loan Proceeds	19	10	25	170	170.00
Total	Prosecuting Attorney Delinquent Ta:	40,729	50,972	34,514	37,670	37,670.00
237-91-48152 237-91-48153	Recorders User Receipts Recorder's User Daily Receipts	142,940 189	163,569 0	143,762 151,462	160,000 0	160,000.00 0.00
Total	Other Revenue	143,129	163,569	295,224	160,000	160,000.00
237-95-49111 237-95-49112	Bank Interest - Recorder Investment Interest	21 5,365	35 3,500	22 2,911	1,600 6,000	1,600.00 6,000.00
Total	Interest, Trasfers & Loan Proceeds	5,385	3,535	2,933	7,600	7,600.00
Total	Recorder's User	148,514	167,104	298,157	167,600	167,600.00
241-96-48199 241-96-48354	Other Misc - Shf Fee Fund Sheriff Fee Fund Receipt	4,175 50,000	1,500 95,000	803 50,383	0 50,000	0.00 50,000.00
Total	Other Revenue	54,175	96,500	51,186	50,000	50,000.00
Total	Sheriff Fee Fund	54,175	96,500	51,186	50,000	50,000.00
244-96-48196 244-96-48313	Sale of Surplus Property Justice Department	2,706 55,265	1,804 60,000	5,309 43,044	0 55,000	0.00 55,000.00
244-96-48314	Justice Department-Other	19,400	15,895	7,333	15,000	15,000.00
Total	Other Revenue	77,371	77,699	55,686	70,000	70,000.00
244-96-49111	Bank Interest - Shf Justic Forfeiture	5	5	9	50	50.00
Total	Interest, Trasfers & Loan Proceeds	5	5	9	50	50.00
Total	Sheriff Justice Forfeiture	77,376	77,704	55,695	70,050	70,050.00
247-92-48351 247-96-48352	POST Commission-Dept of Public Safe POST Commission-Other	7,351 0	4,303 2,333	7,553 0	7,500 0	7,500.00 0.00
Total	Other Revenue	7,351	6,636	7,553	7,500	7,500.00
Total	POST	7,351	6,636	7,553	7,500	7,500.00
248-91-48356 248-96-48199	Sheriff's Revolving Receipts Other Revenue - Revolving Fund	306,579 1,795	333,260	358,678 0	350,000 0	350,000.00 0.00

<b>Account #</b> 248-96-48357	Account Title Sheriff's Revolving-Instructor Fee	<b>2014</b> Actuals 410	2015 Budget 0	<b>2015</b> Year End Est. 450	2016 Recommended 500	<b>2016</b> Appropriated 500.00
Total	Other Revenue	308,783	333,260	359,128	350,500	350,500.00
248-95-49111	Bank Interest - Shf Revolving	53	35	63	420	420.00
Total	Interest, Trasfers & Loan Proceeds	53	35	63	420	420.00
Total	Sheriff Revolving	308,836	333,295	359,190	350,920	350,920.00
249-91-48127	Election Expenses	683,636	0	210,724	1,000,000	1,155,045.23
Total	Other Revenue	683,636	0	210,724	1,000,000	1,155,045.23
Total	Special Election	683,636	0	210,724	1,000,000	1,155,045.23
251-92-46513	MO - Elections Administration Efficienc	1,116		0	0	0.00
Total	State Revenue	1,116		0	0	0.00
251-91-48127	Election Services Receipts	81,781	104,468	54,737	200,000	200,000.00
Total	Other Revenue	81,781	104,468	54,737	200,000	200,000.00
251-91-49111	Bank Interest - Election Services	80	40	81	580	580.00
Total	Interest, Trasfers & Loan Proceeds	80	40	81	580	580.00
Total	Election Services	82,976	104,508	54,818	200,580	200,580.00

Account Number	2014 Actuals	2015 Budget	2015 Year End Est.	2016 Recommended	Detail	2016 Appropriated
222-21-101-52201 Contract Services - Drug Court	76,334	70,000	56,748	70,000		70,000.00
222-21-101-52202 Drug Testing-SATOP - Drug Court	154,667	143,500	143,500	143,500		143,500.00
222-21-101-52203 Incentive Program - Drug Court	12,645	5,000	4,991	5,000		5,000.00
222-21-101-52204 Wraparound - Drug Court	9,397	5,000	9,554	5,000		5,000.00
222-21-101-52205 Treatment - Drug Court	244,001	190,000	211,522	190,000		190,000.00
Total Contractual	497,044	413,500	426,315	413,500		413,500.00
222-21-101-53301 Training & Meetings - Drug Court	12,809	10,000	40,845	10,000		10,000.00
Total Training and Meetings	12,809	10,000	40,845	10,000		10,000.00
222-21-101-55501 Office Supplies - Drug Court	1,161	1,500	1,500	1,500		1,500.00
Total Supplies	1,161	1,500	1,500	1,500		1,500.00
Total Circuit Courts	511,015	425,000	468,659	425,000		425,000.00
222-21-103-52201 Contractual SAMHSA-TIGeRS	80,919	0	0	0		0.00
Total Contractual	80,919	0	0	0		0.00
222-21-103-53301 Training & Meetings SAMHSA-TIGeR	26,653	0	0	0		0.00
Total Training and Meetings	26,653	0	0	0		0.00
222-21-103-55501 Office Supplies SAMHSA-TIGeRS	-581	0	0	0		0.00
222-21-103-55599 Other Supplies SAMHSA-TIGeRS	4,444	0	0	0		0.00
Total Supplies	3,863	0	0	0		0.00
Total Probate Court	111,435	0	0	0		0.00
Total Drug Court Fund	622,450	425,000	468,659	425,000		425,000.00
224-21-101-52201 Contract Labor - Circuit Court Off.	0	5,000	0	0		0.00
Total Contractual	0	5,000	0	0		0.00
224-21-101-53301 Training & Meetings - Circuit Court Of	2,737	7,000	2,169	6,000		6,000.00
Total Training and Meetings	2,737	7,000	2,169	6,000		6,000.00
224-21-101-54401 Equip.Repair - Circuit Court Off.	4,129	7,000	2,724	1,500		1,500.00
Total Maintenance	4,129	7,000	2,724	1,500		1,500.00
224-21-101-55501 Office Supplies - Circuit Court Off.	11,682	11,000	11,000	4,000		4,000.00
Total Supplies	11,682	11,000	11,000	4,000		4,000.00

Account Number	2014 Actuals	2015 Budget	2015 Year End Est.	2016 Recommended	Detail	2016 Appropriated
224-21-101-56611 Equipment - Circuit Court Off.	5,885	5,000	5,000	5,000		5,000.00
Total Capital and Equipment	5,885	5,000	5,000	5,000		5,000.00
Total Circuit Courts	24,432	35,000	20,893	16,500		16,500.00
Total Circuit Court Office	24,432	35,000	20,893	16,500		16,500.00
228-22-108-52203 Juvenile Incentive Program	1,060	0	1,703	0		0.00
Total Contractual	1,060	0	1,703	0		0.00
Total Juvenile Grants	1,060	0	1,703	0		0.00
Total Juvenile Incentive	1,060	0	1,703	0		0.00
233-11-261-51102 Salary - Collector Tax Maintenance Fi Position Budgets	2,394	82,760	33,896	84,942		80,338.66
8006-003 TAX COLLECTION SPECIALIST I 8010-001 TAX COLLECTION SPECIALIST II 8016-001 TAX COLLECTION SPECIALIST I	v				22,364.68 24,134.24 33,839.74	
233-11-261-51201 FICA - Collector Tax Maintenance Fu	183	6,324	2,473	6,498		6,145.91
233-11-261-51211 LAGERS - Collector Tax Maintenance	184	5,297	2,075	2,993		2,901.80
233-11-261-51221 Group Insurance - Collector Tax Main	523	13,590	6,437	12,399		17,885.13
233-11-261-51301 Worker's Comp - Collector Tax Maint	82	93	128	135		127.73
Total Salary and Benefits	3,365	108,064	45,008	106,968		107,399.23
233-11-261-52201 Contract Labor - Collector Tax Maint	111,301	0	17,496	159,595		159,595.00
233-11-261-52263 Professional Services - Collector Tax Line Item Detail	375	10,000	104	10,000		10,000.00
Professional Services					10,000.00	
Total Contractual	111,676	10,000	17,600	169,595		169,595.00
233-11-261-53301 Travel & Meetings - Col Tax Maint. Line Item Detail	936	0	1,071	1,500		1,500.00
Annual Collector's seminar; 2016 both Collecto	or and Chief				1,500.00	
Total Training and Meetings	936	0	1,071	1,500		1,500.00
233-11-261-54401 Repair & Maintenance - Collector Tax Line Item Detail	183	10,000	6,399	10,000		10,000.00
Equip. Repair/Maint. updates on our computers	3.				10,000.00	
233-11-261-54407 Employee Background Check- Collec	0	1,000	172	1,000	the latter of the second	1,000.00
Background Checks on Contract Labor					1,000.00	
Total Maintenance	183	11,000	6,571	11,000		11,000.00

Account Number	2014 Actuals	2015 Budget	2015 Year End Est.	2016 Recommended	Detail	2016 Appropriated
233-11-261-55501 Office Supplies - Collector Tax	32	5,000	2,062	5,000		5,000.00
Line Item Detail If we go over budget in our general fund, our t	ax maint. fund	s covers.			5,000.00	
233-11-261-55531 Advertising - Collector Tax	0	2,000	2,000	2,000		2,000.00
Line Item Detail Advertising - Collector Tax Overflow					2,000.00	
233-11-261-55599 Other Expense-Tax Maintenance Fun	557	0	0	0		0.00
Total Supplies	589	7,000	4,062	7,000		7,000.00
233-11-261-56611 Office Equipment - Collector Tax Line Item Detail	0	40,000	9,262	40,000		40,000.00
Tax Maint fund covers alot of our office equipr	nent.				40,000.00	
233-11-261-56612 Computer Hardware Equip Collector Line Item Detail	3,943	50,000	1,645	50,000		50,000.00
Computer Hardware Equip					50,000.00	
233-11-261-56613 Computer Software - Collector Tax Line Item Detail	1,831	50,000	1,424	50,000		50,000.00
Computer Software					50,000.00	
Total Capital and Equipment	5,774	140,000	12,331	140,000		140,000.00
233-11-261-59908 Transfer to Other Funds - Collector Ta	304,546	300,000	273,908	85,995		130,000.00
Total Transfers	304,546	300,000	273,908	85,995		130,000.00
Total Collector	427,069	576,064	360,551	522,058		566,494.23
Total Collector Tax Maintenance	427,069	576,064	360,551	522,058		566,494.23
234-23-182-51102 Salary - PA Adm Handling Cost Fund	0	20,260	15,445	0		0.00
234-23-182-51111 Salary - Part-Time, PA Adm Handling Line Item Detail	0	0	0	17,835		18,401.00
Request beyond current EDEN amount Position Budgets	C				565.54	
7010-501 SECRETARY I, PT 7098-501 RULE 13 INTERN					9,840.46 7,995.00	
234-23-182-51201 FICA - PA Adm Handling Cost Fund	0	1,550	1,182	1,364		1,407.00
234-23-182-51211 LAGERS - PA Adm Handling Cost Fu	0	1,560	0	0		0.00
234-23-182-51301 Worker's Comp - PA Adm Handling C	0	8	34	31		50.00
Total Salary and Benefits	0	23,378	16,661	19,231		19,858.00
234-23-182-52201 Contract Labor - PA Adm Handling Co	6,392	0	2,999	0		0.00
234-23-182-52202 Drug Testing - PA Adm Handling Cos Line Item Detail	0	1,000	500	500	104.000	500.00
Based on 2015					500.00	
234-23-182-52258 Witness Expense-PA Adm Handling (	4,707	3,000	0	0		0.00

Account Number	2014 Actuals	2015 Budget	2015 Year End Est.	2016 Recommended	Detail	2016 Appropriated
234-23-182-52259 Depositions&Transcripts-PA Adm Hai	3,116	0	0	0		0.00
Total Contractual	14,215	4,000	3,499	500		500.00
234-23-182-53301 Training & Meetings-PA Adm Handlin	2,493	10,000	7,352	10,000		10,000.00
Total Training and Meetings	2,493	10,000	7,352	10,000		10,000.00
234-23-182-54401 Equipment Maint-PA Adm Handling C Line Item Detail	1,479	1,500	320	14,500		14,500.00
Microsoft Office 365 transition from Lotus Not historical amount budgeted for unexpected eq		ses			13,000.00 1,500.00	
Total Maintenance	1,479	1,500	320	14,500		14,500.00
234-23-182-55501 Office Supplies-PA Adm Handling Co Line Item Detail	3,981	3,000	8,449	3,000		3,000.00
For office supplies above GR appropriation					3,000.00	
Total Supplies	3,981	3,000	8,449	3,000		3,000.00
234-23-182-56611 Equipment - PA Adm Handling Cost F	1,437	0	873	0		0.00
Total Capital and Equipment	1,437	0	873	0		0.00
234-23-182-58899 Community Outreach-PA Adm Handli Line Item Detail Victim Center Breakfast	900	1,500	908	900	400.00	900.00
Safe And Sober					500.00	
Total Grants	900	1,500	908	900		900.00
Total Pros. Atty Special Proj	24,505	43,378	38,062	48,131		48,758.00
Total PA Administrative Handling Cost	24,505	43,378	38,062	48,131		48,758.00
235-23-182-52201 Contract labor - PA Delinquent Tax Line Item Detail	7,495	10,000	448	10,000		10,000.00
Cover maternity and medical leaves not cover	ed in GR budge	et			10,000.00	
235-23-182-52259 Depositions & Trans PA Delinquent	334	0	0	0		0.00
Total Contractual	7,829	10,000	448	10,000		10,000.00
235-23-182-53301 Training & Meetings - PA Delinquent	10,898	15,000	5,570	10,000		10,000.00
for specialized and in house training					10,000.00	
235-23-182-53306 Dues & Subscriptions - PA Delinquen Line Item Detail	4,989	5,245	10,000	6,103		6,103.00
Springfield Metropolitan Bar Dues (34 * \$75) Christian County Bar Dues MAPA Dues PA, APAs and investigators if not Other necessary dues	covered in GR	and LEST bi	udgets		2,550.00 80.00 2,973.00 500.00	
Total Training and Meetings	15,887	20,245	15,570	16,103		16,103.00


Account Number 235-23-182-54401 Maintenance - PA Delinquent Tax	<b>2014</b> Actuals 0	<b>2015</b> <i>Budget</i> 3,000	<b>2015</b> <b>Year End Est</b> . 0	<b>2016</b> Recommended 0	Detail	2016 Appropriated 0.00
Total Maintenance	0	3,000	0	0		0.00
235-23-182-55501 Office Supplies - PA Delinquent Tax <u>Line Item Detail</u> historical budgeted amount	1,681	2,000	750	2,000	2,000.00	2,000.00
Total Supplies	1,681	2,000	750	2,000		2,000.00
235-23-182-56611 Misc Equipment - PA Delinquent Tax	0	10,000	0	0		0.00
Total Capital and Equipment	0	10,000	0	0		0.00
235-23-182-58899 Community Outreach - PA Delinquent <u>Line Item Detail</u> Victim Center grant to fund Kids Court	0	3,900	3,900	3,900	3,900.00	3,900.00
Total Grants	0	3,900	3,900	3,900	0,000.00	3,900.00
Total Pros. Atty Special Proj	25,397	49,145	20,668	32,003		32,003.00
Total Prosecuting Attorney Delinquent Tax	25,397	49,145	20,668	32,003		32,003.00
237-11-321-52201 Contract Services - Recorder	0	10,000	0	10,000		10,000.00
237-11-321-52225 Telephone - Recorder	531	500	650	600		600.00
237-11-321-52257 Legal Counsel - Recorder	421	2,500	2,495	500		500.00
Total Contractual	952	13,000	3,145	11,100		11,100.00
237-11-321-53301 Training & Meetings - Recorder	5,251	10,000	4,854	10,000		10,000.00
237-11-321-53306 Dues & Subscriptions - Recorder	18,805	500	195	500		500.00
Total Training and Meetings	24,056	10,500	5,049	10,500		10,500.00
237-11-321-54401 Equipment Repair/Maint Recorder	2,535	20,000	1,150	20,000		20,000.00
237-11-321-54402 Software License/Maint Recorder	7,356	25,000	3,996	25,000		25,000.00
Total Maintenance	9,891	45,000	5,146	45,000		45,000.00
237-11-321-55501 Office Supplies - Recorder	5,989	18,000	11,663	18,000		18,000.00
237-11-321-55541 Legal Notices - Recorder	0	300	22	300		300.00
Total Supplies	5,989	18,300	11,685	18,300		18,300.00
237-11-321-56611 Office Equipment - Recorder Line Item Detail Replace cubicles and chairs	261	5,000	3,407	10,000	10,000.00	10,000.00
237-11-321-56612 Computer Equipment - Recorder	118,359	20,000	14,023	20,000	10,000.00	20,000.00

Account Number	2014 Actuals	2015 Budget	2015 Year End Est.	2016 Recommended	2016 Detail Appropriated
237-11-321-56621 Improvements - Recorder Line Item Detail	0	30,000	14,927	30,000	30,000.00
Infill for IS Server room at PSC (pending from	n 2015)				30,000.00
Total Capital and Equipment	118,620	55,000	32,357	60,000	60,000.00
237-11-321-57731 Microfilming - Recorder	2,010	1,000	0	0	0.00
Total Other	2,010	1,000	0	0	0.00
Total Recorder	161,518	142,800	57,382	144,900	144,900.00
Total Recorder's User	161,518	142,800	57,382	144,900	144,900.00
241-31-202-52224 Storage Facility Cost - Sheriff Fee	1,019	1,000	1,010	1,010	1,500.00
241-31-202-52225 Telephone - Sheriff Fee	0	45,000	45,000	40,990	0.00
Total Contractual	1,019	46,000	46,010	42,000	1,500.00
241-31-202-53301 Training & Meetings - Sheriff Fee	16,272	5,000	4,188	0	5,000.00
Total Training and Meetings	16,272	5,000	4,188	0	5,000.00
241-31-202-54401 Equip.Repair/Maint Sheriff Fee	12,444	14,500	18,880	8,000	0.00
Total Maintenance	12,444	14,500	18,880	8,000	0.00
241-31-202-55502 Office Supplies - Sheriff Fee	39	500	500	0	0.00
241-31-202-55599 Other Supplies - Sheriff Fee	12,267	3,000	4,378	0	6,000.00
Total Supplies	12,306	3,500	4,878	0	6,000.00
241-31-202-56611 Equipment - Sheriff Fee	1,106	20,000	0	0	30,000.00
Total Capital and Equipment	1,106	20,000	0	0	30,000.00
241-31-202-58899 Community Outreach - Sheriff Fee	11,449	7,500	7,952	0	7,500.00
Total Grants	11,449	7,500	7,952	0	7,500.00
Total Sheriff Special Proj	54,597	96,500	81,908	50,000	50,000.00
Total Sheriff Fee Fund	54,597	96,500	81,908	50,000	50,000.00
244-31-202-52225 Telephone - Sheriff Justice Forfeiture	48,259	0	150	0	0.00
Total Contractual	48,259	0	150	0	0.00
244-31-202-53301 Training & Meetings-Forfeiture Fund	7,826	10,000	10,000	10,000	10,000.00
Total Training and Meetings	7,826	10,000	10,000	10,000	10,000.00

Account Number	2014 Actuals	2015 Budget	2015 Year End Est.	2016 Recommended	Detail	2016 Appropriated
244-31-202-54401 Maintenance-Sheriff Justice Forfeiture	82	0	12,567	0		0.00
Total Maintenance	82	0	12,567	0		0.00
244-31-202-55599 Other Supplies - Sheriff Justice Forfei	10,704	5,000	5,000	5,000		5,000.00
Total Supplies	10,704	5,000	5,000	5,000		5,000.00
244-31-202-56611 Equipment - Sheriff Justice Forfeiture	7,941	10,000	4,580	10,000		10,000.00
Total Capital and Equipment	7,941	10,000	4,580	10,000		10,000.00
244-31-202-58899 Community Outreach - Shf.Justice Fc	283	0	36	0		0.00
Total Grants	283	0	36	0		0.00
Total Sheriff Special Proj	75,095	25,000	32,333	25,000		25,000.00
Total Sheriff Justice Forfeiture	75,095	25,000	32,333	25,000		25,000.00
247-31-202-53301 Training & Meetings - POST	7,357	7,000	7,000	7,000		7,000.00
Total Training and Meetings	7,357	7,000	7,000	7,000		7,000.00
Total Sheriff Special Proj	7,357	7,000	7,000	7,000		7,000.00
Total POST	7,357	7,000	7,000	7,000		7,000.00
248-31-202-51102 Salary - Sheriff Revolving Position Budgets	112,507	120,041	122,151	124,104		127,826.83
6557-001 CLERK I 6557-004 CLERK I 6557-009 CLERK I 6557-011 CLERK I 6572-001 PARALEGAL					23,716.37 24,419.08 23,716.37 23,716.37 32,258.65	
248-31-202-51117 Salary - Holiday Pay Sheriff Revolving	570	500	500	500		500.00
248-31-202-51201 FICA - Sheriff Revolving	8,536	9,062	9,140	9,494		9,817.00
248-31-202-51211 LAGERS - Sheriff Revolving	8,619	7,683	7,573	6,329		6,553.67
248-31-202-51221 Group Insurance - Sheriff Revolving	24,693	27,240	26,423	36,491		36,491.42
248-31-202-51301 Worker's Compensation - Sheriff Rev	233	266	190	201		208.14
Total Salary and Benefits	155,158	164,792	165,977	177,120		181,397.06
248-31-202-52226 Mobile Communication Sheriff Revolv	1,640	0	4,647	5,100		5,100.00
Mifi approximate annual cost for current emplo					5,100.00	
Total Contractual	1,640	0	4,647	5,100		5,100.00
248-31-202-53301 Training & Meetings - Sheriff Revolvir	24,544	50,000	16,780	50,000		50,000.00
Total Training and Meetings	24,544	50,000	16,780	50,000		50,000.00

Account Number	2014 Actuals	2015 Budget	2015 Year End Est.	2016 Recommended	Detail	2016 Appropriated
248-31-202-54401 Repair & Maintenance-Sheriff Revolvi	0	0	2,340	0		0.00
Total Maintenance	0	0	2,340	0		0.00
248-31-202-55588 Firing Range Supplies-Sheriff Revolvi	5,774	5,000	5,000	5,000		5,000.00
248-31-202-55599 Other Supplies - Sheriff Revolving <i>Line Item Detail</i>	20,012	5,281	10,608	7,621		7,621.00
As budgeted for in 2015. RSA Renewal.					5,281.00 2,340.00	_
Total Supplies	25,787	10,281	15,608	12,621		12,621.00
248-31-202-56611 Equipment - Sheriff Revolving Line Item Detail	43,180	100,000	25,553	104,470		104,470.00
As budgeted for in 2015. Live Scan Maintenance & Support (Shf).					100,000.00 4,470.00	
Total Capital and Equipment	43,180	100,000	25,553	104,470		104,470.00
248-31-202-57701 Criminal Check CCW - Revolving Fur	68,229	100,000	59,894	100,000		100,000.00
Total Other	68,229	100,000	59,894	100,000		100,000.00
Total Sheriff Special Proj	318,537	425,073	290,798	449,311		453,588.06
Total Sheriff Revolving	318,537	425,073	290,798	449,311		453,588.06
249-11-282-55507 Election Expense - Special Election	683,649	0	203,431	703,416		1,155,045.23
Summary of cost for August & November elect	tions				1,155,045.23	
Total Supplies	683,649	0	203,431	703,416		1,155,045.23
Total Election & Voter Reg	683,649	0	203,431	703,416		1,155,045.23
Total Special Election	683,649	0	203,431	703,416		1,155,045.23
251-11-282-52201 Contract Services - Election Services	1,656	500	7,447	500		500.00
ADT, Election Administrators, Cintas etc					500.00	-
251-11-282-52225 Telephone - Election Services Line Item Detail	3,122	1,500	2,691	1,650		1,650.00
Mediacom, internet service for MCVR					1,650.00	
Total Contractual	4,779	2,000	10,138	2,150		2,150.00
251-11-282-53301 Training & Meetings - Election Service Line Item Detail	2,836	8,000	12,505	7,000		7,000.00
Training & meetings travel expense					7,000.00	
251-11-282-53306 Dues & Subscriptions - Election Servi Line Item Detail	100	900	685	685		685.00
Association Dues					685.00	
Total Training and Meetings	2,936	8,900	13,190	7,685		7,685.00

Account Number	2014 Actuals	2015 Budget	2015 Year End Est.	2016 Recommended	Detail	2016 Appropriated
251-11-282-54401 Repair & Maintenance - Election Serv Line Item Detail	44,354	40,000	59,934	54,000		54,000.00
Annual maintenance agreement + machine re	pairs.				54,000.00	
Total Maintenance	44,354	40,000	59,934	54,000		54,000.00
251-11-282-55501 Office Supplies - Election Services Line Item Detail	80	500	100	500		500.00
Office supplies - elections					500.00	
251-11-282-55507 Election Supplies - Election Services	11,076	15,000	19,999	5,000		5,000.00
Election supplies i.e. election equipment secur	rity items, etc				5,000.00	
Total Supplies	11,156	15,500	20,099	5,500		5,500.00
251-11-282-56611 Office Equipment - Election Services Line Item Detail	650	2,000	0	1,000		1,000.00
Office equipment, election specific					1,000.00	
251-11-282-56612 Computer Equipment - Election Servic	0	10,000	6,995	33,000		33,000.00
Poll Ipads. Total cost of purchase 98,000 pays	able over 3 yea	ars			33,000.00	
Total Capital and Equipment	650	12,000	6,995	34,000		34,000.00
Total Election & Voter Reg	63,875	78,400	110,357	103,335		103,335.00
Total Election Services	63,875	78,400	110,357	103,335		103,335.00



# "Greene County works..."



