Greene County Treasurer

ANNUAL REPORT/SETTLEMENT RSMO 54.290

Huddle - September 10, 2019

Net Income of Treasurer's Office Operations - 2018

Salary & Benefits

Supplies & Training 1,739

Total Expenditures: 200,989

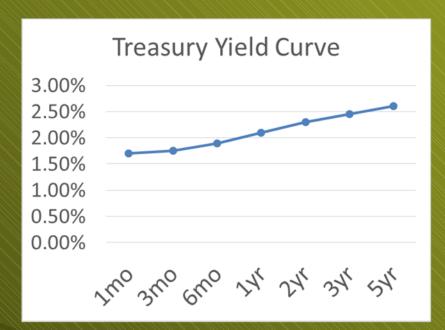
199,250

Interest Revenue Generated – All Funds 1,069,416

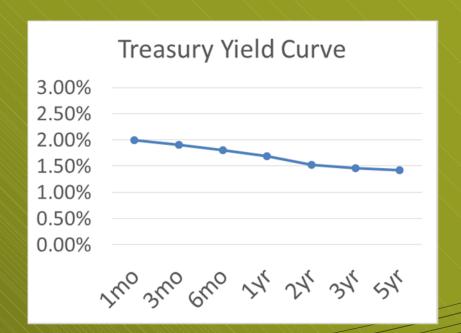
Net Revenue provided to all funds 868,427

Rate Environment

Last Year's Yield Curve

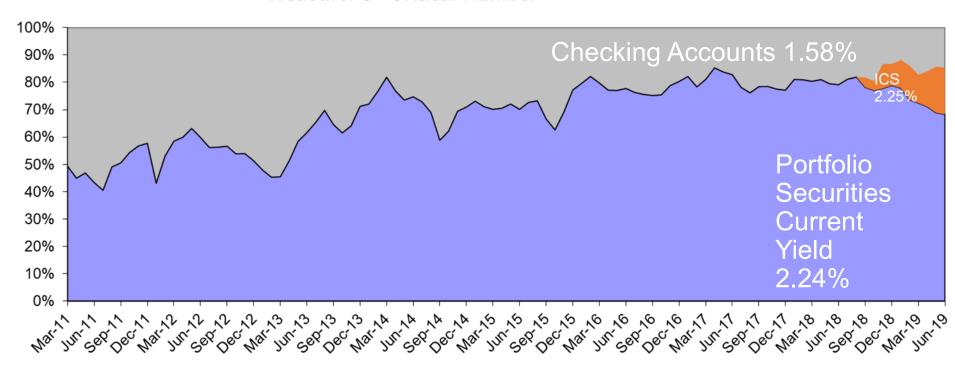


Current Yield Curve



Source: Investment Database

Investments as A Percentage of All Cash Treasurer's "Critical Number"



How ICS Works...



Reciprocal agreement means money stays local.

Only have to deal with one bank. \$ available next day for cash flow.

ICS Analysis

Additional interest earned by month – 2019

Jan 2,756

Feb 2,682

Mar 2,567

Apr 2,921

May 4,028

Jun 3,913

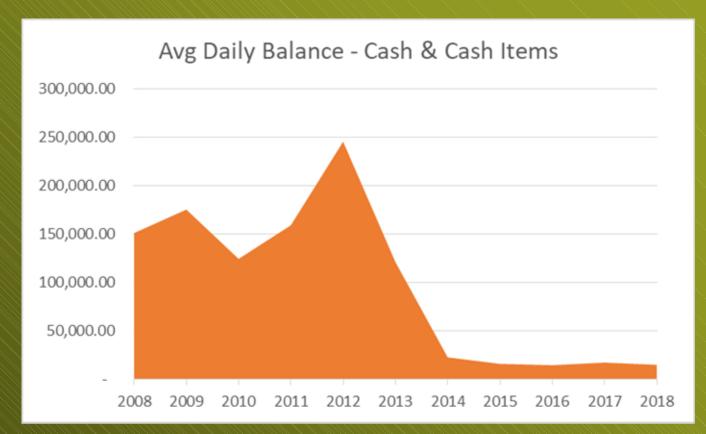
YTD \$18,867

With short term rates so high, we knew we could make money investing for just a couple months.

Why not just a couple weeks (when sales tax comes in at 9m at the beginning of a month).

Also helps since we sit on more cash now with unpredictable cash flow from GR2.

Other Cash Management Strategies



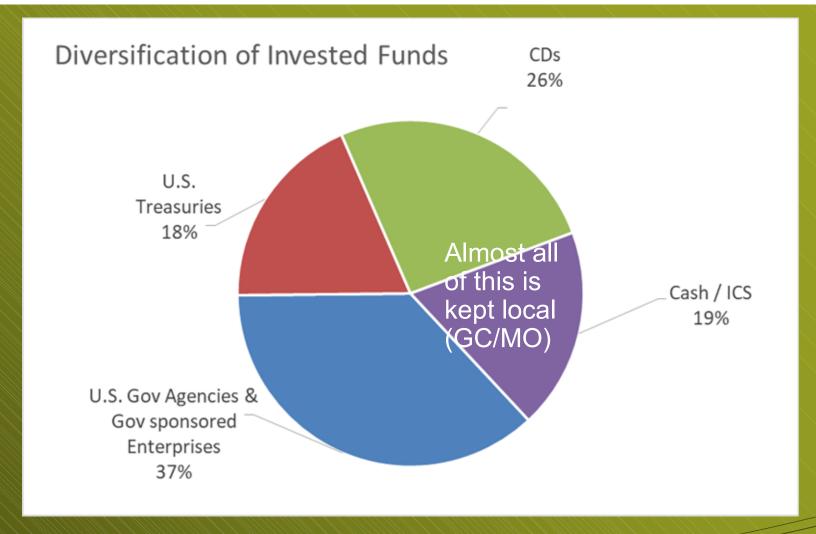
\$150,000 for one year at 2% = \$3,000

Accomplished simply by reducing cash on hand and making deposits same day.

Approximate Duration of Portfolio Investment Strategy

Less than 1 yr	55%
1-2 yrs	15%
2-3 yrs	10%
3-4 yrs	10%
4-5 yrs	10%
Total	100%

Source: Investment Database



Source: Investment Database Gov Agencies = FHLB, FFCB

Community

Donated Witness Fee Program

)15					20	
1/1/							
		// / / / / /,					

• 2016 1,584

• 2017 2,920

• 2018 <u>1,806</u>

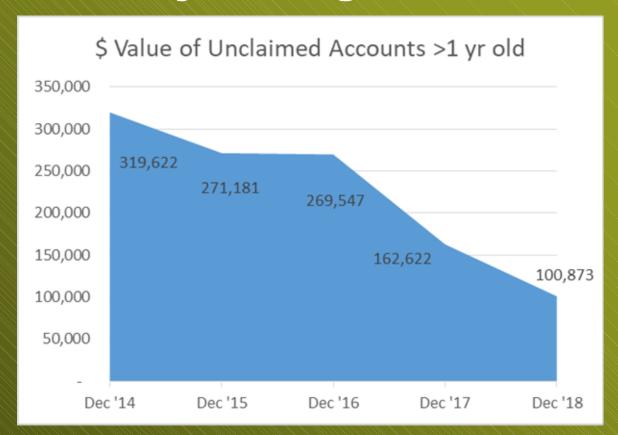
• Total 7,230



Performance Measures

GREENE COUNTY TREASURER WAR ON UNCLAIMED FUNDS														
ITEMS OVER 1 YEAR OLD														
	BALANCI	$\mathbb{E} \left[\frac{1}{1} \right]$	15	<u>2017</u>	Out	2017	<u>In</u>	201	8 Out	2018	<u> </u>		REMAINI	NG
		Average	Oldest								T T			
#of		Age	Item	# of		# of		# of		# of		# of		
Items	\$ Value	(Years)	(Years)	Items	\$ Value	Items	\$ Value	Items	\$ Value	Items	\$ Value	Items	\$ Value	Average
1805	36,894	9.5	28.0	2,393	60,514	693	23,719	828	26,366	261	8,114	261	8,114	31.09
777	133,140			107	102,648	122	71,464	250	13,573	43	1,576	664	44,110	66.43
	10.802	3.1	4.8	6	229			59	3,624	11	1,428	26	3,055	117.49
11	6,353		5.9	5	940) * ()		-	-*	I II I	3.5		1.0	
8	555	2.1	2,7	3	475			3	270	7	764	7	764	109.19
24	30.798	24.0	15.7	(14)	-	-	-	24	30,798	141	(4)		-	
75	55.890	7.0	22.8	7	4,500	*	~			2	1,000	36	44,830	1,245.28
2934	319,622	9.5	28.0	2,534	202,108	815	95,183	1,164	74,631	324	12,882	994	100,873	101.48
				(1,719)	Net Items	(106,925)	Net Amt	(840)	Net Items	(61,749)	Net Amt			
	# of Items 1805 777 89 11 8 24 75	# of S Value 1805 36,894 777 133,140 89 10,802 11 6,353 8 555 24 30,798	# of Average Age Age (Years) 1805 36,894 9.5 777 133.140 9.9 89 10,802 3.1 11 6,353 3.9 8 555 2.1 24 30.798 24.0 75 55,890 7.0	# of Items S Value (Years) (Ye	# of Average Oldest Age Item # of Items \$ Value (Years) (Years) Items 1805 36.894 9.5 28.0 2,393 777 133.140 9.9 13.3 107 89 10.802 3.1 4.8 6 11 6.353 3.9 5.9 5 8 555 2.1 2.7 3 24 30.798 24.0 15.7 - 75 55.890 7.0 22.8 7 2934 319.622 9.5 28.0 2,534	# of Average Oldest # of Items \$ Value 4 of Items \$ Value (Years) (Years) Items \$ Value 1805 36,894 9.5 28.0 2,393 60,514 777 133,140 9.9 13.3 107 102,648 89 10.802 3.1 4.8 6 229 11 6,353 3.9 5.9 5 940 8 555 2.1 2.7 3 475 24 30,798 24.0 15.7 75 55,890 7.0 22.8 7 4,500 2934 319,622 9.5 28.0 2,534 202,108	# of Hems S Value (Years) (Years) Items S Value Hems Hem	# of Hems S Value (Years) (Years) Hems S Value Hems Hems S Value Hems H	# of # of # of # of # of # of # of	# of Hems S Value Vears Vears	# of # of	WAR ON UNCLAIMED FUNDS ITEMS OVER 1 YEAR OLD	#of Hems SValue (Years) (Years) Hems SValue Hems Hems	# of Hems S Value Wears Hems S Value Hems Hems S Value Hems He

Summary of Progress – Unclaimed Funds



This represents just under 1,000 different records.

Average record is right about \$100.

Goal = 60k



Expedition Commenced

06/11/19

Date of Last Trek

09/05/19

Days Traveled

53

Donle

53

% Complete

100%

Greene County Treasurer Annual Settlement with Commission (RSMo 54.290) December 31, 2018

CASH & CASH ITEMS			
Cash & Cash Items - Treasurer's Sa	afe .	10,025.15	
Petty Cash - Bldg Maint		300.00	
Petty Cash - Bldg and Plan		25.00	
Petty Cash - Jail		50.00	
Petty Cash - Juv		100.00	
Petty Cash - Shf		150.00	
Petty Cash - Shf Transport	1,000.00		
Petty Cash - Control Substance Acc	quisition	2,400.00	
Petty Cash - P&Z		25.00	
Petty Cash - Gen Srvcs		100.00	
Petty Cash - R&B		200.00	
Petty Cash - Assessor		25.00	
Petty Cash - Service Center		100.00	
Resource Mgmt Pending Deposits		552.39	
TOTAL			15,052.54
BANK ACCOUNTS			
UMB Sweep (Checking) Account	1.74% (currently 1.85% April, 2019)	5,439,190.37	
Less Outstanding Checks		(2,275,895.66)	
Recorder of Deeds Bank Account	1.74% (currently 1.85% April, 2019)	683,051.03	
TOTAL			3,846,345.74
NVESTMENTS			
SFC Bank Insured Cash Sweep	2.00% (Currently 2.25% April, 2019)	3,016,107.75	
Commerce Broker Portfolio	Treasuries, Agency Bonds, CDs	19,669,228.31	
Central Bank Portfolio	Treasuries, Agency Bonds, CDs	6,195,576.61	
UMB Broker Portfolio	Treasuries, Agency Bonds, CDs	16,263,000.00	
Local Bank CDs		5,642,788.22	
TOTAL			50,786,700.89
DEPOSITS & ADVANCES			
General Petty Cash Receipts Pendir	ng Reimbursement	2,372.50	
Extradition Advances Receivable		60,379.13	
PA Express Mail Deposit		100.00	
TOTAL		_	62,851.63
		100	100

TOTAL ASSETS UNDER TREASURER'S CONTROL 12/31/2018

This illustrates that every penny in every drawer, bank account, and investment comes to the same total as the money in every single fund combined.

54,710,950.80

Greene County Treasurer Annual Settlement with Commission (RSMo 54.290) December 31, 2018

TREASURER LIABILITIES

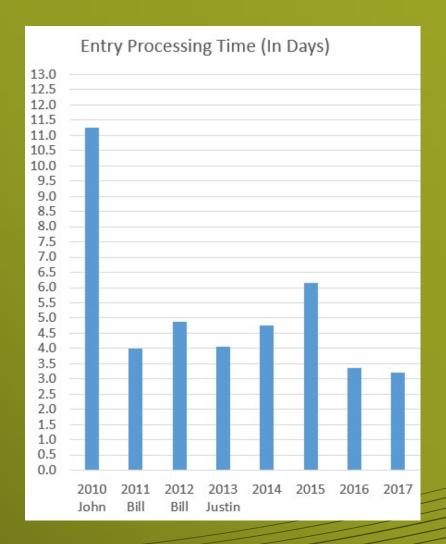
TEMORIER EMBIETTES	
General Revenue Emergency	1,173,188.42
Liability Insurance Cash Reserve	430,000.00
General Revenue Warrants	1,316,579.03
Bonds - Moving & Subdivision	613,566.67
Cities in Greene County	217,423.34
County Employee Retirement Fund	24,496.85
Criminal Fees	16,064.27
Prosecuting Attorney Retirement Fund	(969.00
Pros Contingency Fund	2,500.00
Security Deposit - Big Momma's	300.00
Sheriff Employee Misc Fund	3,523.19
Unclaimed Fees	44,109.99
Victim Memorial Garden	625.44
Youth Opportunity Program	4,000.00
Shf Deputy Supplement Fund	11,520.00
County Clerk Sunshine Training Fund	653.09
Reserve for Bonding Company	7,504.48
General Revenue II Emergency	554,782.50
GR II Cash Operating Reserve	5,355,000.00
Liability Insurance Cash Reserve - GR2	570,000.00
27th Pay Period Reserve	288,000.00
General Revenue II Warrants	833,179.26
Employee Appreciation Fund	6,048.37
School Fund	1,461,317.08
Tax Sale Surplus	401,193.91
Warrants - Bond Fund	2,950,788.89
NID Assessment Escrow Fund	63,445.25

54,710,950.80

Best Year To Date



Performance Measure
Posting turn around time



2018 COP

- •Borrowed 69,000,000 @ 3.03% (All-in TIC 3.42%)
- •66,000,000 Remains
 - (mostly in US Treasuries & some cash)
- Yield on those investments = 2.6%